GAO

Report to the Chairman, Committee on Finance, U.S. Senate

December 2012

# HIGHER EDUCATION

A Small Percentage of Families Save in 529 Plans





Highlights of GAO-13-64, a report to the Chairman, Committee on Finance, U.S. Senate

### Why GAO Did This Study

Paying for college is becoming more challenging, partly because of rising tuition rates. A college savings plan can be an option to help meet these costs. To encourage families to save for college, earnings from 529 plansnamed after section 529 of the Internal Revenue Code—grow tax-deferred and are exempt from federal income tax when they are used for qualified higher education expenses. In fiscal year 2011, the Department of the Treasury estimated these plans represented \$1.6 billion in forgone federal revenue. Managed by states, over one hundred 529 plan options were available to families nationwide as of July 2012. The number of 529 plan accounts and the amount invested in them has grown during the past decade. GAO was asked to describe (1) the percentage and characteristics of families enrolling in 529 plans, (2) plan features and other factors that affect participation in 529 plans, and (3) the extent to which savings in 529 plans affect financial aid awards. GAO analyzed government data, including the SCF. This survey's 529 plan data are combined with Coverdells, so the SCF estimates used in the report include both 529 and Coverdell data. GAO also analyzed National Postsecondary Student Aid Study data: conducted interviews with federal and state officials, industry and academic experts, and state and institutional higher education officials; reviewed 529 plan and Department of Education documents: conducted a literature review; and reviewed relevant federal laws, regulations, and guidance.

### What GAO Recommends

GAO is not making any recommendations in this report.

View GAO-13-64. For more information, contact Michelle Sager, (202) 512-6806, sagerm@gao.gov

#### December 2012

## HIGHER EDUCATION

### A Small Percentage of Families Save in 529 Plans

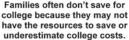
#### What GAO Found

A small percentage of U.S. families saved in 529 plans in 2010, and those who did tended to be wealthier than others. According to the Survey of Consumer Finances (SCF), less than 3 percent of families saved in a 529 plan or Coverdell Education Savings Account (Coverdell)—a similar but less often used college savings vehicle also included in the SCF. While the economic downturn may have reduced income available for education savings, even among those families who considered saving for education a priority, fewer than 1 in 10 had a 529 plan (or Coverdell). Families with these accounts had about 25 times the median financial assets of those without. They also had about 3 times the median income and the percentage who had college degrees was about twice as high as for families without 529 plans (or Coverdells).

States offer consumers a variety of 529 plan features that, along with several other factors, can affect participation. Some of the most important features families consider when choosing a 529 plan are tax benefits, fees, and investment options, according to experts and state officials GAO interviewed. These features can vary across the state plans. For example, in July 2012, total annual asset-based fees ranged from 0 to 2.78 percent depending on the type of plan. 529 plan officials and experts GAO interviewed said participation is also affected by families' ability to save, their awareness of 529 plans as a savings option, and the difficulty in choosing a plan given the amount of variation between plans (see fig. 1). Selected states, however, have taken steps to address these barriers. For example, to address families' ability to save, particularly for low-income families, some states have adopted plans that include less risky investments, have low minimum contributions, and match families' contributions.

### Factors that Affect 529 Plan Participation







For families who do save, many don't know how a 529 plan could help them.



Even families who want to take advantage of a 529 plan can have trouble selecting and using one.

Source: GAO analysis based on reports and interviews with 529 plan officials and experts.

Savings in 529 plans affect financial aid similarly to a family's other assets. For federal aid, a family's assets affect how much it is expected to contribute to the cost of college. If the amount of those assets exceeds a certain threshold, then a percentage is expected to be used for college costs. For example, for students who are dependent on their parents, the percentage of parental assets, including savings in 529 plans, that the family may be expected to contribute ranges from 2.64 to 5.64 percent. Many states and selected institutions also treat 529 plan savings the same as other family assets. However, a few states provide them with special treatment, such as exempting those funds from their financial aid calculation.

# **Contents**

Letter		1		
	Background	5		
	Few Families Have 529 Plans and Those Who Do Tend to Be			
	Wealthier	14		
	States' 529 Plan Features and Other Factors Can Affect	21		
	Participation	$\begin{array}{c} 21 \\ 34 \end{array}$		
	Savings in 529 Plans Affect Financial Aid the Same as Other Assets			
	Concluding Observations Agency Comments			
Appendix I	Objectives, Scope, and Methodology	43		
Appendix II	Free Application for Federal Student Aid, 2012-2013	52		
Appendix III	GAO Contacts and Staff Acknowledgments	62		
Tables				
	Table 1: Estimates of Selected Characteristics of College Students' Families (from NPSAS) and Families with and without 529			
	Plans (from SCF)	20		
	Table 2: Fee Ranges (Percent) for College Savings Plans, Direct- Sold and Advisor-Sold	24		
Figures				
	Figure 1: 529 Plan Timeline and Assets Invested	7		
	Figure 2: 529 Plan Account Growth	8		
	Figure 3: FAFSA Questions on Student and Parent Assets,			
	Including 529 Plans	13		
	Figure 4: Distribution of Income for Families with and without 529	157		
	Plans or Coverdells (from SCF)	17		
	Figure 5: Factors that Affect 529 Plan Participation	26		
	Figure 6: Expected Family Contribution from Parents' Assets for	26		
	Dependent Student Figure 7: FARSA Questions on Student Unterved Income	36		
	Figure 7: FAFSA Questions on Student Untaxed Income	38		

Page i GAO-13-64 529 Plans

### **Abbreviations**

Coverdell Education Savings Accounts

CSPN College Savings Plan Network
Education Department of Education
EFC expected family contribution

EGTRRA Economic Growth and Tax Relief Reconciliation Act

of 2001

FAFSA Free Application for Federal Student Aid FDIC Federal Deposit Insurance Corporation

Federal Reserve Board of Governors of the Federal Reserve System

IRS Internal Revenue Service

MSRB Municipal Securities Rulemaking Board
NBER National Bureau of Economic Research
NPSAS National Postsecondary Student Aid Study
SEC Securities and Exchange Commission

SCF Survey of Consumer Finances

SOI Statistics of Income

Treasury Department of the Treasury

This is a work of the U.S. government and is not subject to copyright protection in the United States. The published product may be reproduced and distributed in its entirety without further permission from GAO. However, because this work may contain copyrighted images or other material, permission from the copyright holder may be necessary if you wish to reproduce this material separately.

Page ii GAO-13-64 529 Plans

# United States Government Accountability Office Washington, DC 20548

December 12, 2012

The Honorable Max Baucus Chairman Committee on Finance United States Senate

Dear Mr. Chairman:

While median family income decreased between 2005 and 2011, college tuition and fees increased at an average annual rate of 6 percent, more than double the rate of inflation. As families look for ways to prepare for these rising costs, their options include saving in advance; paying for expenses at the time they occur out-of-pocket and/or through grants and scholarships; or financing the cost through educational loans that they repay at a later date. Loans have become an increasingly popular option to cover these costs. 1 However, with college loan balances now estimated at \$914 billion, more than total credit card debt,<sup>2</sup> financing a large portion of college costs potentially creates a future financial burden for students and their families. To encourage people to save for college expenses in advance, Congress, in 1996, added section 529 to the Internal Revenue Code, which authorized state qualified tuition programs. otherwise known as 529 plans.3 These plans are available in two forms prepaid tuition plans and college savings plans. In prepaid tuition plans. participants buy tuition credits or certificates on behalf of a designated

Page 1 GAO-13-64 529 Plans

<sup>&</sup>lt;sup>1</sup> The College Board reported that the relative stability of the ratio of grant to loan amounts over time indicates that loans have not replaced grants. However, grant aid often fails to increase rapidly enough to fill the growing gap between the costs of attending college and the ability of students and families to pay those costs. College Board Advocacy and Policy Center, *Trends in Student Aid 2011* (New York, NY: 2011).

<sup>&</sup>lt;sup>2</sup> Federal Reserve Bank of New York, Research and Statistics Group, Microeconomic Studies. *Quarterly Report on Household Debt and Credit*. (New York, NY: August 2012). Debt amount is as of second quarter 2012.

<sup>&</sup>lt;sup>3</sup> Small Business Job Protection Act of 1996, Pub. L. No. 104 -188 § 1806, 110 Stat. 1755, 1895, codified at 26 U.S.C. § 529.

beneficiary, who can use them for qualified higher education expenses.<sup>4</sup> College savings plans allow for contributions to an account for the purpose of paying a designated beneficiary's qualified higher education expenses. As of July 2012, more than one hundred 529 plan options have been developed and are managed by states and the District of Columbia. In 2011, there were more than 11 million accounts with assets of \$167 billion (in 2012 dollars).<sup>5</sup>

While there is no federal tax deduction for payments or contributions to 529 plans, which are made with after-tax dollars, plan earnings accumulate tax-deferred and earnings included in withdrawals used to pay for qualified higher education expenses are not taxed. This tax expenditure cost the federal government an estimated \$1.6 billion in forgone revenue in fiscal year 2011. We reported, in 2012, that higher income households are more likely to have 529 plans and tend to benefit more from these tax preferences because of their higher marginal tax

Page 2 GAO-13-64 529 Plans

<sup>&</sup>lt;sup>4</sup> Qualified higher education expenses include tuition, books, supplies, and equipment. Costs for room and board are considered qualified education expenses if students are enrolled at least half-time. Qualified higher education expenses also included expenses paid or incurred in 2009 and 2010 for computer technology, equipment, or Internet access and related services. Eligible educational institutions include colleges, universities, vocational schools, or other postsecondary institutions eligible to participate in a federal student aid program authorized by Title IV of the Higher Education Act of 1965, as amended. This includes virtually all accredited, public, nonprofit, and for-profit postsecondary institutions in the U.S.

<sup>&</sup>lt;sup>5</sup> Data provided by the Financial Research Corporation. Account numbers and assets are as of year-end 2011.

<sup>&</sup>lt;sup>6</sup> Tax expenditures are reductions in a federal taxpayer's tax liability that result from special credits, deductions, exemptions and exclusions, deferrals of tax liability, and preferential tax rates. The federal revenue forgone may be viewed as spending channeled through the tax code. This estimate by the Department of the Treasury (Treasury) includes both college savings plans and prepaid plans. For fiscal year 2011, the Joint Committee on Taxation reported revenue loss estimates of \$500 million for college savings plans and less than \$50 million for prepaid plans. Revenue loss estimates do not incorporate any behavioral responses and, thus, do not necessarily represent the exact amount of revenue that would be gained if a specific tax expenditure was repealed.

rate.<sup>7</sup> We have recommended in the past that tax expenditures be periodically reviewed to determine their effectiveness in achieving specific policy goals, particularly given the nation's long-term fiscal imbalance.<sup>8</sup>

In response to your request to examine the extent to which 529 plans help families of all income levels save for college and how these plans affect student financial aid, we reviewed (1) the percentage and characteristics of families enrolling in 529 plans, (2) the plan features and other factors that affect participation in 529 plans, and (3) the extent to which savings in 529 plans affect financial aid awards.

To answer these research objectives, we analyzed government and industry data; conducted interviews with federal and state officials, industry representatives and academic experts, as well as state and institutional higher education officials; reviewed 529 plan and Department of Education (Education) documents; conducted a literature review; and reviewed relevant federal laws, regulations, and guidance. We assessed the reliability of the data we used by reviewing documentation, interviewing knowledgeable officials, and conducting electronic testing on relevant data fields. We found the data we reviewed reliable for the purposes of our analyses.

To determine the percentage and characteristics of families enrolling in 529 plans, we reviewed data from the 2010 Survey of Consumer Finances (SCF); the 2007-2008 National Postsecondary Student Aid Study (NPSAS), which was the most recent available and which we adjusted to 2010 dollars; and 2007-2010 Statistics of Income (SOI) federal tax data. Our analysis of data from SCF, NPSAS, and SOI are

Page 3 GAO-13-64 529 Plans

<sup>&</sup>lt;sup>7</sup> GAO, *Higher Education: Improved Tax Information Could Help Families Pay for College*, GAO-12-560 (Washington, D.C.: May 18, 2012). The analysis used in this report also included Coverdell Education Savings Accounts (Coverdells). Similar to 529 plans, Coverdell accounts allow families to save for education expenses. Account earnings accumulate tax-deferred and earnings included in withdrawals used to pay for qualified education expenses are not subject to federal tax. Unlike 529 plans, (1) Coverdell contributors must generally have a modified adjusted gross income of less than \$110,000 per year (\$220,000 in the case of a joint return), (2) Coverdells have annual contribution limits of \$2,000 that must generally stop when a beneficiary reaches 18 years of age, and (3) Coverdells can be used for qualified elementary, secondary, or postsecondary expenses typically for individuals under age 30.

<sup>&</sup>lt;sup>8</sup> GAO, Government Performance and Accountability: Tax Expenditures Represent a Substantial Federal Commitment and Need to Be Reexamined, GAO-05-690 (Washington, D.C.: Sept. 23, 2005).

subject to sampling errors because these data sets are based on samples. Unless otherwise noted, all percentage estimates based on SCF, NPSAS, and SOI have 95 percent confidence intervals that are within 5 percentage points of the estimate itself, and all numerical estimates other than percentages have 95 percent confidence intervals that are within 5 percent of the estimate itself. Using SCF data, we generated estimates of the characteristics of households—including wealth (financial assets), income, education, and race/ethnicity—enrolled in 529 plans or Coverdell Education Savings Accounts (Coverdells)<sup>9</sup> and compared those to characteristics of families not enrolled in these plans. Our estimates are based on analyses from the restricted SCF dataset and were conducted with assistance from officials at the Board of Governors of the Federal Reserve System (Federal Reserve). We also developed a profile of the general college population using NPSAS data. In addition, we analyzed taxpayer data from SOI and used a microsimulation model from the National Bureau of Economic Research to understand the extent to which taxpayers use withdrawals (known as distributions) from 529 plans for qualified educational expenses and how the tax savings from these plans are distributed across income levels.

To understand the features and factors that affect participation, we interviewed officials from five state 529 plans (Louisiana, Michigan, Pennsylvania, Utah, and Virginia), conducted a literature review, and spoke with academic researchers, industry regulators, financial services companies, financial experts, and consumer interest groups. While we selected the five state plans to represent variety in the types of plans offered, benefits, and geographic location, our findings cannot be generalized to all 529 plans. We also analyzed College Savings Plan Network (CSPN) data to provide a national overview of plan features and benefits. To provide information on the percentage of students who receive financial aid and the median award amount, we analyzed NPSAS data. To assess efforts by states to disclose 529 plan information to consumers, we reviewed disclosure documents from selected states as well as CSPN disclosure principles.

Page 4 GAO-13-64 529 Plans

<sup>&</sup>lt;sup>9</sup> The SCF codes responses for 529 plans and Coverdells together. Survey officials said respondents did not always distinguish between the two account types; therefore, we were unable to separate these responses because of data reliability concerns.

<sup>&</sup>lt;sup>10</sup> CSPN is an affiliate to the National Association of State Treasurers and serves as a clearinghouse for information on 529 plans. Plan data are as of July 2012.

We assessed the extent to which savings in 529 plans affect federal financial aid awards by reviewing relevant federal laws, regulations, and guidance, and interviewing Education officials. In addition, we analyzed NPSAS data to determine the extent to which a family's total assets affected the federal expected family contribution to college expenses. To understand how savings in 529 plans affect state and institutional financial aid, we interviewed six state financial aid offices and six institutions of higher education. We selected states that indicated on a National Association of State Student Grant and Aid Programs survey that they used a financial aid formula other than the federal methodology in their primary needs analysis and/or provided special treatment for state 529 plans. We selected an institution in each of the six states that was reported as using the College Board's PROFILE or another institutional form, in addition to the Free Application for Federal Student Aid, to gather information used in making decisions regarding institutional financial aid. 11 To obtain an institutional perspective beyond the six schools, we interviewed officials from national organizations representing community colleges, private nonprofit and public colleges and universities, and forprofit schools. A more detailed explanation of our methodology is available in appendix I.

We conducted this performance audit from November 2011 to December 2012 in accordance with generally accepted government auditing standards. Those standards require that we plan and perform the audit to obtain sufficient, appropriate evidence to provide a reasonable basis for our findings and conclusions based on our audit objectives. We believe that the evidence obtained provides a reasonable basis for our findings and conclusions based on our audit objectives.

## Background

## History of 529 Plans

529 plans are a college savings vehicle that originated in the states. In 1986, Michigan created the Michigan Education Trust to operate what is

Page 5 GAO-13-64 529 Plans

<sup>&</sup>lt;sup>11</sup> The College Board is a not-for-profit organization that provides college students with financial aid support and scholarships. It also conducts research and advocacy on behalf of students, educators, schools, and colleges. The PROFILE is a form developed by the College Board to help institutions gather information used to award nonfederal student aid funds.

generally considered the first state prepaid tuition plan. In 1996, Congress enacted Section 529 of the Internal Revenue Code, setting out requirements that state 529 plans must meet to be exempt from federal tax. The Economic Growth and Tax Relief Reconciliation Act of 2001 included a provision making earnings included in distributions from 529 plan accounts entirely tax-exempt as long as they are used to pay for qualified higher education expenses. <sup>12</sup> For other key legislative actions and the value of assets invested in these plans, see fig. 1.

Page 6 GAO-13-64 529 Plans

<sup>&</sup>lt;sup>12</sup> Pub. L. No. 107-16, § 402, 115 Stat. 38, 60. Previously, earnings had been allowed to grow on a tax-deferred basis, but were taxed upon distribution to pay for qualified education expenses.

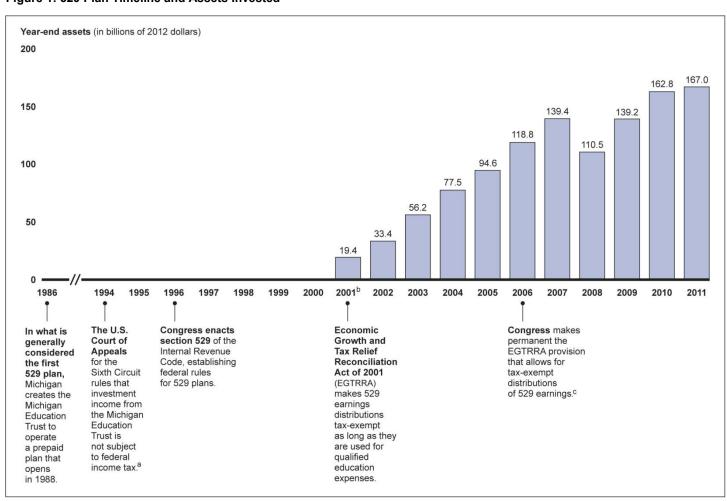


Figure 1: 529 Plan Timeline and Assets Invested

Source: GAO analysis of Financial Research Corporation data and relevant legislation.

Notes:

<sup>a</sup>Michigan v. United States, 40 F.3d 817 (6th Cir. 1994).

<sup>b</sup>We chose to present account data starting in 2001 because the federal tax-exempt status for distributions was granted in 2001 and data were not available for all previous years. <sup>c</sup>Pension Protection Act of 2006, Pub. L. No. 109-280, tit. XIII § 1304, 120 Stat. 789, 1109.

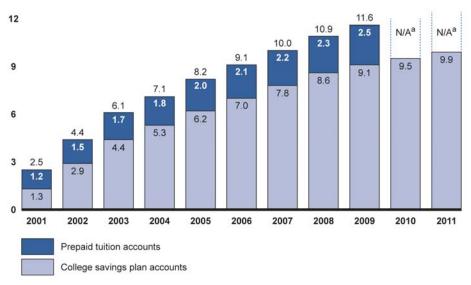
The number of 529 plan accounts has also increased since the plans were granted expanded federal tax advantages in 2001 (see fig. 2).

Page 7 GAO-13-64 529 Plans

Figure 2: 529 Plan Account Growth

Number of 529 plan accounts (in millions)

15



Source: GAO analysis of Financial Research Corporation data.

<sup>a</sup>We did not report prepaid tuition account data for 2010 and 2011 because the method of collecting these data changed in 2009.

# Federal Requirements for 529 Plans

529 plans are a state-sponsored investment or savings vehicle whose purpose is to encourage people to save for college. <sup>13</sup> Contributions to 529 plans are made with after-tax dollars and are not deductible for federal tax purposes. Annual contributions in excess of \$13,000 are generally subject to federal gift taxes. <sup>14</sup> Total contributions may not exceed the amount necessary to provide for the qualified education expenses of the

Page 8 GAO-13-64 529 Plans

<sup>&</sup>lt;sup>13</sup> One additional prepaid plan is not run by a state. The Private College 529 Plan provides a prepaid tuition plan at more than 270 participating private colleges and universities. The Economic Growth and Tax Relief Reconciliation Act of 2001 amended section 529 to provide that one or more eligible educational institutions could establish and maintain a prepaid tuition plan. Prior to that amendment, qualified tuition programs were defined as those established and maintained by a state or state agency or instrumentality.

<sup>&</sup>lt;sup>14</sup> Contributors may elect to treat contributions between \$13,000 and \$65,000 as having been made over a 5 calendar-year period without being subject to federal gift taxes.

beneficiary, which is determined by each state; however, individuals may open 529 plan accounts in multiple states. <sup>15</sup> Earnings on contributions grow tax-deferred. When a distribution is made from a 529 plan, the earnings portion is tax-exempt as long as it is used to pay for qualified education expenses. <sup>16</sup> Taxpayers must report to the Internal Revenue Service (IRS) whether the distribution was for qualified higher education expenses. Distributions not used for qualified higher education expenses can be made to either the account owner or beneficiary, but the portion of the nonqualified distribution consisting of investment earnings is taxable and subject to an additional 10 percent penalty. <sup>17</sup> The federal penalty does not apply in some circumstances, for example if the distribution was considered nonqualified because the beneficiary died or received a scholarship.

While section 529 provides that account owners and beneficiaries may not directly or indirectly control how contributions or earnings are invested, in 2001, IRS issued a notice setting out a rule permitting a change in investment strategy once per year and upon a change in the designated beneficiary of the account. <sup>18</sup> For 2009 only, this was increased to twice per year. <sup>19</sup>

There are few federal restrictions on 529 plan participation. For example, there are no income limits and almost anyone can initially be named as a beneficiary—an individual may open a 529 plan account for a child, grandchild, friend, spouse, or for themselves. Further, the 529 plan account owner may change the beneficiary at any time, though the

Page 9 GAO-13-64 529 Plans

<sup>&</sup>lt;sup>15</sup> According to CSPN data, overall contribution limits ranged from \$235,000 to \$400,000 as of July 2012. However, there is no limit on the number of accounts for which an individual can be named the beneficiary. According to a 2009 Treasury report, *An Analysis of Section 529 College Savings and Prepaid Tuition Plans*, a beneficiary can have accounts in as many as 44 states, with effectively no limit on the overall 529 account balance.

<sup>&</sup>lt;sup>16</sup> An American Opportunity or Lifetime Learning Tax Credit can be claimed in the same year the beneficiary takes a tax-exempt distribution from a 529 plan as long as the same expenses are not used for both benefits.

<sup>&</sup>lt;sup>17</sup> Qualified education expenses must be reduced by any tax-free educational assistance, such as the tax-free part of scholarships and fellowships, veterans' education assistance, Pell grants, and employer-provided education assistance.

<sup>&</sup>lt;sup>18</sup> IRS Notice 2001-55.

<sup>&</sup>lt;sup>19</sup> IRS Notice 2009-1.

subsequent beneficiary must be a member of the family of the original beneficiary in order for this change to be tax-exempt.<sup>20</sup>

# 529 Plan Operation and Features

Because 529 plans are state-sponsored investments, states determine whether and what type of plans to offer (i.e., prepaid tuition or savings) as well as the eligibility criteria (for example, at the time of application prepaid tuition plans may require either the account owner or beneficiary to be a resident of the state administering the plan whereas residents and nonresidents can invest in most states' college savings plans); administrative and investment fees; and associated state tax benefits. Almost all states offer a college savings plan.<sup>21</sup> In these plans, individuals purchase interests or shares in a trust established by the state. In most cases, the trust assets are invested in mutual funds. The shares in college savings plans can be sold directly by the state or through an external program manager hired by the state (direct-sold) as well as through a financial advisor or broker (advisor-sold). College savings plans may offer a number of investment options, which often include stock mutual funds, bond mutual funds, and money market funds. These investment options can vary in terms of risk and return, ranging, for example, from investments that are insured by the Federal Deposit Insurance Corporation (FDIC) to options that are almost completely invested in aggressive-growth funds. Many plans offer age-based portfolios that shift automatically into more conservative investments as the beneficiary approaches college age. Fifteen states also offer prepaid tuition plans to their state residents. 22 To help run their plans, states may employ marketing staff, advisors, financial consultants, or other experts.

Page 10 GAO-13-64 529 Plans

<sup>&</sup>lt;sup>20</sup> A member of the beneficiary's family is defined as including a father, mother, brother, sister, child, grandchild, niece/nephew, son/daughter-in-law, spouse of any individual listed above, and a first cousin, among others.

<sup>&</sup>lt;sup>21</sup> Wyoming no longer operates its own plan and has entered into an agreement with Colorado's college savings plan whereby Wyoming residents participate under the same terms as Colorado residents. Washington only offers a prepaid tuition plan.

<sup>&</sup>lt;sup>22</sup> As of July 2012, of the 15 states with prepaid tuition plans, 3 are no longer accepting new enrollees. Kentucky and South Carolina's prepaid tuition plans are currently closed to new enrollments. Tennessee also closed its prepaid tuition plan to new enrollees and contributions in 2010 due to the cost of tuition increasing faster than investment returns. However, it launched a new college savings plan in September 2012.

Some states offer a variety of tax advantages that can include a state deduction or non-refundable credit for plan contributions and tax-deferred earnings.<sup>23</sup> These benefits may apply only to residents who make contributions to their own state's plan or, in a few states, may include contributions made to other states' plans.<sup>24</sup>

### Plan Disclosures

Although most 529 college savings plans have been modeled after mutual funds, 529 plans are regulated differently than mutual funds under the federal securities laws because they are regulated as municipal securities. <sup>25</sup> As municipal securities, 529 plans are exempt from the registration and reporting requirements of the federal securities laws. <sup>26</sup> However, broker-dealers selling 529 plans (advisor-sold plans) must comply with the rules of the Municipal Securities Rulemaking Board (MSRB). <sup>27</sup> Specifically, MSRB requires broker-dealers who sell 529 plans to follow certain guidelines, such as having reasonable grounds to believe that the recommended product is suitable for the customer; disclosing certain information, such as plan fees and state tax implications; following certain requirements when advertising; and posting disclosure documents on its Electronic Municipal Market Access Website. <sup>28</sup> However, MSRB rules do not apply to state issuers when they market their 529 plans

Page 11 GAO-13-64 529 Plans

<sup>&</sup>lt;sup>23</sup> Tax credits reduce tax filers' income tax liability on a dollar-for-dollar basis. A nonrefundable credit can reduce the amount of taxes owed (tax liability) to zero but not below. A refundable credit can reduce the tax liability to zero and the remaining credit is paid to the taxpayer as a refund. Tax deductions permit tax filers to subtract the applicable contribution amount from income that would otherwise be taxable. Therefore, deductions reduce filers' tax liability less than credits for any given amount claimed.

<sup>&</sup>lt;sup>24</sup> Arizona, Kansas, Maine, Missouri, and Pennsylvania extend the same state tax benefits to residents who invest in either their own state's 529 plan or another state's plan.

<sup>&</sup>lt;sup>25</sup> Municipal securities are issued by states and political subdivisions or agencies of states. Prepaid tuition plans are generally not considered municipal securities.

<sup>&</sup>lt;sup>26</sup> See Section 3(a)(2) of the Securities Act of 1933 and section 3(a)(29) of the Securities Exchange Act of 1934. Disclosures provided in connection with the sale of 529 plans are, however, subject to the antifraud provisions of the federal securities laws.

<sup>&</sup>lt;sup>27</sup> MSRB establishes standards of fair practice, disclosure, and suitability and professional qualifications for broker-dealers.

<sup>&</sup>lt;sup>28</sup> While MSRB has the authority, subject to Securities and Exchange Commission (SEC) approval, to establish such standards, it does not enforce its own rules. MSRB rules are enforced against broker-dealers by the Financial Industry Regulatory Authority, a self-regulatory organization that is subject to SEC oversight, and by SEC.

directly to the investor without the assistance of a broker-dealer (direct-sold plans). In 2004, in response to concerns that 529 plan disclosures were inadequate, CSPN, after working with the Securities and Exchange Commission, the MSRB, and the National Association of Securities Dealers, developed voluntary disclosure principles to be adopted by state issuers on plan performance, fees, and state tax information, among other things. These principles were designed to enhance investors' ability to compare information across plans. Since 2004, the principles have been updated several times with the most recent update in May 2011.

### Student Financial Aid

As authorized under Title IV of the Higher Education Act of 1965, as amended, the Department of Education provides assistance to help millions of students and families meet the costs of higher education through grants, work-study, and loans. A substantial portion of this federal financial aid is awarded based on the amount of a student's financial need, which is generally the difference between a student's cost of attendance and an estimate of his family's ability to pay these costs, known as the expected family contribution (EFC). In addition to the student's income and assets, parents' income and assets are also used to determine the student's EFC unless the student is classified as independent. Independent students have their income and assets included in the EFC and their spouses' income and assets, if applicable. Several criteria are used to determine if a student is independent, such as the student's age, and if he or she is married or separated, enrolled in a master's or doctoral degree program, or serving on active duty in the military, among other things.

To apply for federal financial aid, students and, in the case of dependent students, parents submit information on income, assets, and the number of children enrolled in college through the Free Application for Federal Student Aid (FAFSA). This information is then used to determine the student's eligibility for federal student aid by calculating the EFC through a process known as federal methodology, which is set out in statute.<sup>29</sup> In terms of assets, figure 3 shows the information required<sup>30</sup> by the FAFSA

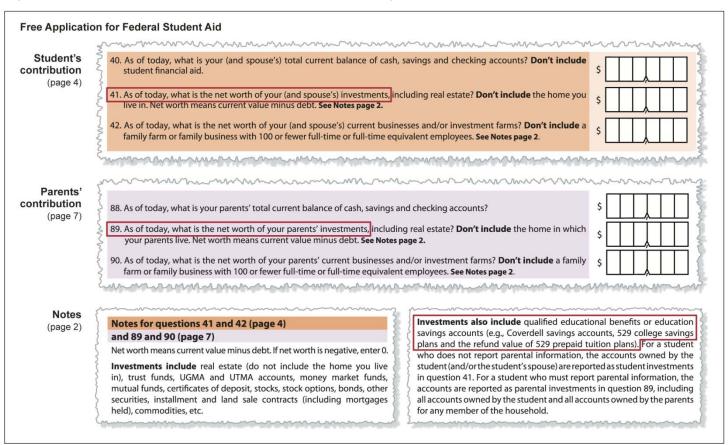
Page 12 GAO-13-64 529 Plans

<sup>&</sup>lt;sup>29</sup> The methodology for determining the federal EFC is found in Part F of Title IV of the Higher Education Act of 1965, as amended, codified at 20 U.S.C. §§ 1087kk – 1087vv.

<sup>&</sup>lt;sup>30</sup> Assets that are not required to be reported on the FAFSA include principal place of residence, a family farm, family-owned small businesses, retirement plans, and whole life insurance.

regarding the net worth of students' and parents' investments, which includes savings in 529 plans along with other investments such as Coverdells, money market funds, stocks, and mutual funds (for a full copy of the FAFSA see app. II).<sup>31</sup>

Figure 3: FAFSA Questions on Student and Parent Assets, Including 529 Plans



Source: GAO excerpt from the Free Application for Federal Student Aid, July 1, 2012 – June 30, 2013.

States and institutions may also offer financial aid. To determine the amount of such aid, some states and institutions choose to gather information in addition to what is required by the FAFSA. One form used by some institutions is the College Board's PROFILE form. The PROFILE

Page 13 GAO-13-64 529 Plans

<sup>&</sup>lt;sup>31</sup> Prepaid plans are worth the refund value of the credits or certificates.

asks for information not included on the FAFSA, such as home equity and medical expenses, as well as more detail about information that is included on the FAFSA. The institutions may then use an individualized institutional methodology to determine the student's EFC for institutional financial aid.<sup>32</sup>

# Few Families Have 529 Plans and Those Who Do Tend to Be Wealthier

## A Small Percentage of Families Have 529 Plans

According to the 2010 Survey of Consumer Finances (SCF), less than 3 percent of U.S. families had 529 plans<sup>33</sup> or Coverdells, a similar but less often used education savings account.<sup>34</sup> Even among families who acknowledged upcoming education expenses, 529 plans were not widely used. Of the approximately 25 percent of families who said they expected major education expenses in 5-10 years, about 7 percent of them had 529 plans or Coverdells. Similarly, of the approximately 18 percent of families who reported saving for education was a priority, only about 9 percent had 529 plans or Coverdells. 529 plans are also less commonly

Page 14 GAO-13-64 529 Plans

<sup>&</sup>lt;sup>32</sup> Institutional methodology is a College Board formula developed by financial aid professionals, in consultation with economists, to measure a family's ability to pay for college. A basic principle of institutional methodology is the idea that a family's capacity to pay is a function of income and assets.

<sup>&</sup>lt;sup>33</sup> The SCF asks about survey respondents and members of their households (sometimes referred to as primary economic units), which we refer to as families. About 88 percent of families with 529 plans or Coverdells had children 25 years of age or younger living with them. Among the approximately 39 percent of all families that had children under 25 living with them, only about 6 percent had 529 plans or Coverdells.

<sup>&</sup>lt;sup>34</sup> The SCF combines responses for 529 plans and Coverdells. Because officials from the Federal Reserve, the federal agency that sponsors the SCF, said respondents did not necessarily distinguish between Coverdells and 529 plans, we did not separate the two account types. However, the officials indicated that a larger share of SCF respondents reported having 529 plans than Coverdells. Further, using SOI data, we estimate that in 2010 approximately 85 percent of tax filers who took a distribution from either a 529 plan or a Coverdell reported distributions from a 529 plan while 14 percent reported distributions from a Coverdell and 1 percent reported distributions from both.

used than other savings vehicles among those saving for college.<sup>35</sup> For example, a 2010 Sallie Mae survey found that most parents saved for college in general savings accounts or certificates of deposit and, of those who did invest, more used general investment vehicles than 529 plans.<sup>36</sup> Based on our analysis of SCF data, the median amount in 529 plan or Coverdell accounts was about \$14,700.<sup>37</sup>

Families with 529 Plans Generally Have More Wealth and Education than Those without 529 Plans

Families with 529 plans or Coverdells typically had much more wealth than families without these accounts, according to our analysis of SCF data. Based on our analysis of the 2010 SCF, we estimate that the median financial asset<sup>38</sup> value for families with 529 plans or Coverdells was about \$413,500, which is about twenty-five times the median financial asset value for families without 529 plans or Coverdells (about \$15,400). <sup>39</sup> For example, families with 529 plans or Coverdells had more retirement assets than other families. Of families with 529 plans or

Page 15 GAO-13-64 529 Plans

<sup>&</sup>lt;sup>35</sup> There are other vehicles with tax benefits that can be used for education savings. Such vehicles include Coverdells, funds under the Uniform Gift to Minors Act and Uniform Transfer to Minors Act, individual retirement accounts, and savings bonds.

<sup>&</sup>lt;sup>36</sup> Information is reported for parents of children younger than 18 who believed their child is likely to attend college and who were saving for this purpose. The survey also found that nearly a quarter of these parents saved for college in retirement savings accounts such as a 401(k) or individual retirement account. Sallie Mae, *How America Saves for College: Sallie Mae's National Study of Parents with Children under 18 Conducted by Gallup* (Reston, VA: 2010).

<sup>&</sup>lt;sup>37</sup> We are 95 percent confident that the median amount in these accounts was between \$9,300 and \$20,100. Because Coverdells had annual contribution limits of \$2,000 in 2010, this estimate may understate the median amount in 529 plans. However, other data sources have similar findings specific to amounts saved in 529 plan accounts. For instance, in 2011 the College Savings Plan Network reported that the average amount in 529 savings plans was \$15,492 in 2010. Unless otherwise noted, all SCF percentage estimates have 95 percent confidence intervals within 5 percentage points of the estimate itself.

<sup>&</sup>lt;sup>38</sup> Financial assets include, among other things, resources in 529 plans, checking and savings accounts, stocks, bonds, and retirement accounts. See appendix I for more detail.

<sup>&</sup>lt;sup>39</sup> We are 95 percent confident that the median financial asset value for families with 529 plans or Coverdells was between \$247,400 and \$579,600. For families without 529 plans or Coverdells, the 95 percent confidence interval is between \$13,700 and \$17,100.

Coverdells, about 94 percent had retirement assets, 40 such as those in 401(k) accounts or traditional pensions. 41 In contrast, approximately 49 percent of families without 529 plans or Coverdells had these retirement assets. Further, the median value of retirement assets was much greater for those with 529 plans or Coverdells. Specifically, the median value in retirement accounts was about \$213,600 for families with 529 plans or Coverdells, while the median value for families without 529 plans or Coverdells was about \$40,300. 42 A larger share of families with 529 plans or Coverdells (27 percent) also believed they will have more than enough retirement income from pensions and Social Security to maintain current living standards than the share of families without 529 plans or Coverdells (16 percent), which may put them in a better position to save for college. 43

Further, the median income of families with 529 plans or Coverdells was about three times the median income of families without these accounts.<sup>44</sup> Specifically, families with 529 plans or Coverdells had median incomes of about \$142,400 per year compared to \$45,100 for other families.<sup>45</sup> Moreover, we estimate that 47 percent of families with 529 plans or Coverdells had incomes over \$150,000, compared to 8 percent for

Page 16 GAO-13-64 529 Plans

 $<sup>^{40}</sup>$  For our purposes, retirement assets include those in defined contribution plans (e.g. retirement savings plans such as a 401(k)), individual retirement accounts, and defined benefit plans from which the participant has the option to borrow or withdraw for both the SCF respondent and his/her spouse.

<sup>&</sup>lt;sup>41</sup> We use the term 'traditional pensions' to refer to defined benefit plans.

<sup>&</sup>lt;sup>42</sup> We are 95 percent confident that the amount of retirement assets for families with 529 plans or Coverdell accounts was between \$149,700 and \$277,500, while the amount for families without these accounts was between \$37,400 and \$43,200.

<sup>&</sup>lt;sup>43</sup> We are 95 percent confident that the percentage of families with 529 plans or Coverdell accounts who believed they will have more than enough retirement income was between 19.9 and 33.9 percent. For families without 529 plans or Coverdells, the 95 percent confidence interval was between 15.1 and 16.9 percent.

<sup>&</sup>lt;sup>44</sup> In 2012, we reported similar findings using data from the 2007 SCF. GAO-12-560.

<sup>&</sup>lt;sup>45</sup> Because Coverdell contributors must generally have had a modified adjusted gross income of less than \$110,000 per year (\$220,000 in the case of a joint return) in 2010, this estimate may understate the median income of families with 529 plans. We are 95 percent confident that the median income for families with 529 plans or Coverdells was between \$125,400 and \$159,400.

families without these accounts (see fig. 4).<sup>46</sup> In 2009, Treasury reported that participation in 529 plans is likely to increase with income, in part, because the tax benefits and overall savings rates increase with income.<sup>47</sup> (For more information see text box on 529 plan savings, below).

Total income 30% \$1 to \$100,000 H 82% \$100,001 to \$150,000 H 9% More than \$150,000 8% 20 40 60 80 100 Percentage of families Families with 529 plans or Coverdells Families without 529 plans or Coverdells

Figure 4: Distribution of Income for Families with and without 529 Plans or Coverdells (from SCF)

Source: GAO analysis of SCF 2010 data.

Notes: Numbers may not add to 100 percent due to rounding. Error bars in the graph display the 95 percent confidence intervals for these estimates. We are 95 percent confident that the percentage of families with 529 plans or Coverdells who have incomes of \$1 to \$100,000 was between 21.9 and 37.1 percent, that those who have incomes of \$100,001 to \$150,000 was between 17.4 and 29.8 percent, and that those who have incomes over \$150,000 was between 38.8 and 54.4 percent. We are 95 percent confident that the percentage of families without 529 plans or Coverdells who have incomes of \$1 to \$100,000 was between 81.5 and 83.3 percent, that those who have incomes of \$100,001 to \$150,000 was between 8.3 and 9.7 percent, and that those who have incomes over \$150,000 was between 7.6 and 8.6 percent.

Page 17 GAO-13-64 529 Plans

<sup>&</sup>lt;sup>46</sup> We are 95 percent confident that that the percentage of families with 529 plans or Coverdells who have incomes over \$150,000 was between 38.8 and 54.4. For families without 529 plans or Coverdells, the 95 percent confidence interval was between 7.6 and 8.6 percent.

<sup>&</sup>lt;sup>47</sup> The Department of the Treasury, *An Analysis of Section 529 College Savings and Prepaid Tuition Plans: A Report Prepared by the Department of Treasury for the White House Task Force on Middle Class Working Families* (Washington, D.C.: September 9, 2009).

#### 529 Plan Federal Tax Savings

Using IRS taxpayer data and a microsimulation model from the National Bureau of Economic Research (NBER), we found that taxpayers with higher incomes both took larger distributions from 529 plans and received a larger tax benefit from those distributions (see table below). As we reported in 2012, 529 plan tax incentives are more beneficial to families with higher tax liabilities, in part, because these families have a higher marginal tax rate (see GAO-12-560).

### Distributions and Estimated Federal Tax Savings of 529 Plans in 2010 by Income

Total income	Median distribution	Median tax savings
\$1 to \$100,000	\$7,491	\$561
\$100,001 to \$150,000	\$13,394	\$1,958
Over \$150,000	\$18,039	\$3,132

Source: GAO analysis of IRS SOI 2010 data using NBER's TAXSIM Model, a microsimulation model.

Notes: We are 95 percent confident that in 2010: the median distribution was between \$6,261 and \$8,280 and the median tax savings was between \$493 and \$664 for taxpayers whose total income was between \$1 and \$100,000; the median distribution was between \$10,327 and \$16,110 and the median tax savings was between \$1,587 and \$2,456 for taxpayers whose total income was between \$100,001 and \$150,000; and the median distribution was between \$16,280 and \$20,107 and the median tax savings was between \$2,858 and \$3,415 for taxpayers whose total income was more than \$150,000.

As higher-income families tend to have higher levels of education, it is logical that the wealthier families who save in 529 plans or Coverdells also have higher educational attainment than other families. Specifically, about 91 percent of SCF respondents with 529 plans or Coverdells indicated that either they or their spouse/partner had at least a college degree, compared to about 44 percent of families without these accounts. Further, because families with 529 plans have higher education levels, children in these families may be more likely to attend college in the first place as research shows that when parents have obtained a college degree, their children are more likely to attend college.<sup>48</sup>

Also, a larger proportion of respondents in families who had 529 plans or Coverdells were non-minorities, according to our analysis of SCF data.<sup>49</sup> Specifically, about 84 percent of respondents whose families had 529

Page 18 GAO-13-64 529 Plans

<sup>&</sup>lt;sup>48</sup> For example, see OECD (2012), *Education at a Glance 2012: OECD Indicators*, OECD Publishing. Accessed on September 11, 2012. http://dx.doi.org/10.1787/eag-2012-en.

<sup>&</sup>lt;sup>49</sup> Research shows that racial or ethnic minorities are more likely to be low-income, which is a risk factor that may be associated with less positive educational outcomes and can affect educational achievement.

plans or Coverdells identified as white (non-Hispanic). <sup>50</sup> In contrast, about 69 percent of respondents in families without these accounts said they were white (non-Hispanic). Moreover, only 5 percent of respondents in families with 529 plans or Coverdells identified as Black/African-American, compared to 14 percent without these accounts. While SCF does not provide insight on why more white families use 529 plans than others, a 2010 Sallie Mae study found that a larger percentage of white parents saved for college in general when compared to African-American and Hispanic parents. Further, the study found that white families save more for college even when controlling for income.

To determine how the characteristics of families with 529 plans relate to families who already have students in college, we reviewed characteristics of college students' families using data from the 2007-2008 NPSAS. This while families with 529 plans are not directly comparable to families of college students, we developed profiles of these two groups to understand the broad trends and found several differences. When compared to families with students already in college, families with 529 plans or Coverdells still tended to have higher income and more education (see table 1). This tendency persisted even when examining the median incomes of dependent and independent students separately. Specifically, median parental income for dependent students was slightly more than half the median income of families with 529 plans or Coverdells, and independent students had slightly more than one-quarter of the median income of those with 529 plans or Coverdells.

Page 19 GAO-13-64 529 Plans

<sup>&</sup>lt;sup>50</sup> The family may be multi-racial or mixed race, which is not captured in these data. For example, the respondent's spouse/partner may have a different race or ethnicity. We are 95 percent confident that the percentage of respondents whose families had 529 plans or Coverdells who identified as white (non-Hispanic) was between 78.2 and 88.8 percent.

<sup>&</sup>lt;sup>51</sup> These were the most recent NPSAS data available.

<sup>&</sup>lt;sup>52</sup> While our estimates using SCF are for all families (including families with children in college, with children not in college, and with no children), our estimates for families using NPSAS are exclusively for families with a current college student. In NPSAS, families include the student and the student's parents (if the student is dependent) or the student's spouse (if the student is independent). Further, the population of NPSAS students' families is not the same as the population of families with a child in college because a family may have more than one student in college in a given year. Consequently students' family characteristics derived from NPSAS are not directly comparable to family characteristics based on the SCF.

<sup>&</sup>lt;sup>53</sup> Data were not available on the financial assets held by families of college students.

Table 1: Estimates of Selected Characteristics of College Students' Families (from NPSAS) and Families with and without 529 Plans (from SCF)

		All Families (from SCF)		
Characteristic	College students' families (from NPSAS)	Families with 529 plans or Coverdells	Families without 529 plans or Coverdells	
Median income <sup>a</sup>	\$47,747	\$142,400	\$45,100	
Percent with at least a college degree <sup>b</sup>	42%	91%	44%	
Percent white (non-Hispanic) <sup>c</sup>	62%	84%	69%	

Source: GAO analysis of NPSAS 2007-2008 and SCF 2010 data.

Notes: All amounts are in 2010 dollars. Unless otherwise noted, percentage estimates have 95 percent confidence intervals within 5 percentage points of the estimate, and median income estimates have 95 percent confidence intervals within 5 percent of the estimate itself. 
<sup>a</sup>For college students' families, this is the students' parents' income (for dependent students) or the

students' income including their spouses' if married (for independent students). For "all families", this is the total household income. We are 95 percent confident that the median income for families with 529 plans or Coverdells was between \$125,400 and \$159,400.

<sup>b</sup>For college students' families, this is the percentage of students who had at least one parent with a college degree. For "all families", this is the percentage of families in which the respondent or his/her spouse or partner had at least a college degree.

<sup>c</sup>For college students' families, this is the percentage of students with this race/ethnicity. For "all families", this is the percentage of families for which the respondent had this race/ethnicity. We are 95 percent confident that the percentage of respondents whose families had 529 plans or Coverdells who identified as white (non-Hispanic) was between 78.2 and 88.8 percent.

Page 20 GAO-13-64 529 Plans

For additional information on 529 plan distributions, see text box below.

#### 529 Plan Distributions

In 2010, more than 1 million taxpayers reported taking approximately \$23.8 billion in distributions from 529 plans, which they generally reported using for qualified education expenses. Our review of IRS data found that about 5 percent of taxpayers who took distributions from a 529 plan reported that a portion of their 529 plan distributions were nonqualified and subject to a penalty. See table below for additional data.

	2007	2008	2009	2010
Number of taxpayers taking distributions from 529 plans (in millions)	0.82	0.97	1.07	1.08
Total amount of distributions from 529 plans (in billions of 2010 dollars)	\$8.5	\$19.1	\$20.5	\$23.8
Percent of taxpayers for which some portion of the 529 plan distribution was reported as nonqualified and subject to a penalty	7.8%	6.7%	6%	5.3%

Source: GAO analysis of IRS SOI 2007-2010 data.

Notes: We are 95 percent confident that the number of taxpayers who reported taking distributions from 529 plans was between 772,000 and 867,000 in 2007, between 916,000 and 1,019,000 in 2008, between 1,012,000 and 1,127,000 in 2009, and between 1,023,000 and 1,135,000 in 2010. We are 95 percent confident that the total amount of 529 plan distributions (in 2010 dollars) was between \$7.8 and \$9.2 billion in 2007, between \$17.7 and \$20.5 billion in 2008, between \$18.9 and \$22.2 billion in 2009, and between \$21.2 and \$26.4 billion in 2010.

# States' 529 Plan Features and Other Factors Can Affect Participation

Tax Benefits, Fees, and Investment Options Vary Across State 529 Plans

Officials in every state and most experts and representatives we interviewed identified tax benefits, fees, and investment options as some of the most important features consumers consider when choosing

Page 21 GAO-13-64 529 Plans

whether or not to participate in a 529 plan and, if so, which plan to choose. These features vary by state and plan.<sup>54</sup> All states offer at least one plan and many offer a combination of college savings (either direct-sold, advisor-sold, or both) and prepaid plans. For example, 14 states offer a direct-sold plan only, 22 states offer both direct-sold and advisor-sold plans, and 6 states offer all three plan types: direct-sold, advisor-sold, and prepaid. The popularity of direct-sold college savings plans has grown over time and in 2011 total assets were essentially evenly split between those and advisor-sold plans.

State Tax Benefits

States offer a range of tax benefits for 529 plans, and these benefits are a primary incentive to investing in a 529 plan, according to many state officials we interviewed. In addition to earnings growing tax-deferred, our analysis of CSPN data shows the majority of states with an income tax offer some form of benefits: 33 offer a tax deduction and 3 offer a nonrefundable tax credit to residents who participate in their state's plan. Five states also extend benefits to residents who participate in any state's plan. Almost all states limit tax benefits to the account owners, but one state extends those benefits to grandparents, aunts, and uncles who contribute to the plan. Officials in some states we interviewed said they provide additional tax benefits, for example, one state offers an exemption from the state inheritance tax. Others allow contribution amounts that exceed the annual deduction limit to be carried over to the following year's return. <sup>56</sup>

Various fees and expenses may be associated with 529 plans, including administrative and investment fees. Administrative fees, which are charged by the state and/or the program manager hired by the state,

Page 22 GAO-13-64 529 Plans

Fees

<sup>&</sup>lt;sup>54</sup> Throughout the report, the term states' plans also includes the plan offered by the District of Columbia.

<sup>&</sup>lt;sup>55</sup> As of July 2012, 5 states allow residents to deduct all 529 plan contributions in a given tax year. Overall, 28 states provide a tax deduction on contributions, with a variety of limits. Among these states, for example, 18 states allow deductions that range from \$500 to \$10,000 for a single filer and \$1,000 to \$20,000 for married couples filing jointly. Additionally, 9 other states also allow deductions—ranging from \$250 to \$13,000—per beneficiary.

<sup>&</sup>lt;sup>56</sup> We previously reported tax filers may have difficulty figuring out how to maximize federal tax benefits given interactions with state tax codes. To maximize their combined federal and state tax benefit, tax filers may also need to take into account the state treatment of federal higher education tax expenditures. See GAO-12-560.

cover administration of the 529 program, including customer service and marketing. Investment fees are charged by the investment company to manage the funds. The aggregate of these administrative and investment fees is often referred to as "annual asset-based fees," which are expressed as a percentage of the fund's average net assets. In addition, advisor-sold plans may also charge a "sales load"—that is, a fee paid to the selling broker when the fund is purchased or redeemed—and direct-sold and advisor-sold plans may also charge participants additional fees for services such as enrolling or changing the account owner.

Fees among 529 plans vary widely; total annual asset-based fees among plans nationwide ranged from 0 percent to 1.97 percent for direct-sold plans and 0 percent to 2.78 percent for advisor-sold plans, as of July 2012. As seen in table 2, there is variation among states in both administrative and investment fees. Such variation occurred even among states with similar administrative structures. For example, among three of the states we reviewed where most administrative functions were conducted in-house, one state charged administrative fees of between 0.44 percent and 0.46 percent of the balance annually, another charged between 0.15 percent and 0.20 percent, and a third charged no administrative fees, instead covering operational costs and salaries through an annual state appropriation.<sup>57</sup> Investment fees also varied: for example, underlying mutual fund fees ranged from 0 percent to 1.82 percent of the balance annually, depending on the type of investment option a participant chooses. For advisor-sold funds, sales loads also varied, ranging from 0 percent to 5.75 percent, 58 in part based on the fund class.<sup>59</sup> In addition, among the five states we reviewed, four did not charge an enrollment or application fee, while one charged \$25, although the fee may be waived through promotions to encourage participation.

Page 23 GAO-13-64 529 Plans

<sup>&</sup>lt;sup>57</sup> A state's administrative fees may vary within a range based on the investment option chosen by the participant.

<sup>&</sup>lt;sup>58</sup> Initial sales charges are paid when the shares are purchased and deferred sales charges are paid when the shares are redeemed.

<sup>&</sup>lt;sup>59</sup> Some mutual funds offer investors different types of shares, known as classes. Each class will invest in the same investment portfolio but will have different shareholder services and/or distribution arrangements with different fees and expenses.

Fee	Description	Range for Direct-Sold Plans (in percent)	Range for Advisor-sold Plans (in percent)
Administrative Fees			
State Fee	Fees charged by the state for operational costs.	0 to 0.75	0 to 0.15
Program Manager Fee	Fee charged by program manager for administering the plan.	0 to 0.8	0 to 1.15
Investment Fees			
Underlying Fund Expense	Expenses or fees charged by an investment firm for managing the funds in the plans.	0 to 1.82	0 to 1.82
Distribution Fee	Fee charged in advisor-sold plans provided to brokers who sold the fund shares.	_	0 to 1.0
Miscellaneous Fees		0 to 0.77	0 to 0.5

Source: GAO analysis of CSPN data as of July 2012.

Note: In addition to the fees listed above, plans may also charge application, cancellation, change in beneficiary, change in investment options, or other fees.

529 plan fees remain higher than fees for similar mutual funds an investor might purchase outside of a 529 plan. According to a 2011 study by Morningstar, 529 plan mutual funds charged, on average, an additional 0.31 percent of the account balance annually in investment fees compared with their respective mutual fund categories in the open market. The administrative fees charged by most 529 funds raise the cost even higher. However, Morningstar does note that fees for 529 plans have declined in recent years and officials at the majority of state plans we interviewed told us they have taken steps to reduce fees – for example, by renegotiating program manager contracts, using competitive bidding for program management, or consolidating functions in-house rather than using a program manager. As we have previously reported, fees are one of many factors participants should consider when investing because even a small fee increase can significantly decrease savings over time. Fig. 10 plans in the sum of the sum of

Page 24 GAO-13-64 529 Plans

<sup>&</sup>lt;sup>60</sup> Morningstar, 2011 529 College Savings Plans Research Paper and Industry Survey (Chicago, IL: October 2011)

<sup>&</sup>lt;sup>61</sup> GAO, *Private Pensions: Changes Needed to Provide 401(k) Plan Participants and the Department of Labor Better Information on Fees*, GAO-07-21 (Washington, D.C.: November 16, 2006) and *401(k) Plans: Increased Educational Outreach and Broader Oversight May Help Reduce Plan Fees*, GAO-12-325 (Washington, D.C.: April 24, 2012).

### **Investment Options**

State plans offer a variety of investment options to 529 college savings plan participants. 62 Plans in the states we reviewed, for example, include up to 17 different investment options, including age-based, static, and customized portfolios, to cater to participants' various levels of risk tolerance and investment sophistication. Age-based options were generally the most popular and, according to state officials we interviewed, may appeal to investors who might have more limited investment experience or a lower risk tolerance. One state plan we reviewed also offers a customized option for participants who seek more control over their investments, which allows them to designate their own allocations in funds such as stocks and bonds. For more risk-averse participants, some states also offer a FDIC-insured investment option or one that in some other way guarantees the investment's principal. 63 To help investors determine which plan best meets their needs, officials we interviewed in two states said their states provide risk assessment information through customer call centers. 64 One state developed a risk tolerance questionnaire to explain investment scenarios, while the other had a representative ask informal questions to help potential investors assess their own risk level.

Families can also choose to invest in prepaid plans, which were offered in three of the five states we reviewed. These plans also vary in fees, payment options, and cost. Two plans, for example, charged an annual administrative fee of just under 0.50 percent and the third charged no annual fee. In terms of payment options and costs, two states we interviewed offered prepaid plans by academic periods or units that can be used to pay for future tuition costs with the option of paying in lump sum or through a monthly payment program. According to state officials, the cost of these prepaid plans is generally determined by forecasting future tuition and fees at different types of schools (4-year, community college, etc.), given a number of actuarial assumptions on tuition inflation and anticipated investment return. One state, for example, offered a contract to cover four years of college costs for a child currently under

Page 25 GAO-13-64 529 Plans

<sup>&</sup>lt;sup>62</sup> In states we reviewed, assets in prepaid plans are invested by the state.

<sup>&</sup>lt;sup>63</sup> According to CSPN data, 45 states offer age-based investment options and 20 states offer a guaranteed investment option.

<sup>&</sup>lt;sup>64</sup> While these assessments are designed to help investors decide which plan best meets their risk tolerance and investment goals, state officials told us they do not provide investment advice.

age five at a lump sum of \$56,600 and another state offered a similar contract for just under \$66,500. A third state we reviewed does not offer units or contracts, but allows participants to contribute any amount to the plan. When the participant withdraws the funds for qualified educational expenses, they will receive the amount they contributed adjusted by a tuition inflation value.

Participation is Affected by Ability to Save and Other Factors, but Some States Have Adopted Strategies to Address Barriers Families encounter a number of barriers as they consider saving for college: they may struggle with making saving a priority, and for those who do plan to save, many do not know 529 plans exist as a savings option. Additionally, once families decide to invest in a 529 plan they may have trouble understanding how it works and the variation across plans may affect their ability to select one that best meets their needs (see fig. 5).

State variation. Awareness that 529s tax benefits, and a limit Ability to save are a savings option on investment changes Families often don't save Families who want to save Even families who want for college because they... sometimes don't know to use a 529 plan face... how 529s can help them Feel they don't have ■ Confusion from a large enough income or Of parents saving for number of plans, each resources to save. college, nearly half are with different costs and unfamiliar with the plans. investment options. ■ Underestimate the true cost of college and often ■ Some families are ■ Unrealized tax benefits for put off saving. unaware they can invest some lower-income families. in any state plan or use ■ Have misconceptions A limit to changing the funds at any college. about how much financial investment options to aid will be available. once per year.

Figure 5: Factors that Affect 529 Plan Participation

Source: GAO analysis based on reports and interviews with 529 plan officials and experts.

Ability to Save

Families may encounter a variety of barriers saving for college, such as insufficient income, underestimating the cost of college, and misconceptions about financial aid availability, but selected states are taking steps to help address these barriers. A 2010 national survey published by Sallie Mae found that while nearly nine out of ten parents

Page 26 GAO-13-64 529 Plans

expected their child would attend some form of higher education, only three out of five parents of college-bound children have saved or invested for their oldest child's education.<sup>65</sup>

First, many families may not save because they lack adequate income or have competing financial priorities. The same Sallie Mae survey reported that 68 percent of those who are not saving cited a lack of money as a major reason. 66 State officials and some experts we interviewed also cited this as a challenge: for example, one state official said that the economic downturn has affected some families who are reluctant to make deposits or participate in a 529 plan because they may need to choose between paying their mortgage and saving for college. In terms of competing priorities, two industry representatives we interviewed stressed that retirement should be a higher priority than saving for college. Officials from one state added when a family's budget shrinks or the economy is uncertain, families reduce college rather than retirement savings. Furthermore, a few industry representatives said families should consider using other tax-deferred savings vehicles where funds could be used for multiple purposes, such as retirement and education. The states we selected to review have adopted strategies to expand participation among lower income families who may have limited resources to allocate towards savings, including offering matching programs, low minimum initial contributions, and less risky investment options.

• Matching Programs: While a limited number of states offer such options, matching programs to expand low-income families' participation and increase contributions by incentivizing saving have increased this group's participation and college access, according to some state officials we interviewed. According to CSPN data, 14 states offer some form of matching program and two of the three states we reviewed specifically use matching programs to target low-income families. To qualify in one state, for example, a family must earn less than 200 percent of the federal poverty level<sup>67</sup> and deposit a minimum of \$100 during the participating calendar year. The state then matches contributions,

Page 27 GAO-13-64 529 Plans

<sup>&</sup>lt;sup>65</sup> Sallie Mae, August 2010.

<sup>&</sup>lt;sup>66</sup> Sallie Mae, August 2010.

 $<sup>^{67}</sup>$  For example, in 2011 a family of 4 earning less than \$44,700 would qualify, according to plan documentation.

dollar for dollar, up to \$400 annually per beneficiary for up to 4 years. In addition to increasing participation, officials from one state plan noted that the matching program can also help minimize student loans and reduce the amount students will have to work while in school. An ongoing experiment conducted by the Center for Social Development also found a positive impact on the number of 529 plan accounts for families who were automatically enrolled in a state-owned 529 account with a matching program in one state. 68 In addition to participating in the automatically opened account, families in the treatment group were offered an additional \$100 to open a private account. These families opened private 529 accounts at a higher rate (17 percent of families with a match compared to 2 percent of those in the control group without the incentives), and deposited more into those accounts. 69 While matching programs may have positive results, two states we reviewed reported challenges with funding and awareness. One state's program had not been authorized since 2008 and officials in another state said their enrollment remained low despite being open to all participants because the state's 529 marketing budget was eliminated.

 Low or No Minimum Initial Contributions: Low or no minimum initial contributions and fee waivers may also help increase participation among low-income families, according to state officials and others we interviewed. Nationally, minimum initial

Page 28 GAO-13-64 529 Plans

<sup>&</sup>lt;sup>68</sup> Center for Social Development, George Warren Brown School of Social Work, Washington University in St. Louis, *The SEED for Oklahoma Kids Experiment: Initial Account Opening and Savings*, (St. Louis, MO: 2010). The study was conducted in partnership with the State of Oklahoma and RTI International. SEED for Oklahoma first automatically enrolled treatment participants who received \$1,000 in an Oklahoma 529 account. (Among the 1,361 treatment participants, one declined opening the state-owned account.) These participants were also provided a time-limited incentive of \$100 to open their own private accounts, savings matches, and information on Oklahoma 529 accounts. In contrast, control participants were offered no SEED for Oklahoma financial incentives or information about Oklahoma 529, although they could open their own 529 plan accounts, just as any non-study participant. Additional data on participants are expected to be collected over the next few years.

<sup>&</sup>lt;sup>69</sup> Rates only include additional private accounts opened by participants, i.e. accounts that were separate from the state-owned accounts that were opened automatically for the treatment group. The average deposit amount was \$61 for treatment participants and \$40 for the control group (not statistically significant). However for the subcategory of private accounts owned by parents or guardians, treatment participants deposited an average of \$47 versus \$13 for the control group (p<.05).

contributions range from \$10 to \$5,000, according to our analysis of CSPN data; however, the majority of states require an initial contribution of \$25 or less. Two states allow participants to open an account with any amount. Officials in one state reported that keeping the initial deposit amounts low can also help facilitate one of their main goals: to help spur the mental commitment and habit to save.

Less Risky Investment Options: Officials from many states we reviewed said they offer investment options that pose less risk to the investor, which can appeal to low- to moderate-income families. One state, for example, partnered with two local banks to provide a FDIC-insured option to target families who might otherwise save in the bank's savings account. According to an official from the plan's banking partner, clients with more assets often use financial planners and are aware of 529 plans, while the FDIC-insured option was designed for those without financial planners and who use the bank's more traditional products.

According to state officials, most of the states we reviewed are not tracking participant's demographic information such as income, however, making the success of these efforts for low-income families difficult to assess.

Second, in addition to insufficient income, some families may not save because they procrastinate or underestimate the true cost of college, according to officials from most of the states we reviewed. Some parents may not budget money to save for college due to a lack of understanding about what college really costs or they become overwhelmed and do nothing, officials at one state 529 plan said. To address these challenges, selected state 529 plans have adopted financial literacy programs and marketing strategies emphasizing the importance of saving even a small

Page 29 GAO-13-64 529 Plans

amount early and often. To target families with younger children, two states provide materials to parents of newborns through the hospital or direct mail and two states work with elementary schools to distribute materials on the states' 529 plans. Some states also establish contribution deadlines linked to certain benefits, such as discounted enrollment, or provide incentives to families who contribute during certain times of the year. To prevent families from feeling overwhelmed about college costs, one state has focused its marketing on saving a small amount each month, \$25, to help reduce the student's future debt, instead of focusing on the total cost of college.

Third, parents may not save for college because they have misconceptions about financial aid availability, according to state officials and some higher education experts. Some noted that families may not understand that most students receive aid in the form of loans that will need to be repaid, rather than receiving grants or scholarships. According to a 2010 national study, 84 percent of non-saving parents expect their child to qualify for enough scholarships or financial aid to cover the costs of college with 49 percent citing it as a major reason for not saving.<sup>71</sup> However, according to our analysis of NPSAS data for all postsecondary students in the 2007-2008 school year, only about half received grants with a median amount of \$3,400 (in 2010 dollars). About 40 percent of students took out loans, with a median amount of about \$6,800 (in 2010 dollars). Financial aid including grants and loans only covered 37 percent of a student's cost of attendance, with the median out-of-pocket expenses totaling about \$7,000 per student (in 2010 dollars). Further, while many families hope to fund college through financial aid, one recent study found that 2011 levels of scholarships were unsustainable as colleges felt the

Page 30 GAO-13-64 529 Plans

The Department of Education has emphasized the importance of financial literacy related to college savings. For example, the GEAR UP program, where grantees design projects that promote participating students' secondary school completion and enrollment in postsecondary education, also includes promotion of financial literacy and economic literacy education or counseling. In 2012, Education announced a plan to introduce in fiscal year 2013 a new demonstration project, which includes an evaluation component, to determine the effectiveness of pairing federally-supported college savings accounts with GEAR UP activities as part of an overall college access and success strategy. Education has also recently sponsored research assessing interventions that provide families with information on 529 college savings plans and incentives for them to invest in such accounts. The study will gather data on the effects of these interventions on college savings behavior and college outcomes.

<sup>&</sup>lt;sup>71</sup> Sallie Mae, August 2010.

impact of a difficult economic climate, constraints on endowments, and tighter budgets. <sup>72</sup> In response, many of the states we reviewed have attempted to address misconceptions about the financial aid process. For example, one state lists common myths about 529 plans on its website, explaining that approximately 60 percent of federal financial aid comes in the form of loans, a debt the family must repay. The site encourages families to save even in small amounts to offset the amount of debt the family will incur.

Awareness of 529 Plans as a Savings Option

For those who are saving for college, awareness that 529 plans exist as a savings option is a challenge to participation, according to officials in most of the states we reviewed. In addition, among parents who are saving for college, one study found that almost half are unfamiliar with 529 plans. An additional 4 percent volunteered that they had never heard of the plan or did not know what it was.<sup>73</sup> Families also learn about 529 plans through financial planners, according to many state officials we interviewed; therefore, awareness may be a particular challenge for low-income families who generally do not have access to such resources. Further, some state officials and industry representatives we interviewed encountered families with misperceptions about how 529 plans work, such as not understanding they can invest in plans outside their home state or use savings at any college or university. For example, officials from two states reported families mistakenly believe prepaid plans can only be used at an in-state institution.<sup>74</sup>

State Variation, Tax Implications, and a Limit on Investment Option Changes While the high number of plans and variation in investment options and cost can offer consumers choice, families who ultimately decide to save with a 529 plan can find it difficult to compare plans, according to many state officials and experts. For example, the wide range of fee types can be difficult to understand and compare across plans because they are not consistent and it is difficult to compare asset-based fees based on percentages with flat fees such as an annual fee in dollar amounts, according to one financial expert. Plan complexity can also make

Page 31 GAO-13-64 529 Plans

<sup>&</sup>lt;sup>72</sup> Sallie Mae, *How America Pays for College 2012* (Newark, DE: 2012).

<sup>&</sup>lt;sup>73</sup> Sallie Mae, August 2010.

<sup>&</sup>lt;sup>74</sup> If a beneficiary of a prepaid tuition plan elects to attend an out-of-state college, the state 529 plan will typically pay the student's chosen institution the tuition and fees it would have paid at an in-state public college, which may be less than the tuition at the chosen institution.

marketing and communication difficult, according to officials we interviewed in two states. Marketing officials from one state told us consumers requested more information on 529 plans, but it was difficult to communicate information about the complex plans in a simple, consumer-friendly way. Officials in another state noted that plan complexity and a lack of clear information can discourage families from researching and enrolling in a plan.

Many state officials and some academic experts and industry representatives reported that simplifying the information available to consumers might keep families from feeling overwhelmed. Because MSRB rules do not apply to state issuers when they market their directsold 529 plans, CSPN developed a set of disclosure principles to help states provide consistent information. The voluntary principles contain recommendations to help consumers understand plans and compare various features, such as fees, tax issues, and risk. While disclosures have been helpful, according to one expert who consults with a number of states, there is room for improvement: disclosures could be more rigorous in ensuring that consumers are informed of less-costly options within a state if they exist and should cover information on prepaid plans, which is currently not standardized. When comparing direct-sold disclosure documents across states we reviewed, we found that the five states generally adhered to the CSPN disclosure principles and contained consistent information a consumer could compare. Three states, however, were missing some information that could be helpful to consumers, such as information on the risk of state tax law changes and a statement that 529 plans should only be used to save for qualified higher education expenses.

The structure of federal and state tax benefits, a primary incentive for some 529 plan investors, can also affect participation as they may not be as helpful to low-income families, according to some academic experts, industry representatives, and state officials we interviewed. Low-income families with low or no tax liability see less benefit from federal tax benefits and may see no benefit from nonrefundable state tax credits provided to 529 plan investors. According to a 2009 Treasury report, families saving in 529 plans may need to carefully consider whether their

Page 32 GAO-13-64 529 Plans

<sup>&</sup>lt;sup>75</sup> Prior GAO work has also found education savings accounts, such as 529 plans, are more advantageous to families with higher incomes and tax liabilities. See GAO-12-560.

child will go to college because the penalty incurred if the funds are not used for qualified education expenses may outweigh the tax benefits for low-income families. <sup>76</sup> In addition, Treasury noted most states do not extend tax benefits to residents investing in out-of-state plans, limiting competition. As a result, families have a strong incentive to choose their home state plan even if other plans offer preferable investment choices. In 2009, Treasury recommended states eliminate this "home-state bias" to provide more investment options to consumers, more intense competition between plans, and potentially lower fees. <sup>77</sup> According to an annual report from one state that extends its tax benefits to residents who invest in other states' plans, doing so, when other states do not, puts the home state plan at a competitive disadvantage. State officials explained that this policy results in other plans marketing their products in the state. Residents, therefore, may be unaware of their home state plan's benefits, according to the report.

Finally, the fact that account holders may change their investment option only one time per year may affect participation in 529 plans, according to state officials and some industry representatives we interviewed. Officials from one financial services company advocated removing any limits on changing investment choices beyond those imposed by the financial services company sponsoring the fund, as is the case with 401(k) plans and individual retirement accounts. Another industry representative observed some 529 plan participants changing their account beneficiary solely because it would allow them to change their investment options. However, the representative cautioned that participants should not change their investment options too frequently; many experts advocate that investors are best served by sticking with a long-term investment plan.

Page 33 GAO-13-64 529 Plans

<sup>&</sup>lt;sup>76</sup> Treasury, 2009.

<sup>&</sup>lt;sup>77</sup> Treasury, 2009. In addition, Treasury also recommended increasing the provision of age-based indexed funds; making contribution limits more effective by making them perbeneficiary limits rather than per-beneficiary per-state limits; improving industry reporting of plans' historical returns, plan participation by income, and how plans are invested at the account level; and improving government monitoring of 529 plan accounts and their disbursements.

### Savings in 529 Plans Affect Financial Aid the Same as Other Assets

Savings in 529 Plans Are Treated Similarly to Other Assets That Are Included When Calculating the Expected Family Contribution

The extent to which savings in 529 plans, or other investments, affect how much a family is expected to contribute to the cost of college—the federal expected family contribution (EFC)—generally depends on the family's amount of assets. Education incorporates the amount of specific types of assets into various calculations to determine the EFC. The However, in two calculations, families who meet certain criteria are either not expected to contribute to the cost of college (automatic zero EFC) or they qualify for a simplified calculation. In both cases, assets, including savings in 529 plans, are not included in the calculation of the EFC. According to the 2007-2008 NPSAS, about a quarter of families who filed FAFSAs met these criteria.

In other calculations, assets, including savings in 529 plans, may affect the EFC to different extents depending on whether students are dependent on their parents or are independent with dependents of their own. For dependent students, between 2.64 percent and 5.64 percent of parental assets may be included in the EFC as described below:

• First, the parents report the net worth (current value minus debt) of their investments (see fig. 6 #1),80 but before the total contribution from assets is calculated, an amount known as the "education savings and asset protection allowance" is subtracted

Page 34 GAO-13-64 529 Plans

<sup>&</sup>lt;sup>78</sup> Assets that are not required to be reported on the FAFSA include principal place of residence, a family farm, family-owned small businesses, retirement plans, and whole life insurance.

<sup>&</sup>lt;sup>79</sup> Students can qualify for an automatic zero EFC or a simplified EFC based on their parents' income (dependent students) or their income (independent students) and any of the following: (1) receipt of federal benefits, such as Social Security Supplemental Security Income or food stamps, (2) no requirement to file an income tax return or may file an IRS 1040A or 1040EZ, or (3) a parent (dependent student) or student/spouse (independent student) is a dislocated worker.

<sup>&</sup>lt;sup>80</sup> Prepaid plans are worth the refund value of the tuition credits or certificates.

(see fig. 6, #2). This allowance is designed to help protect a portion of the parents' assets.<sup>81</sup>

- Second, 12 percent of any parental asset amount that exceeds the education savings and asset protection allowance is used to determine the contribution from assets that will be considered in the final EFC calculation (see fig. 6 #3).
- Third, this contribution from assets is added to the parents' available income to determine their adjusted available income (see fig. 6, #4).
- Fourth, a marginal rate, from 22 percent up to a maximum of 47 percent, is applied to the sum of the parents' available income and contributions from assets (known collectively as the adjusted available income) to determine their EFC (see fig. 6, #5). As a result, the amount of net parental assets, including savings in 529 plans, that can be included in the EFC ranges from 2.64 percent to 5.64 percent.<sup>82</sup>

Page 35 GAO-13-64 529 Plans

<sup>&</sup>lt;sup>81</sup> The education savings and asset protection allowance increases with the age of the older parent. For example, in the 2012-2013 school year, the allowance for two parents, the older of which was 45, was \$41,300 whereas the allowance for two parents, the older of which was 55, was \$53,400. According to Education's Federal Student Aid Handbook, the allowances approximate the present cost of an annuity, which, when combined with Social Security benefits, would provide at age 65 a moderate level of living for a retired couple or single person.

 $<sup>^{82}</sup>$  The 2.64 percent is the result of assessing 22 percent of the 12 percent of assets that are included in the EFC (.22 X .12 = .0264). Similarly, 5.64 percent results from assessing 47 percent of 12 percent (.47 X .12 = .0564).

EFC formula workbook PARENTS' CONTRIBUTION FROM ASSETS (page 9) 16. Cash, savings & checking (FAFSA/SAR #88) 2012-2013 EFC FORMULA A: DE 17. Net worth of investments\* (FAFSA/SAR #89) If negative, enter zero 18. Net worth of business and/or investment farm (FAFSA/SAR #90) If negative, enter zero. 19. Adjusted net worth of business/farm (Calculate using Table A4.) 20. Net worth (sum of lines 16, 17, and 19) 21. Education savings and asset protection allowance (Table A5) 22. Discretionary net worth (line 20 minus line 21) 23. Asset conversion rate .12 1 Net worth of parental 24. CONTRIBUTION FROM ASSETS investments are reported 2 Education savings and asset protection allowance is subtracted. 3 All parental assets, including savings in 529 plans, are initially assessed at a rate of 12 percent. PARENTS' CONTRIBUTION AVAILABLE INCOME (AI) (from line 15) CONTRIBUTION FROM ASSETS (from line 24) 4 This contribution from assets is added to the available income Adjusted Available Income (AAI) to determine the adjusted May be a negative number. available income. Total parents' contribution from AAI 5 A marginal rate, from (Calculate using Table A6.) If negative, enter zero. 22 percent to 47 percent, is applied to the adjusted available Number in college in 2012-2013 income to determine the parents' (Exclude parents) (FAFSA/SAR #73) contribution. Thus, the amount PARENTS' CONTRIBUTION (standard of parents' assets that can be contribution for nine-month enrollment)3 assessed in their expected If negative, enter zero. family contribution ranges from 2.64 percent to 5.64 percent. Source: GAO analysis of Education's The EFC Formula, 2012-2013.

Figure 6: Expected Family Contribution from Parents' Assets for Dependent Student

Even if the dependent student is the 529 plan account owner, the savings are still assessed at the parents' asset rate. The EFC includes 20 percent of the value of a dependent student's assets; however, savings in a 529 plan where the student is the account owner are still considered assets of the dependent student's parent(s).

Page 36 GAO-13-64 529 Plans Independent students can have up to 20 percent of their 529 plans savings and other assets included in their EFC. However, assets of independent students with dependents (other than a spouse) may be assessed at a lower rate. After an asset protection allowance is subtracted from their net assets, any remainder is multiplied by 7 percent. Then, a marginal rate, from 22 percent to 47 percent, is applied to the sum of their available income and contribution from assets—similar to the process used for parental assets of dependents students. Therefore, from 1.54 percent to 3.29 percent of assets may be included in their EFC. In contrast, independent students who do not have dependents (other than a spouse) will have 20 percent of any assets exceeding the asset protection allowance included in their EFC. Education officials said independent students without children to support are generally expected to contribute a higher percentage of their assets because their primary focus should be on paying for their education.

Distributions from 529 plans owned by parents and/or the student will not be considered as income in the EFC calculation in future years if they are used for qualified education expenses. However, if a student receives 529 plan distributions from an account owned by someone other than himself or the custodial parent, those funds count as student income and could affect the EFC in subsequent years. <sup>83</sup> For example, if a student received funds from a 529 plan owned by a grandparent, he would have to report those funds as untaxed student income on the next year's FAFSA, according to Education officials (see fig. 7).

Page 37 GAO-13-64 529 Plans

<sup>&</sup>lt;sup>83</sup> Since the EFC is based on the previous year's income, distributions from a 529 plan not owned by the parent or student would not affect the EFC for the student's last year in college if the student received the funds after his final FAFSA had been filed.

Student's financial 44. Student's 2011 Untaxed Income (Enter the combined amounts for you and your spouse.) information (page 5) a. Payments to tax-deferred pension and savings plans (paid directly or withheld from earnings), including, but not limited to, amounts reported on the W-2 forms in Boxes 12a through 12d, codes D, E, F, G, H and S. IRA deductions and payments to self-employed SEP, SIMPLE, Keogh and other qualified plans from IRS Form 1040—line 28 + line 32 or 1040A—line 17. c. Child support received for any of your children. Don't include foster care or adoption payments. d. Tax exempt interest income from IRS Form 1040-line 8b or 1040A-line 8b e. Untaxed portions of IRA distributions from IRS Form 1040—lines (15a minus 15b) or 1040A—lines (11a minus 11b). Exclude rollovers If negative, enter a zero here. f. Untaxed portions of pensions from IRS Form 1040-lines (16a minus 16b) or 1040A-lines (12a minus 12b). Exclude rollovers. g. Housing, food and other living allowances paid to members of the military, clergy and others (including cash payments and cash value of benefits). Don't include the value of on-base military housing or the value of a basic military allowance for housing. h. Veterans noneducation benefits, such as Disability, Death Pension, or Dependency & Indemnity Compensation (DIC) and/or VA Educational Work-Study allowances. Line 44j is where i. Other untaxed income not reported in items 44a through 44h, such as workers' compensation, disability, etc. Also include the first-time homebuyer tax credit from IRS Form 1040—line 67. Don't include student aid, earned income credit, additional child tax credit, welfare payments, untaxed Social Security benefits, Supplemental Security Income, Workforce Investment Act educational benefits, on-base military housing or a military housing allowance, combat pay, benefits from flexible spending arrangements (e.g., cafeteria plans), foreign income exclusion or credit for federal tax on special fuels. students report as untaxed income any distributions that did not come from either j. Money received, or paid on your behalf (e.g., bills), not reported elsewhere on this form. their own or their parents' 529 plan.

Figure 7: FAFSA Questions on Student Untaxed Income

Source: GAO excerpt from the Free Application for Federal Student Aid, July 1, 2012 - June 30, 2013.

A small percentage of families who applied for federal financial aid in 2007-2008 had enough assets to be included in the determination of their EFC. In our analysis of families who filled out the FAFSA, we found that 13 percent of all students—24 percent of dependent students and 4 percent of independent students—had enough assets to be included in their EFC.<sup>84</sup> In other words, the net worth of their (and possibly their parents' or spouses') assets exceeded the savings and asset protection allowance and was included in the EFC at some percentage. Education officials said that because the asset protection allowance is high, federal student aid decisions do not heavily rely on assets, such as savings in 529 plans. Officials told us that while home equity was removed from the list of assets used to calculate the EFC in 1992, the asset protection allowance remained the same. Since then, they said, assets have been a less relevant factor in calculating the EFC.

Page 38 GAO-13-64 529 Plans

 $<sup>^{84}</sup>$  In 2007-2008, 61 percent of dependent and 52 percent of independent students filled out the FAFSA.

### Many States and Selected Institutions Also Treat 529 Plan Savings As Assets

States

Most state financial aid offices also consider savings in 529 plans as assets. <sup>85</sup> According to the 2009-2010 National Association of State Student Grant and Aid Programs survey, <sup>86</sup> 35 states reported that they used the federal methodology for determining the EFC for state aid. <sup>87</sup> However, some states that reported using federal methodology for their primary student needs analysis also indicated they provide special treatment for state 529 college savings or prepaid plans when determining student eligibility for aid. Specifically, seven states that used federal methodology to award their state aid excluded the state's 529 college savings plan and three excluded the state's prepaid plan from their calculation for state aid.

Of the officials in the six state financial aid offices we interviewed, none said they considered assets to a greater extent than the FAFSA and a few said their state took specific steps to exempt savings in these plans from consideration. Specifically, officials in two states said there is language in their 529 plan authorizing legislation that exempts plan savings when determining a student's eligibility for state financial aid. Officials in another state said their state issued a regulation stating that savings in a 529 plan would not affect state grant eligibility for residents attending nonprofit higher education institutions. An official in a fourth state said the legislature changed its higher education authorization language so that students would still be eligible to receive a state scholarship even if they enrolled in the state's prepaid plan.

Institutional financial aid practices vary with regard to assets, but those with more aid to award may gather additional information about a family's financial status, according to some representatives of national financial

Page 39 GAO-13-64 529 Plans

Institutions

<sup>&</sup>lt;sup>85</sup> According to the 2007-2008 NPSAS, 15 percent of all students received state financial aid.

<sup>&</sup>lt;sup>86</sup> This survey is a central repository for information on state support of students and families paying for postsecondary education.

<sup>&</sup>lt;sup>87</sup> The District of Columbia and Puerto Rico also reported that they use federal methodology.

aid organizations and institutional officials we interviewed. 88 Some schools require students to provide information in addition to the FAFSA, such as filling out the College Board's PROFILE form or submitting tax returns. One official said the PROFILE provides more detailed information on a family's assets, such as home equity and retirement account balances, which helps the university prioritize the students with the most need.

Institutional officials we interviewed said their schools considered savings in 529 plans as assets, even if they used different methodologies to calculate their financial aid or included the assets at different percentages. Officials at two institutions said they did not consider savings in 529 plans beyond how they are already reported by the family on the FAFSA. An official at a third institution said the school does not collect any additional information on savings in 529 plans beyond what is requested on the FAFSA even though the school requires families to fill out the PROFILE form and uses an institutional methodology to award its financial aid. The remaining institutional officials said they collect additional family financial information when calculating student aid, but consider savings in 529 plans similarly to the family's other assets. Specifically, one institutional official said her school uses the PROFILE form to gather more detailed information about a family's financial situation. Even so, 529 plan savings do not affect a student's need any differently than other assets, she said, which are assessed by the institution at about five percent of their value. Additionally, she said 529 plan assets are considered parental assets even if they are reported as student assets because the school assesses parental assets at a lower percentage. An official at another institution said her school assesses assets at around 20 percent of their value when calculating the EFC for institutional aid.

Officials' opinions varied on whether savings in 529 plans should affect financial aid, but many said families' concerns that these savings will have an adverse effect are common. One state financial aid official said it would be helpful if 529 plan savings were excluded entirely from the calculation because including them can be a deterrent to saving. She said her office often encounters families who feel penalized for saving

Page 40 GAO-13-64 529 Plans

 $<sup>^{88}</sup>$  According to the 2007-2008 NPSAS, 22 percent of all students received institutional financial aid.

because they believe the students without savings receive financial aid. Likewise, a 529 plan official said regardless of whether the student's financial aid will be reduced by savings in a 529 plan, there is the perception that it will. In contrast, one institutional financial aid official said savings in 529 plans should not be treated any differently than other assets because the need analysis is meant to determine the family's fair share of college expenses and excluding 529 plans would be counter to this aim. One researcher we interviewed found that the issue may be most important for those families who are on the margin of receiving federal financial aid. Regardless of the perceived effect 529 plan savings may have on financial aid, some of the officials we interviewed said they encourage families to save for college because much of the aid they may be offered could be in the form of loans, so saving will generally be in the student's long-term financial interest.

# Concluding Observations

As currently designed, 529 college savings plans benefit a small percentage of U.S. families. In general these families tend to be wealthier than others. It is not clear whether the \$1.6 billion in federal tax expenditures that these plans represent strategically targets limited federal resources. Although 529 plans do help some families save for college, families with less income and who are uncertain about whether their children will attend college may have less incentive to invest resources in 529 plans than in other forms of savings. In addition, the tax benefits attractive to a higher-income family do not offer as much benefit to a family with lower tax liability.

Questions about who benefits from this tax expenditure occur in an environment of long-term fiscal challenges and difficult choices about how the federal government allocates limited resources. Reviewing 529 plans in conjunction with the other billions of dollars in federal educational assistance provided through tax expenditures, credits, and deductions could help Congress determine whether this program is meeting its goals. Similar to GAO's prior work on higher-education related tax expenditures, our analysis of 529 college savings plans was not able to address all questions that could inform future policy choices regarding 529 plans. For example, what is the purpose of the federal tax benefits provided through 529 plans? Are the goals and objectives clearly defined and measurable? Who is the target population for 529 plans and does the current structure provide appropriate incentives for that population? How do the 529 plan federal tax benefits interact with other programs, such as federal financial aid and other higher education tax benefits and savings vehicles?

Page 41 GAO-13-64 529 Plans

Consideration of these questions could facilitate continued congressional oversight of this tax expenditure.

### **Agency Comments**

We provided a draft of this report to Education, Treasury, and IRS for comment. The agencies provided technical comments that were incorporated, as appropriate.

We are sending copies of this report to the Secretary of Education, Secretary of the Treasury, Commissioner of Internal Revenue, relevant congressional committees, and other interested parties. In addition, the report will be available at no charge on the GAO Web site at <a href="http://www.gao.gov">http://www.gao.gov</a>. If you or your staff have any questions about this report, please contact me at sagerm@gao.gov or 202-512-6806. Contact points for our Offices of Congressional Relations and Public Affairs may be found on the last page of this report. GAO staff who made key contributions to this report are listed in appendix III.

Sincerely yours,

Michelle Sager, Acting Director

Education, Workforce, and Income Security Issues

Michelle G. Lager

Page 42 GAO-13-64 529 Plans

# Appendix I: Objectives, Scope, and Methodology

Our review examined: (1) the percentage and characteristics of families enrolling in 529 plans, (2) the plan features and other factors that affect participation in 529 plans, and (3) the extent to which savings in 529 plans affect financial aid awards. To answer these research objectives, we analyzed government data; interviewed state 529 plan officials from select states as well as industry representatives and academic experts; reviewed plan documents and analyzed industry data; conducted a literature review; interviewed federal, state, and institutional financial aid officials; and reviewed Department of Education (Education) and Internal Revenue Service (IRS) documents as well as relevant federal laws, regulations and guidance.

We assessed the reliability of the data we used by reviewing documentation, interviewing knowledgeable officials, and conducting electronic testing on relevant data fields. We found the data we reviewed reliable for the purposes of our analyses. We conducted this performance audit from November 2011 to December 2012 in accordance with generally accepted government auditing standards. Those standards require that we plan and perform the audit to obtain sufficient, appropriate evidence to provide a reasonable basis for our findings and conclusions based on our audit objectives. We believe that the evidence obtained provides a reasonable basis for our findings and conclusions based on our audit objectives.

# Analysis of Government Data

To determine the percentage and characteristics of families enrolling in 529 plans, we reviewed data from the 2010 Survey of Consumer Finances (SCF); the 2007-2008 National Postsecondary Student Aid Study (NPSAS); and 2007-2010 Statistics of Income (SOI) federal tax data. The 2010 SCF, 2007-2008 NPSAS, and 2010 SOI were the most recent data available at the time of our engagement, so to ensure consistency in reporting we adjusted all dollar amounts from previous years' data to 2010 dollars.

Each of these three data sources (SCF, NPSAS, and SOI) are based on probability samples and estimates are formed using the appropriate estimation weights provided with each survey's data. Because each of these samples follows a probability procedure based on random selections, they represent only one of a large number of samples that could have been drawn. Since each sample could have provided different estimates, we express our confidence in the precision of our particular sample's results as a 95 percent confidence interval (e.g., plus or minus 2.5 percentage points). This is the interval that would contain the actual

Page 43 GAO-13-64 529 Plans

population value for 95 percent of the samples we could have drawn. Unless otherwise noted, all percentage estimates based on the SCF, NPSAS, and SOI have 95 percent confidence intervals that are within 5 percentage points of the estimate itself, and all numerical estimates other than percentages have 95 percent confidence intervals that are within 5 percent of the estimate itself.

For our analysis of the percentage and characteristics of families who held 529 plans, we relied primarily on restricted data from the 2010 SCF. SCF is a triennial survey sponsored by the Board of Governors of the Federal Reserve System (Federal Reserve) to provide detailed information on the finances of U.S. households. The SCF sample of 6,492 households represented approximately 118 million households in 2010. It collects detailed financial characteristics on an economically dominant single individual or couple (married or living as partners) in a household. which we refer to as a family for the purposes of this report. For our analysis, we aggregated financial information so that, unless otherwise noted, all SCF estimates are for the family rather than the individual survey respondent. We did not restrict our analysis to families with children, in part, because 529 plans can be used for nearly anyone. including one's child, grandchild, niece, nephew, and oneself.<sup>2</sup> However, about 88 percent of families with 529 plans or Coverdell Education Savings Accounts (Coverdells), 3 a similar education savings vehicle, had

Page 44 GAO-13-64 529 Plans

<sup>&</sup>lt;sup>1</sup> The unit of analysis for the SCF includes this economically dominant individual (or couple) along with economically interdependent individuals (such as minor children) also living in the household.

<sup>&</sup>lt;sup>2</sup> Additionally, because of the limited number of families in the SCF sample that had 529 plans or Coverdell Education Savings Accounts, we were unable to produce reliable estimates for subgroups of families with these accounts, such as characteristics by age group or by whether families had children living with them. We were, however, able to generate reliable estimates for all families with 529 plans or Coverdell Education Savings Accounts.

<sup>&</sup>lt;sup>3</sup> Similar to 529 plans, Coverdell accounts allow families to save for education expenses. Account earnings accumulate tax-deferred and earnings included in withdrawals used to pay for qualified education expenses are not subject to federal tax. Unlike 529 plans, (1) Coverdell contributors must generally have a modified adjusted gross income of less than \$110,000 per year (\$220,000 in the case of a joint return), (2) Coverdells have annual contribution limits of \$2,000 that must generally stop when a beneficiary reaches 18 years of age, and (3) Coverdells can be used for qualified elementary, secondary, or postsecondary expenses typically for individuals under age 30. These Coverdell features will be affected if the changes in the Economic Growth and Tax Relief Reconciliation Act of 2001 are not extended.

children 25 years of age or younger living with them. Our estimates for 529 plans included Coverdells because Federal Reserve officials said respondents did not always distinguish between the two account types; therefore, we did not separate these responses because of data reliability concerns. However, the officials indicated that a larger share of the SCF respondents reported having 529 plans than Coverdells. Further, using SOI data, we estimate that in 2010 approximately 85 percent of tax filers who took a distribution from either a 529 plan or a Coverdell reported distributions from a 529 plan while 14 percent reported distributions from a Coverdell and 1 percent reported distributions from both. We wrote an analysis program that the Federal Reserve ran using their restricted SCF dataset to separate information on Medical Savings Accounts and Health Savings Accounts, which had been included in the 2010 public dataset with 529 plans and Coverdells. Federal Reserve officials modified some resulting information to protect the privacy of survey respondents, for example by rounding dollar amounts.

Using SCF, we generated estimates on the percentage and characteristics of families enrolled in 529 plans or Coverdells and of families not enrolled in these plans. We examined family characteristics such as wealth (financial assets), income, education, and race or ethnicity. To calculate financial assets, we used the methodology the Federal Reserve uses to produce variables for its published Bulletin articles. This methodology included assets held in checking, savings, and brokerage accounts, certificates of deposit, mutual funds, stocks, bonds, life insurance, retirement accounts, and other vehicles such as 529 plans. Assets held in retirement accounts included those in defined contribution plans (e.g. a 401(k), individual retirement account, or thrift savings plan) as well as in traditional pensions or defined benefit plans. To calculate income, we used the family's self-reported total income. To report the family's highest educational attainment, we reviewed the education of each respondent and his or her partner or spouse and included whichever was higher. We reported information on the respondent's race or ethnicity, which does not necessarily indicate the race or ethnicity of other family members.4

We used 2007-2008 NPSAS data to develop a similar demographic profile for college students and generate other estimates on college costs

Page 45 GAO-13-64 529 Plans

<sup>&</sup>lt;sup>4</sup> Further, the respondent is not necessarily the head of the household.

and financial aid amounts. NPSAS is a comprehensive study by Education that examines how students and their families pay for higher education. It includes nationally representative samples of 113,535 undergraduates, 12,585 graduate students, and 1,581 first-professional students<sup>5</sup> enrolled any time between July 1, 2007 and June 30, 2008. The NPSAS data are based on administrative records and student interviews, and NPSAS includes survey results from both students who received financial aid and those who did not. While we used NPSAS to develop a demographic profile for college students similar to the one we developed for the general population using SCF, families with 529 plans are not directly comparable to families of college students. For example, while our estimates using SCF are for all families (including families with children in college, with children not in college, and with no children), our estimates for families using NPSAS are exclusively for families with a current college student. In NPSAS, families include the student and the student's parents (if the student is dependent) or the student's spouse and dependents (if the student is independent). Further, the population of NPSAS students' families is not the same as the population of families with a child in college because a family may have more than one student in college in a given year. Consequently students' family characteristics derived from NPSAS are not directly comparable to family characteristics based on the SCF, though for the purposes of our report we use similar terminology to describe them. Similar to our analysis of SCF, we generated estimates of the characteristics of college students' families including income, 6 education, and race or ethnicity. To report income, we calculated the total income of (1) the student's parents (if the student was dependent) and (2) the student and the student's spouse (if the student was independent). To report the family's highest educational attainment, we reviewed the education of each student's mother and father and included whichever was higher. We also reported information on the student's race or ethnicity, which does not necessarily indicate the race or ethnicity of other family members. We also developed separate estimates for students who are considered either dependent on their parents or independent for financial aid purposes.

Page 46 GAO-13-64 529 Plans

<sup>&</sup>lt;sup>5</sup> First-professional students are students pursuing degrees in fields such as pharmacy, dentistry, medicine, or law.

<sup>&</sup>lt;sup>6</sup> Information was not available on the assets for families of college students.

We also used NPSAS to generate other estimates related to the cost of college and amount of financial aid awards. First, we estimated the median annual cost of attendance at 4-year public and private non-profit institutions. This included tuition and fees, room and board, transportation, and personal expenses, though the estimate is valid only for students who attended one institution. Second, we estimated the percentage of students who received grants and loans, as well as the median amount of these grants and loans and the percent and amount of college expenses remaining. Third, we generated estimates for the proportion of students who filled out the Free Application for Federal Student Aid (FAFSA) and, for those who did fill out the FAFSA, the proportion who met certain criteria to have assets excluded from the federal expected family contribution (EFC) and the proportion whose assets affected the EFC. Finally, we calculated the percentage of students who received state and institutional financial aid.

We also analyzed 2007-2010 taxpayer data from SOI to determine the extent to which taxpayers used distributions from 529 plans for qualified education expenses and how the tax savings from these plans were distributed across income levels. The SOI individual tax return file is a stratified probability sample of income returns filed with the IRS. The SOI sample of 308,583 returns represented approximately 143 million tax returns filed for 2010. We combined data from the SOI individual tax file with information from the Form 1099-Q. A 529 plan must file a Form 1099-Q with the IRS and the account owner or beneficiary each time a taxpayer receives a distribution from a 529 plan account. This form includes information on the amount of the distribution and the earnings (or loss) on the distribution. When taxpayers receive a Form 1099-Q, they must determine if the distribution was used for qualified education expenses. If the distribution, or any portion of it, was nonqualified, the earnings portion is subject to taxes and, in some cases, a penalty. The taxpayer determines the amount of taxes and penalty owed on the nonqualified distribution by completing Form 5329, which is contained in the individual tax return file. By combining information from the 1099-Q with information in the individual tax return file, we identified the percentage of taxpayers who reported nonqualified distributions that were

Page 47 GAO-13-64 529 Plans

Distributions from a 529 plan include those used for qualified education expenses as well as those used for nonqualified expenses or refunds to the account owner or beneficiary.

subject to a penalty. We also used SOI data to estimate the tax savings by using the National Bureau of Economic Research's (NBER) TAXSIM Model, a microsimulation model of U.S. federal and state income tax systems. TAXSIM calculates estimated liabilities under U.S. federal and state income tax laws from actual tax returns that have been prepared for public use by the Statistics of Income Division of the IRS. Our analysis of the tax savings from 529 plans excludes returns with a filing status of married filing separately.

### Interviews with State 529 Plan Representatives, Academic Experts, and Industry Representatives

To provide information on the factors that affect participation we interviewed officials from the following five state 529 plans and their industry partners: Louisiana, Michigan, Pennsylvania, Utah, and Virginia. We used College Savings Plan Network (CSPN) data to select states that represented a variety of plan types (direct-sold, advisor-sold, and prepaid), offered a number of features (i.e., various state tax benefits, state matching program), and were geographically diverse. We also used suggestions provided by academic experts and industry representatives to inform our selection as well as to provide information on 529 plan participation. We interviewed academic researchers (including the Center for Social Development), industry regulators (the Financial Industry Regulatory Authority and the Municipal Securities Rulemaking Board), financial services companies (American Funds and UPromise), financial experts (such as Financial Research Corporation and Morningstar), College Savings Plan Network, Savingforcollege.com, and consumer interest groups (Investment Company Institute and the American Association of Individual Investors).

### Analysis of Plan and Industry Data and Documentation

We analyzed CSPN data on state 529 plans to provide a national overview of plan features, such as fees and state tax benefits. Biennially, states submit plan data to CSPN through an online system to be posted

Page 48 GAO-13-64 529 Plans

<sup>&</sup>lt;sup>8</sup> While earnings on all distributions are subject to a tax if the distribution was not used for qualified education expenses, the penalty is waived under certain circumstances, such as when a beneficiary dies or receives a scholarship.

<sup>&</sup>lt;sup>9</sup> NBER provided GAO with a copy of TAXSIM that we executed within our secure tax computing environment.

<sup>&</sup>lt;sup>10</sup> See Daniel Feenberg and Elisabeth Coutts, "An Introduction to the TAXSIM Model," *Journal of Policy Analysis and Management*, vol. 12, no. 1, (1993): 189-194.

on the CSPN website. CSPN provided us with data on each state as of July 2012. We analyzed the data for every state for both direct-sold and advisor-sold plans on the following features: whether the state offers a matching grant program, whether the state offers tax deductions for contributions and the amount, whether the state offers tax credits for contributions and the amount, types of investment options offered, total contribution limits, and required initial contribution amounts. We also analyzed the following fee categories: program manager fee, state fee, annual account maintenance fee, miscellaneous fee, annual distribution fee, estimated underlying fund expenses, total annual asset-based fees, maximum deferred sales charge, and minimum initial sales charge.

Further, we compared CSPN disclosure principles with direct-sold plan disclosure documentation for the five states we interviewed. We reviewed the extent to which the selected states incorporated elements of the CSPN disclosure principles and whether plan documentation was easily comparable across states. Specifically, we compared whether the state documents contained eleven elements outlined in the principles, including: a summary of key features, an assessment of the individual summary features, a statement of any guarantee by the state issuer or the state, information on state tax treatment and other benefits, information that the state offers more than one plan, fee descriptions, and investment risks, among others. These elements were chosen based on discussions with states and experts who identified plan fees, tax benefits, and investment options as some of the most important features consumers consider when choosing whether or not to participate in a 529 plan. In addition to recording whether states have disclosed the information listed above, we assessed whether any information was missing, where the information was located in the document, and any other observations about the ability to find and understand plan information.

#### Literature Review

We reviewed studies conducted by academics, researchers, industry representatives, and federal agencies on why families choose to participate in 529 plans and what features might serve as barriers or incentives. We identified literature published since 2006, when Congress passed the Pension Protection Act of 2006, Pub. L. No. 109-250, which made permanent the tax-exemption on 529 plan distributions used for qualified education expenses. Our review included scholarly/peer reviewed material, government reports, hearings and transcripts, trade/industry articles, association/nonprofit/think tank publications, and working papers. We searched information sources such as EconLit.

Page 49 GAO-13-64 529 Plans

ProQuest, ERIC, PolicyFile, WorldCat, ECO, PapersFirst, ArticleFirst, and Academic OneFile. These online sources are nationally recognized databases that index and abstract research literature. We selected search terms to capture literature that specifically addressed 529 plans, college savings plans, qualified state tuition programs, and prepaid tuition. Of the 32 studies we identified, 12 studies met the following criteria: 1) included information on plan features in specific states, 2) addressed the consequences for consumers of choosing one type of 529 plan over another, 3) identified barriers or incentives for consumers to choose 529 plans, 4) included data collected by states on plan participation, and/or, 5) included information on plan disclosures to consumers. All studies cited in the report were reviewed by at least two GAO analysts. Studies that included statistical methods were reviewed by a GAO statistician and social science analyst. All studies were reviewed for methodological soundness and to ensure that any limitations associated with study methodologies were conveyed to readers in our report text, footnotes, or this appendix.

### Financial Aid Analysis

To understand the extent to which savings in 529 plans affect federal financial aid awards, we interviewed Education officials in the Office of Postsecondary Education. We also reviewed relevant statutory provisions, the FAFSA, the Federal Student Aid Handbook, and other Education documents related to calculating the EFC.

To understand the extent to which savings in 529 plans are considered in state financial aid calculations, we interviewed officials from state financial aid offices in six states. To select the state financial aid offices, we used information from a 2009-2010 survey by the National Association of State Student Grant and Aid Programs to identify states that indicated they used a financial aid formula other than the federal methodology in their primary needs analysis and/or provided special treatment for state 529 plans. For report consistency, we selected the same states selected for 529 plan site visit locations to the extent possible (i.e., where the data supported the selection based on the criteria). We interviewed representatives in the following state financial aid offices: Louisiana Office of Student Financial Assistance, Michigan Office of Scholarships and Grants, New York Higher Education Services Corporation, Pennsylvania Higher Education Assistance Agency, Utah Higher Education Assistance Authority, and State Council of Higher Education for Virginia.

We also selected six institutions from the states whose financial aid offices were selected for interviews. To obtain a national perspective on

Page 50 GAO-13-64 529 Plans

institutional financial aid and determine the best method for selecting the individual institutions, we interviewed representatives at several financial aid organizations including the Association of Private Sector Colleges and Universities, the College Board, the National Association of Student Financial Aid Administrators, the National Association of Independent Colleges and Universities, and the American Association of Community Colleges. In these interviews, some officials said that schools with larger endowments were likely to require families to provide additional information, such as that required on the College Board's PROFILE application, to award their institutional financial aid. 11 We matched the 2012-2013 College Board's list of institutions that use the PROFILE application with Education's 2009-2010 Integrated Postsecondary Education Data System to calculate endowment amounts per student at public and private non-profit four-year institutions. We also reviewed the list of schools that participate in the Private 529 Consortium and selected at least one school that was also part of this group. One state did not have an institution that used the PROFILE application so we reviewed websites of postsecondary schools in that state to identify a school that collected data in addition to the FAFSA. We interviewed representatives at the following institutions: Xavier University of Louisiana, University of Michigan, St. Lawrence University, Swarthmore College, University of Utah, and University of Richmond.

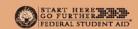
Page 51 GAO-13-64 529 Plans

<sup>&</sup>lt;sup>11</sup> The College Board is a not-for-profit membership organization that provides college students with financial aid support and scholarships. It also conducts research and advocacy on behalf of students, educators, schools, and colleges. The PROFILE is an application developed by the College Board to help institutions gather information used to award nonfederal student aid funds.

# Appendix II: Free Application for Federal Student Aid, 2012-2013



FREE APPLICATION FOR FEDERAL STUDENT AID July 1, 2012 — June 30, 2013





Use this form to apply free for federal and state student grants, work-study and loans.

> Or apply free online at www.fafsa.gov.

#### **Applying by the Deadlines**

For federal aid, submit your application as early as possible, but no earlier than January 1, 2012. We must receive your application no later than June 30, 2013. Your college must have your correct, complete information by your last day of enrollment

For state or college aid, the deadline may be as early as January 2012. See the table to the right for state deadlines. You may also need to complete additional forms.

Check with your high school guidance counselor or a financial aid administrator at your college about state and college sources of student aid and deadlines.

If you are filing close to one of these deadlines, we recommend you file online at www.fafsa.gov. This is the fastest and easiest way to apply for aid.

If you (or your parents) need to file a 2011 income tax return with the Internal Revenue Service (IRS), we recommend that you complete it before filling out the FAFSA. If you have not completed your return yet, you can submit your FAFSA now using estimated tax information, and then correct that information after you file your return.

The easiest way to complete or correct your FAFSA with accurate tax information is by using the IRS Data Retrieval Tool through www.fafsa.gov. In a few simple steps. you may be able to view your tax return information and transfer it directly into your

#### Filling Out the FAFSA

If you or your family has unusual circumstances that might affect your financial situation (such as loss of employment), complete this form to the extent you can, then submit it as instructed and consult with the financial aid office at the college you plan

For help in filling out the FAFSA, go to www.studentaid.ed.gov/completefafsa or call 1-800-4-FED-AID (1-800-433-3243). TTY users (for the hearing impaired) may call 1-800-730-8913.

Fill the answer fields directly on your screen or print the form and complete it by hand. Your answers will be read electronically; therefore if you complete the form by hand:

- use black ink and fill in circles completely: · print clearly in CAPITAL letters and skip a
- report dollar amounts (such as \$12,356.41) like this:



Orange is for student information and purple is for parent information.

#### Mailing Your FAFSA

After you complete this application, make a copy of pages 3 through 8 for your records. Then mail the original of pages 3 through 8 to:

#### Federal Student Aid Programs, P.O. Box 4692, Mt. Vernon, IL 62864-4692.

After your application is processed, you will receive a summary of your information in your Student Aid Report (SAR). If you provide an e-mail address, your SAR will be sent by e-mail within 3-5 days. If you do not provide an e-mail address, your SAR will be mailed to you within three weeks. If you would like to check the status of your FAFSA, go to www.fafsa.gov or call 1-800-4-FED-AID.

#### Let's Get Started!

Now go to page 3 of the application form and begin filling it out. Refer to the notes as instructed.

Federal Aid Deadline - June 30, 2013 State Aid Deadlines - See below.

AL, AS \*, AZ, CO, FM \*, GA, GU \*, HI \*, MH \*, MP \*, NE, NM, NV \*, PR, PW \*, SD \*, TX, UT, VA \*, VI \*, WA, WI and WY \*.

### Pay attention to the symbols that may be listed after

- AK Education Grant and AK Performance Scholarship-June 30, 2012 (date received) Academic Challenge June 1, 2012 (date received) Workforce Grant Contact the financial aid office. Higher Education Opportunity Grant June 1, 2012 (date received) Initial awards March 2, 2012 + \* Additional community college awards September 2, 2012 (date postmarked) + \* February 15, 2012 (date received) \* June 30, 2012 (date received) \* For priority consideration, submit application by May 15, 2012. April 15, 2012 (date processed) July 1, 2012 (date received) July 1, 2012 (date received) rearlier priority deadlines may exist for certain programs. AK Education Grant and AK Performance Scholarship

- July 1, 2012 (date received): earlier priority deadlines may exist for cetain programs. Opportunity Grant March 1, 2012 (date received) # \* As soon as possible after January 1, 2012. Awards made until funds are depleted. March 10, 2012 (date received) April 1, 2012 (date received) April 1, 2012 (date received) # As soon as possible after January 1, 2012. Awards made until funds are depleted. June 30, 2013 (July 1, 2012 recommended) May 1, 2012 (date received) # March 1, 2012 (date received) May 1, 2012 (date received) May 1, 2012 (date received) March 1, 2012 (date received) 30 days after term starts (date received) April 2, 2012 (date received) April 2, 2012 (date received)

- April 2, 2012 (date received) MTAG and MESG Grants September 15, 2012 (date
- received)
  HELP Scholarship March 31, 2012 (date received)
  March 1, 2012 (date received) #
  As soon as possible after January 1, 2012. Awards
  made until funds are depleted.
  April 15, 2012 (date received) # Early priority deadlines
  may exist for institutional programs.
- NH is not offering a state grant this year. 2011-2012 Tuition Aid Grant recipients June 1, 2012
- 2011-2012 Tuition Aid Grant recipients June 1, 2012 (date received)
  All other applicants
  October 1, 2012, fall & spring terms (date received)
   March 1, 2013, spring term only (date received)
  June 30, 2013 (date received) + \*
  October 1, 2012 (date received) March 1, 2012 (date received)
  March 1, 2012 (date received) #
  OSAC Private Scholarships March 1, 2012 (date received)
  Oregon Opportunity Grant February 1, 2012 (date

- Oregon Opportunity Grant February 1, 2012 (date received)
  All first-time applicants at a community college; a business/trade/technical school; a hospital school of nursing; or enrolled in a non-transferable two-year program August 1, 2012 (date received) All other applicants May 1, 2012 (date received) March 1, 2012 (date received) #
  Tuition Grants June 30, 2012 (date received) SC Commission on Higher Education As soon as possible after January 1, 2012. Awards made until funds are depleted.
  State Grant As soon as possible after January 1, 2012. Awards made until funds are depleted.

- State crant As soon as possible after January 1, 2012. Awards made until funds are depleted. State Lottery September 1, 2012 (date received) 

  # As soon as possible after January 1, 2012. Awards made until funds are depleted. 

  # Promise Scholarship March 1, 2012 (date received) 
  # \* WV Highter Education Grant Program April 16, 2012 (date received) 
  # (date received) 
  #
- # For priority consideration, submit application by date specified
- Applicants encouraged to obtain proof of mailing

ST

Page 52 GAO-13-64 529 Plans

#### Notes for questions 14 and 15 (page 3)

If you are an eligible noncitizen, write in your eight- or nine-digit Alien Registration Number. Generally, you are an eligible noncitizen if you are (1) a permanent U.S. resident with a Permanent Resident Card (I-551); (2) a conditional permanent resident with a Conditional Green Card (I-551); (3) the holder of an Arrival-Departure Record (I-94) from the Department of Homeland Security showing any one of the following designations: "Refugee," "Asylum Granted," "Parolee" (I-94 confirms that you were paroled for a minimum of one year and status has not expired), T-Visa holder (T-1, T-2, T-3, etc.) or "Cuban-Haitian Entrant," or (4) the holder of a valid certification or eligibility letter from the Department of Health and Human Services showing a designation of "Victim of human trafficking."

If you are in the U.S. on an F1 or F2 student visa, a J1 or J2 exchange visitor visa, or a G series visa (pertaining to international organizations), select "No, I am not a citizen or eligible noncitizen." You will not be eligible for federal student aid; however, you should still complete the application because you may be eligible for state or college aid.

#### Notes for questions 16 and 17 (page 3)

Report your marital status as of the date you sign your FAFSA. If your marital status changes after you sign your FAFSA, check with the financial aid office at the college. According to the Defense of Marriage Act (1996), "...the word 'marriage' means a legal union between one man and one woman as husband and wife, and the word 'spouse' refers to a person of the opposite sex who is a husband or a wife." Therefore, same-sex unions are not considered marriages for federal purposes, including the FAFSA.

#### Notes for question 22 (page 3)

The Selective Service System, and the registration requirement for young men, preserves America's ability to provide manpower in an emergency to the U.S. Armed Forces. Almost all men—ages 18 through 25—must register. For more information about Selective Service, visit www.sss.gov.

### Notes for questions 33 (page 4) and 80 (page 6)

If you filed or will file a foreign tax return, a tax return with Puerto Rico, another U.S. territory (e.g., Guam, American Samoa, the U.S. Virgin Islands, Swain's Island or the Northern Marianas Islands) or one of the Freely Associated States (i.e., the Republic of Palau, the Republic of the Marshall Islands or the Federated States of Micronesia), use the information from that return to fill out this form. If you filed a foreign return, convert all monetary units to U.S. dollars, using the exchange rate that is in effect today. To view the daily exchange rate, go to www.federalreserve.gov/releases/h10/current.

### Notes for questions 34 (page 4) and 81 (page 6)

In general, a person is eligible to file a 1040A or 1040EZ if he or she makes less than \$100,000, does not itemize deductions, does not receive income from his or her own business or farm and does not receive alimony. A person is not eligible to file a 1040A or 1040EZ if he or she makes \$100,000 or more, itemizes deductions, receives income from his or her own business or farm, is self-employed, receives alimony or is required to file Schedule D for capital gains. If you filed a 1040 only to claim American Opportunity, Hope or Lifetime Learning credits, and you would have otherwise been eligible for a 1040A or 1040EZ, answer "Yes" to this question. If you filed a 1040 and were not required to file a tax return, answer "Yes" to this question.

#### Notes for questions 37 (page 4)

#### and 85 (page 7) — Notes for those who filed a 1040EZ

On the 1040EZ, if a person didn't check either box on line 5, enter 01 if he or she is single, or 02 if he or she is married. If a person checked either the "you" or "spouse" box on line 5, use 1040EZ worksheet line F to determine the number of exemptions (\$3,700 equals one exemption).

#### Notes for questions 41 and 42 (page 4)

#### and 89 and 90 (page 7)

Net worth means current value minus debt. If net worth is negative, enter 0.

Investments include real estate (do not include the home you live in), trust funds, UGMA and UTMA accounts, money market funds, mutual funds, certificates of deposit, stocks, stock options, bonds, other securities, installment and land sale contracts (including mortgages held), commodities, etc.

Investments also include qualified educational benefits or education savings accounts (e.g., Coverdell savings accounts, 529 college savings plans and the refund value of 529 prepaid tuition plans). For a student who does not report parental information, the accounts owned by the student (and/orthestudent's spouse) are reported as student investments in question 41. For a student who must report parental information, the accounts are reported as parental investments in question 89, including all accounts owned by the student and all accounts owned by the parents for any member of the household.

Investments do not include the home you live in, the value of life insurance, retirement plans (401(k) plans, pension funds, annuities, non-education IRAs, Keogh plans, etc.) or cash, savings and checking accounts already reported in questions 40 and 88.

**Investments also do not include** UGMA and UTMA accounts for which you are the custodian, but not the owner.

Investment value means the current balance or market value of these investments as of today. Investment debt means only those debts that are related to the investments.

Business and/or investment farm value includes the market value of land, buildings, machinery, equipment, inventory, etc. Business and/or investment farm debt means only those debts for which the business or investment farm was used as collateral.

Business value does not include the value of a small business if your family owns and controls more than 50 percent of the business and the business has 100 or fewer full-time or full-time equivalent employees. For small business value, your family includes (1) persons directly related to you, such as a parent, sister or cousin, or (2) persons who are or were related to you by marriage, such as a spouse, stepparent or sister-in-law.

**Investment farm value does not include** the value of a family farm that you (your spouse and/or your parents) live on and operate.

#### Notes for questions 48 (page 5)

Answer "Yes" if you are currently serving in the U.S. Armed Forces or are a National Guard or Reserves enlistee who is on active duty for other than state or training purposes.

Answer "No" if you are a National Guard or Reserves enlistee who is on active duty for state or training purposes.

#### Notes for question 49 (page 5)

Answer "Yes" (you are a veteran) if you (1) have engaged in active duty in the U.S. Armed Forces (Army, Navy, Air Force, Marines or Coast Guard) or are a National Guard or Reserve enlistee who was called to active duty for other than state or training purposes, or were a cadet or midshipman at one of the service academies, and (2) were released under a condition other than dishonorable. Also answer "Yes" if you are not a veteran now but will be one by June 30, 2013.

Answer "No" (you are not a veteran) if you (1) have never engaged in active duty in the U.S. Armed Forces, (2) are currently an ROTC student or a cadet or midshipman at a service academy, (3) are a National Guard or Reserve enlistee activated only for state or training purposes, or (4) were engaged in active duty in the U.S. Armed Forces but released under dishonorable conditions.

Also answer "No" if you are currently serving in the U.S. Armed Forces and will continue to serve through June 30, 2013.

Page 2

Notes continued on page 9.

US, DEPARTMENT OF EI FEDERAL STUDENT AID	DUCATION		FRE							eral S				ID		-						ENT	
Step One (St	uden	<b>t):</b> Fo	or que	estion	s 1-31	, leav	ve bl	ank a	ny c	questio	ns th	nat de	o no	t app	ly to	you	(the	stud	den	t).	OM	B#18	45-00
Your full name (exact	ly as it ap	pears	on yo	ur Soc	ial Se	curit	y car	<b>d</b> ) If yo			a suffi	ix, suc	h as .	r. or III	includ	de a :	space	betwe	een	your			d suffi
1. Last name						Ш		$\prod$	2.	First name					Ш							liddle iitial	
Your mailing address																							
<ol> <li>Number and street (include apt. number</li> </ol>	or)	П	П	Т	П	Т	П	Т	П	П	Т	T	П	Т	П	Т	Т	П	Ī	Т	T	П	П
5. City (and country if		+	H	+	H	$\pm$	H	+	H	$\pm$	-	Cara		╆	H		7.7	ID	d'a	Г	╈	$\pm$	H
not U.S.)		Ш	Ш		Щ	L	Ш		Ш	Ш	6.	. State	e	L	Ш		1.2	IP co	de	L	$\perp$	Ш	Ш
3. Your Social Security	/ Number			9.	Your	late	MC	HTA	DA	Υ	YEA	R		10. \	our p	erm	aner	t tele	ph	one r	numb	er	
ПП-П	7_[	П			of birt	h	Г	$\prod$	П	1	9		1	(	T	Γ	)	Т	Τ	7_	П	Τ	П
		and alaton			CE		_		_			-	-		2.201				•	_		-	
Your driver's license r 11. Driver's license	iumber ar	nd drive	er's lice	ense st	ate (if	you h	nave	one)		T	T	Т	П	12.	)river	s lic	ense	Г	Т	7			
number	Ш		Ш	Ш		Ш				Ш			Ц	S	tate			L	$\perp$	_			
3. Your e-mail addre	ss. If you p	rovide y	our e-r	nail ad	dress, w	ve will	Lcom	munica	ate w	ith you e	lectro	nicall	y. Foi	exam	ole, wł	nen y	our F	AFSA	has	been	proce	ssed, y	ou wil
notified by e-mail. You	our e-mail	address	will als	o be sh	ared w	ith yo	ursta	te and	the c	colleges l													
				ΤT		T		П		Т	П	Т	Т	П	Т	Г	П	Т	Т	Т	П	Т	П
шшш	$\perp$	$\perp$	Ш	Ш	Ш				@	Ш	Ш	Ш	_	Ш		L	Ц		L		Ш	L	Ш
14. Are you a U.S.	Yes, I am	a U.S. cit	tizen (l	J.S. nati	ional). S	kip to	o que	stion 1	16	C	t	15	. Alie	en Reg	istrat	ion	Num	ber					
citizen?	Yes, I am No, but I					-	-			_		15	S. Alie	П	jistrat	ion	Num	ber	Т	Т			
		am an e	ligible i	nonciti	zen. Fil	l in qu	uestic	on 15		O	2	15	5. Alie	A A	jistrat	ion	Num	ber	Ι	I			
citizen? Mark only one. See Notes page 2.	No, but I	am an e not a citi	ligible i izen or	nonciti: eligible	zen. Fil e noncit	l in qu	uestic Skip	on 15 to que	stion	🔾	3			П				ber	I	MON		YE	AR
citizen? Mark only one. See Notes page 2.  16. What is your marital status as	No, but I	am an e not a citi	ligible i	noncitiz eligible	zen. Fil noncit	l in qu tizen. m sep	Skip	on 15 to que	stion	0	3	7. Mo mai	nth a	A and ye	ar you	u we	re		I	MON		YE	AR
citizen? Mark only one. See Notes page 2.	No, but I	am an e not a citi	ligible i	noncitiz eligible	zen. Fil noncit	l in qu tizen. m sep	Skip	on 15 to que	stion	🔾	3	7. Mo mai dive	nth a	A and ye	ar you rried,	u we	re		I	MON		YE	AR
citizen? Mark only one. See Notes page 2.  16. What is your marital status as of today? See Notes page 2.	No, but I a No, I am r I am sing I am marr	am an e not a citi le	ligible i izen or 	noncitiz eligible	zen. Fil Pnoncit Lai	l in qu tizen. m sep m dive	Skip sarate	to que	stion	C	17	7. Mo mai dive See	nth a rried orceo	A and year remaind or west page	ar you rried, idowe	u we sep	ere arate	d,	I				AR
citizen? Mark only one. See Notes page 2. 16. What is your marital status as of today? See Notes page 2. 18. What is your state of legal	No, but I	am an e not a citi le	ligible i izen or narried 19. Did res	noncitize eligible 1 2 d you b	lai lai oecom	l in qu tizen. m sep m dive	Skip sarates	on 15 to ques d	stion	C	17	7. Morman dive See D. If the	nth a rried orceo <b>Note</b> he a	A and year remaind or west page	ar yourried, idowe 2.	u we sep	on 1	d, 9 is		MON			
citizen? Mark only one. See Notes page 2. 16. What is your marital status as of today? See Notes page 2. 18. What is your	No, but I a No, I am r I am sing I am marr	am an e not a citi le	ligible i izen or narried 19. Did res	noncitiz eligible	lai lai oecom	l in qu tizen. m sep m dive	Skip sarates	on 15 to ques d	stion	C	17	7. Morman dive See D. If the	nth a rried orceo <b>Note</b> he a	A and year remark or wes page	ar yourried, idowe 2.	u we sep	on 1	d, 9 is					
citizen? Mark only one. See Notes page 2.  16. What is your marital status as of today? See Notes page 2.  18. What is your state of legal residence?	No, but I a No, I am r I am sing I am marr	am an e not a citi le	ligible i izen or narried 19. Did res be	ononcitizeligible  1 2 1 you be sident fore Ja 22. H	lan lan oecom of this anuary	m sep m divo e a le state 1, 20	skip sarated orced egal e	on 15  to ques	stion  week  Yes  No	116. C	17 20 st ma	7. Moi mai dive See D. If the "No becomes the	nth a rried orcec Note he a ," gi	A remaind or west page.	ar you rried, idowe 2. to quenth a	sep ed.	on 1	d, 9 is you Selec		MON		YE	AR
citizen? Mark only one. See Notes page 2.  6. What is your marital status as of today? See Notes page 2.  18. What is your state of legal residence?	No, but I: No, I am r I am singi I am marr	am an e not a citi le ried/rem	ligible izen or narried 19. Did res	ononcitizeligible  1 2 1 you be sident fore Jacobs	lan lan pecom of this anuary ffema	m sep m dive e a le state 1, 20	uestic Skip of arateo orced egal e e 007?	on 15  or wide	yes No tion	116. C	177 200 200 200	7. Moo maddive See 2. If the "No become stunders	nth a rried orcee Note he a he a aden	A remaind or west page in swern we move a legal at smuss 8-25 a	ar you rried, idowe 2. to quenth a	sep ed.	on 1	d, 9 is you Selec		MON			AR
citizen? Mark only one. See Notes page 2.  16. What is your marital status as of today? See Notes page 2.  18. What is your state of legal residence?  21. Are you male or female?	No, but I: No, I am ring I am sing I am marr  STATE  Male Female	am an e not a citi le ried/rem	ligible izen or izen o	d you be sident fore Ja	lar lar pecom of this anuary femalervice	I in quitizen.  In quitizen.  In general septemble a le state 1, 20  Ile, sketto re alle anni	Skip or arated or ced o	or wide	Yes No	116. C	177 200 200 200 200 200 200 200 200 200 2	7. Mo mai dive See "No becomes to the stunale, a ootes p	nth a rried orcec Note he a came iden age	A remaind year remaind or were page. The sweet moswer we may be a legal to smuss seek.	ar you rrried, idowe 2. to qu nnth a al resident t regi	u we sep ed.	on 1 year ; with	d, 9 is you Selec	ill ir	MON P		YE	AR
citizen? Mark only one. See Notes page 2.  16. What is your marital status as of today? See Notes page 2.  18. What is your state of legal residence?  21. Are you male or female?  23. Have you been co federal student ai	No, but I: No, I am ring I am sing I am man STATE  Male Female Donvicted fd (such as	am an e not a citileried/rem	ligible of control of the control of	eligible  1 2 2 4 you be dident fore Jacobs of or wood	lan lan lan lan lan pecom fthis snuary ffema ervice he circ or sale	l in quitizen.  I in quitizen.	skip is a rate of the same of	on 15  d  or wide	Yes No tion al aid	116. C  1 16. C  1 2 3. Mod d. If you er you. S	20 20 20 20 20 20	7. Moo mai dive See D. If the "Notes to become a contraction of the property of the contraction of the male, and the contraction of the main of the contraction of the contraction of the contraction of the main of the contraction of the contraction of the contraction of the main of the contraction of the contraction of the contraction of the main of the contraction of the contraction of the contraction of the main of the contraction of the contraction of the contraction of the main of the contraction of the contraction of the contraction of the main of the contraction of the contraction of the contraction of the main of the contraction	nnth a rried Note Note Note Note Note Note Note Note	A nond yee remains were page in sweer we move a legs 8-25.	ar you rried, idowe 2.  to qu nth a al resid	u we sep ed.  uesti nd y dent	on 1 with giste	9 is you Selectived, f	fill ir	MON Ro		YE	CAR O
citizen? Mark only one. See Notes page 2.  16. What is your marital status as of today? See Notes page 2.  18. What is your state of legal residence?  21. Are you male or female?  23. Have you been confederal student at Answer "No" if you If you have a drug of your fare a drug of your	No, but I: No, I am in I am sing I am man STATE  Male Female bovicted id (such as ahave never	for the so grants receive	ligible of izen or ize	ononcitition of the state of th	lai	I in quitizen.	aratecesses of the second of t	o questo que de	Yes No etion al aidegist s for ever I	an offee had a driving fedding	200 2 200 200 200 200 200 200 200 200 2	7. Mo mai dive See "No bec lle stu nale, a ootes p	nth a rried orcec Note he a den age orccur	and yes remaind or west page.  The second of	ar yourried, idowe 2. to quenth a la resident region of the region of th	u we sep ed.  uestind y dent	on 1 year ; with giste	d, 9 is you Selectored, f	ving	MON Re		YE me (	CAR O 1
citizen? Mark only one. See Notes page 2.  16. What is your marital status as of today? See Notes page 2.  18. What is your state of legal residence?  21. Are you male or female?  23. Have you been co federal student ai Answer "No" if you	No, but I: No, I am r I am singi I am marr  STATE  Male Female  bonvicted t d (such as have never- conviction, and w	am an e a citie de ci	iligible in izen or iz	eligible  1 2 4 you be dident fore Ja  22. If S till  22. If session a converted to the con	lan	I in quitizen. In quitizen. In quitizen. In quitizen. In quitizen. In quitizen. In quitizen e a le state a le state an quitizen e of ill dy)?  I do riff il while to help to h	arated ar	o questo que de	Yes No etion al aidegist s for ever I	an offee had a driving fedding	200 2 200 200 200 200 200 200 200 200 2	7. Mo mai dive See "No bec lle stu nale, a ootes p	nth a rried orcec Note he a den age orccur	and yes remaind or west page.  The second of	ar yourried, idowe 2. to quenth a la resident region of the region of th	u we sep ed.  uestind y dent	on 1 year ; with giste	d, 9 is you Selectored, f	ving	MON Re		me (	CAR O 1
citizen? Mark only one. See Notes page 2.  16. What is your marital status as of today? See Notes page 2.  18. What is your state of legal residence?  21. Are you male or female?  23. Have you been co federal student ai Answer "No" if you If you have a drug of submit this application.	No, but I: No, I am r I am sing I am man STATE  Male Female bonvicted f d (such as have never conviction, and were this que	am an e not a citi le  le  for the for the for an e	ligible of izen or arried 19. Did respectively posses is local federal of the posses of federal you all 1-80.	d you be seen work of the control of	lai	I in quitizen.	uestic Skip is arateo orced egal e 2007? kip to ceive d we legal you b e you b	or widden or will recommend or widden or will recommend or widden or will recommend or	Yes No tion al aid egist s for ever H receivemine	an offee had a driving fed-	200 200 200 200 200 200 200 200 200 200	7. Moo man diverse see the student of the student tion a	nth a rried orcec Note he a den age orccur	and yes remaind or west page.  The second of	ar yourried, idowe 2. to quenth a la resident region of the region of th	u we sep ed.  uestind y dent	on 1 year ; with giste	d, 9 is you Selectored, f	ving	MON Re		me (	CAR O 1
citizen? Mark only one. See Notes page 2.  16. What is your marital status as of today? See Notes page 2.  18. What is your state of legal residence?  21. Are you male or female?  22. Have you been confederal student air Answer "No" if you submit this applications unsure how to answer shore in the same of	No, but li No, lam in lam sing lam man  STATE  Male Female  Drivicted I d (such as have never conviction, and were this que	am an e e e e e e e e e e e e e e e e e e	ligible rizen or anarried 119. Did res be posses i, loans defede offense all you all 1-80 seed on new total the seed on the se	ononcitii  1 2 2 4 you be dident fore Ja  22. He session a consideration of a work of a work of a work of a work of the learn of the le	lai	e a le state 1, 20 le, sk to re alle and dy)? I o fill to help re help reschool	skip to see the see that the se	or vide	Yes No vition ral aid egist s for ever hereceive mine	an offee had a driving fed-	200 200 200 200 200 200 200 200 200 200	7. Moo man diverse see the student of the student tion a	nth a rried orcec Note he a he a aden age occur on wh traid, ffects	and yes remaind or west page.  The second of	ar you rried, idowe to qu to qu to qu anth a al resid and no hile you eiving r "Yes,	u we sep ed.  uestind : ind : ind : fede " bu lity fo	on 1 year ; with giste	d, 9 is you Selectored, f	fill ir ving t aid and u are	MON Re	egister	me (	1 1 3 3 3 3 3 3 3 3 3 3 3 3 3 3 3 3 3 3
citizen? Mark only one. See Notes page 2.  16. What is your marital status as of today? See Notes page 2.  18. What is your state of legal residence?  21. Are you male or female?  23. Have you been confederal student air Answer "No" if you submit this applications one states and collect. Highest school your states and collect.	No, but li No, I am in I am sing I am man STATE  Male Female Donvicted f d (such as have never conviction, and were this que egges offer ur father or	am an e e e e e e e e e e e e e e e e e e	ligible rizer or response to the control of the con	ononcitii  1 2 2 4 you be dident fore Jacobs of or word at stuct that on one of the left o	late late late late late late late late	e a le state and of ill while a le and of ill while and of ill while to help cool/Jr cool/Jr.	skip to ceive d we legal le e you he e you p you bling chigh	or widdon or wid	Yes No tion al alieegist s for ever I receivemine	1 16. C	200 sst ma are n see st mase til see st ma plete see see see see see see see see see	7. Moo mai dive See "No become student tion a movictic udent tion a dd.	nth a rried orcee Note Note about age occur on what aid, ffects	A nnd yee remaind or west page. The sweet most a legal standard with the sweet most and the sweet most are sweet most at the sweet most are s	ar you rried, down a la resident half resident half resident half resident region of resident regions of regions of resident regions of regions	uesti ind g ind ind g ind	on 1 year with giste	d, 9 is you Selectored, f	fill ir	MON Re	egister	YE No (	1 1 3 3 4
citizen? Mark only one. See Notes page 2.  16. What is your marital status as of today? See Notes page 2.  18. What is your state of legal residence?  21. Are you male or female?  23. Have you been co federal student ai Answer "No" if you If you have a drug submit this applicat unsure how to answ	No, but I: No, I am r I am sing I am man STATE  Male Female Donvicted f d (such as have never conviction ion, and were this que reges offer ur father our mother)	am an e a citi le	ligible izen or izen o	concitii con	lai	I in quitzen In quitzen In general separation of ill dyl? I do riff I while to help of the cool/Jr oool/Jr oool/Jr	arated orced egal egal egal egal egal egal egal egal	or use of the determination of	Yes No tion al airegist s for ever freceit mine	an offer had a drift file for the had a drift file file file for the had a drift file file file file file file file file	177 20 20 20 20 20 20 20 20 20 20 20 20 20	7. Moo mai dive See See Notes to the See See See See See See See See See S	nnth a arried when a and a age 1 and a age	A land yee remaid or we moswer remaid or we moswer we moswer a legal standard with the second	ar you rried, idowe 2. to quanth a la resident region of the region of t	uesti ind g ind ind g ind	on 1 year with giste	d, 9 is syou Selectored, fireceive udent inplete in liftyou	fill ir	MON Re	egister	No (	1 1 3 3 4
citizen? Mark only one. See Notes page 2.  16. What is your marital status as of today? See Notes page 2.  18. What is your state of legal residence?  21. Are you male or female?  22. Have you been co federal student ai Answer "No" if you If you have a drug submit this applicat unsure how to answ  5.50me states and colle 24. Highest school yo 25. Highest school yo	No, but I: No, I am r I am sing I am man STATE  Male Female Donvicted I d (such as have never conviction, and we retire our rather our rather our mother college in a. Answer of a month of the college in a. Answer or a month of the college in a. Answer or a month of the college in a. Answer of the college in the college in a. Answer of the college in the c	am an e e e e e e e e e e e e e e e e e e	ligible to the control of the contro	noncitii deligible  1 1 2 2 4 4 you be deligible  2 2 4 5 you be deligible  2 2 5 6 7 9 9 9 9 9 9 9 9 9 9 9 9 9 9 9 9 9 9	lai	I in quitizen  I in quitizen  I in quitizen  I in quitizen  Separate a le state 1, 20  I in quitizen  I i	uestic Skip to aratedorced uegal 2007? cip to ceived we legal you the you pyoup, bling high	on 15  do questo questo en questo en questo en questo en questo en questo en que en	Yes No tion ral aid egist s for ever I receive mine our I	an offe High sch	177 20 20 20 20 20 20 20 20 20 20 20 20 20	7. Mo mai dive See 20. If the "Not becomposed by the student tion and th	nnth a nnth nnth	A land yee remaid or we moswer remaid or we moswer we moswer a legal standard with the second	ar your rried, idowe a 2.  to quanth a al resident region of the region	uesti ind y ind y indent ster ou v feder builty for eyon	on 1 year ::. with giste eral st t comraid d	d, 9 is you Selective dentity and the selective dentity dentity and the selective dentity de	fill ir	MON Ro	egister//unkno	YE Me (	1 1 3 3 4

Page 54 GAO-13-64 529 Plans

27. What is the name of the high school w	here you received or will receiv	e your high school diploma?	Step One CONTINUED from page 28. Will you have your first bachelor's degr
Enter the complete high school name,			before July 1, 2012?
High School Name		STATE	
High School City			Yes O 1 No O 2
29. When you begin the 2012-2013 school level?	year, what will be your grade	30. When you begin the 2012 you be working on?	2-2013 school year, what degree or certificate w
Never attended college and 1st year underg	raduate		O
Attended college before and 1st year under	graduate 0 1		Q
2nd year undergraduate/sophomore	O 2		nal or technical program)
3rd year undergraduate/junior	O »		pational, technical or education program
4th year undergraduate/senior	0 4		pational, technical or education program
5th year/other undergraduate	0 3	of two or more years)	0
1st year graduate/professional		Teaching credential (nondeg	ree program)
Continuing graduate/professional or beyond	0		,,,,,,,,,,,,,,,,,,,,,,,,,,,,,,,,,,,,,,
31. Are you interested in being considered	for work-study?		Yes O 1 No O 2 Don't know O
Ansu	ver questions 32–57 about v	rourself (the student) If you	are single, separated, divorced or widow
Step Two (Student): answ	ver only about yourself. If yourself, lf you	u are married or remarried	as of today, include information about yo
<ol> <li>For 2011, have you (the student) con return or another tax return listed in qu</li> </ol>		SECRETATION OF CORPORATION AND MINISTER SECRETARISMS AND	lid you file or will you file for 2011?
I have already completed my return	O 1		
I will file but have not yet completed my retu	urn O 2	A foreign tax return. See Not	es page 2
I'm not going to file. Skip to question 38			, another U.S. territory, or Freely page 2
		**********	page 2
34. If you have filed or will file a 1040, were			
See Notes page 2.	e you eligible to file a 1040A or	1040EZ?	Yes O 1 No O 2 Don't know O
See Notes page 2.			
	o or the question does not ap	ply to you, enter 0. Report wh	ole dollar amounts with no cents.
See Notes page 2.  For questions 35–44, if the answer is zero  35. What was your (and spouse's) adjuste	o or the question does not ap	ply to you, enter 0. Report wh usted gross income is on IRS f	role dollar amounts with no cents.
See Notes page 2.  For questions 35–44, if the answer is zero 35. What was your (and spouse's) adjuste 1040A—line 21; or 1040EZ—line 4.  36. Enter your (and spouse's) income tax 1040EZ—line 10.	o or the question does not ap ed gross income for 2011? Adj for 2011. Income tax amount	ply to you, enter 0. Report wh usted gross income is on IRS f is on IRS Form 1040—line 55;	role dollar amounts with no cents.  Form 1040—line 37; \$ \$ \$ \$ \$ \$ \$ \$ \$ \$ \$ \$ \$ \$ \$ \$ \$ \$ \$
See Notes page 2.  For questions 35–44, if the answer is zero questions 35–44, if the answer is zero questions 35. What was your (and spouse's) adjuste 1040A—line 21; or 1040EZ—line 4.  36. Enter your (and spouse's) income tax 1040EZ—line 10.  37. Enter your (and spouse's) exemptions For Form 1040EZ, see Notes page 2.  Questions 38 and 39 ask about earning information may be on the W-2 forms, or	o or the question does not ap ad gross income for 2011? Adj for 2011. Income tax amount is for 2011. Exemptions are on is (wages, salaries, tips, etc.) on IRS Form 1040—lines 7 + 12	ply to you, enter 0. Report wh usted gross income is on IRS f is on IRS Form 1040—line 55; IRS Form 1040—line 6d or Fo n 2011. Answer the question 1+ 18 + Box 14 (Code A) of IRS	role dollar amounts with no cents.  Form 1040—line 37;  1040A—line 35; or  rorm 1040A—line 6d.  s whether or not a tax return was filed. T Schedule K-1 (Form 1065); on 1040A—line 7;
See Notes page 2.  For questions 35–44, if the answer is zero questions 35–44, if the answer is zero 35. What was your (and spouse's) adjuste 1040A—line 21; or 1040EZ—line 4.  36. Enter your (and spouse's) income tax 1040EZ—line 10.  37. Enter your (and spouse's) exemptions For Form 1040EZ, see Notes page 2.  Questions 38 and 39 ask about earning information may be on the W-2 forms, or an 1040EZ—line 1. If any individual earning the second seed to the second second seed to the second second seed to the second secon	o or the question does not apped gross income for 2011? Adj for 2011. Income tax amount is for 2011. Exemptions are on (wages, salaries, tips, etc.) ion IRS Form 1040—lines 7 + 12 g item is negative, do not inclu	ply to you, enter 0. Report wh usted gross income is on IRS f is on IRS Form 1040—line 55; IRS Form 1040—line 6d or Fo n 2011. Answer the question 1+ 18 + Box 14 (Code A) of IRS	role dollar amounts with no cents.  Form 1040—line 37;  1040A—line 35; or  rorm 1040A—line 6d.  s whether or not a tax return was filed. T Schedule K-1 (Form 1065); on 1040A—line 7;
See Notes page 2.  For questions 35–44, if the answer is zero 35. What was your (and spouse's) adjuste 1040A—line 21; or 1040EZ—line 4.  36. Enter your (and spouse's) income tax 1040EZ—line 10.  37. Enter your (and spouse's) exemptions For Form 1040EZ, see Notes page 2.  Questions 38 and 39 ask about earning information may be on the W-2 forms, or on 1040EZ—line 1. If any individual earnin 38. How much did you earn from working	o or the question does not apped gross income for 2011? Adj for 2011. Income tax amount is for 2011. Exemptions are on (wages, salaries, tips, etc.) ion IRS Form 1040—lines 7 + 12 g item is negative, do not incluin 2011?	ply to you, enter 0. Report wh usted gross income is on IRS f is on IRS Form 1040—line 55; IRS Form 1040—line 6d or Fo n 2011. Answer the question 1+ 18 + Box 14 (Code A) of IRS	role dollar amounts with no cents.  Form 1040—line 37;  1040A—line 35; or  rorm 1040A—line 6d.  s whether or not a tax return was filed. T Schedule K-1 (Form 1065); on 1040A—line 7;
See Notes page 2.  For questions 35–44, if the answer is zero  S. What was your (and spouse's) adjuste 1040A—line 21; or 1040EZ—line 4.  S. Enter your (and spouse's) income tax 1040EZ—line 10.  There your (and spouse's) exemptions For Form 1040EZ, see Notes page 2.  Questions 38 and 39 ask about earning information may be on the W-2 forms, or 1040EZ—line 1. If any individual earnin 88. How much did you earn from working  199. How much did your spouse earn from working	o or the question does not apped gross income for 2011? Adj for 2011. Income tax amount is for 2011. Exemptions are on is (wages, salaries, tips, etc.) ion IRS Form 1040—lines 7 + 12 g item is negative, do not incluin 2011?	ply to you, enter 0. Report who usted gross income is on IRS for is on IRS Form 1040—line 55; IRS Form 1040—line 6d or Form 2011. Answer the question that Item in your calculation	sole dollar amounts with no cents.  Form 1040—line 37;  1040A—line 35; or  1040A—line 6d.  s whether or not a tax return was filed. T Schedule K-1 (Form 1065); on 1040A—line 7;
See Notes page 2.  For questions 35–44, if the answer is zero questions 35–44, if the answer is zero 35. What was your (and spouse's) adjuste 1040A—line 21; or 1040EZ—line 4.  36. Enter your (and spouse's) income tax 1040EZ—line 10.  37. Enter your (and spouse's) exemptions For Form 1040EZ, see Notes page 2.  Questions 38 and 39 ask about earning information may be on the W-2 forms, or on 1040EZ—line 1. If any individual earnin 38. How much did you earn from working.  39. How much did your spouse earn from working 40. As of today, what is your (and spouse student financial aid.	o or the question does not apped gross income for 2011? Adj for 2011. Income tax amount for 2011. Exemptions are on s (wages, salaries, tips, etc.) i on IRS Form 1040—lines 7 + 12 g item is negative, do not inclu in 2011? working in 2011?	ply to you, enter 0. Report who usted gross income is on IRS for is on IRS form 1040—line 55; IRS Form 1040—line 6d or Form 2011. Answer the question 12+18+Box 14 (Code A) of IRS de that item in your calculation sh, savings and checking according to the control of the control of the control of IRS de that item in your calculation sh, savings and checking according to IRS decided.	sole dollar amounts with no cents.  Form 1040—line 37;  1040A—line 35; or  form 1040A—line 6d.  s whether or not a tax return was filed. Ti Schedule K-1 (Form 1065); on 1040A—line 7;  \$  \$  unts? Don't include  \$
See Notes page 2.  For questions 35–44, if the answer is zero  S. What was your (and spouse's) adjuste 1040A—line 21; or 1040EZ—line 4.  G. Enter your (and spouse's) income tax 1040EZ—line 10.  T. Enter your (and spouse's) exemptions For Form 1040EZ, see Notes page 2.  Questions 38 and 39 ask about earning information may be on the W-2 forms, or on 1040EZ—line 1. If any individual earning  How much did you earn from working  How much did your spouse earn from working  As of today, what is your (and spouse student financial aid.	o or the question does not apped gross income for 2011? Adj for 2011. Income tax amount for 2011. Exemptions are on s (wages, salaries, tips, etc.) i on IRS Form 1040—lines 7 + 12 g item is negative, do not inclu in 2011? working in 2011?  vorking in 2011?  vor (and spouse's) investments, minus debt. See Notes page 2.  vour (and spouse's) current bus vour (and spouse's) current bus	ply to you, enter 0. Report who usted gross income is on IRS for is on IRS form 1040—line 55; IRS Form 1040—line 6d or Form 2011. Answer the question 1: +18 + Box 14 (Code A) of IRS de that item in your calculation is sh, savings and checking according including real estate? Don't including real estate? Don't including real estate?	sole dollar amounts with no cents.  Form 1040—line 37;  1040A—line 35; or  1040A—line 6d.  S whether or not a tax return was filed. T Schedule K-1 (Form 1065); on 1040A—line 7;  S unts? Don't include  dude the home you  s ? Don't include a

Page 55 GAO-13-64 529 Plans

Step	Two CON	TINUED	from pa
3. Student's 2011 Additional Financial Information (Enter the combined amounts for you and your spouse.)		Т	П
a. Education credits (American Opportunity, Hope or Lifetime Learning tax credits) from IRS Form 1040—line 49 or 1040A—line 31.	\$		Ш
<ul> <li>b. Child support paid because of divorce or separation or as a result of a legal requirement. Don't include support for children in you household, as reported in question 93.</li> </ul>	ar \$	Щ	Ш
c. Taxable earnings from need-based employment programs, such as Federal Work-Study and need-based employment portions fellowships and assistantships.	of \$		Ш
d. Taxable student grant and scholarship aid reported to the IRS in your adjusted gross income. Includes AmeriCorps benefits (award living allowances and interest accrual payments), as well as grant and scholarship portions of fellowships and assistantships.	s, \$		Ш
e. Combat pay or special combat pay. Only enter the amount that was taxable and included in your adjusted gross income. <b>Don't includ</b> untaxed combat pay.	e \$		Ш
f. Earnings from work under a cooperative education program offered by a college.	\$	$\perp \downarrow$	Ш
4. Student's 2011 Untaxed Income (Enter the combined amounts for you and your spouse.)	r		
a. Payments to tax-deferred pension and savings plans (paid directly or withheld from earnings), including, but not limited to, amount reported on the W-2 forms in Boxes 12a through 12d, codes D, E, F, G, H and S.	s \$		Ш
b. IRA deductions and payments to self-employed SEP, SIMPLE, Keogh and other qualified plans from IRS Form 1040—line 28 + line 3 or 1040A—line 17.	2 \$		Ш
c. Child support received for any of your children. <b>Don't include</b> foster care or adoption payments.	\$	$\prod$	Ш
d. Tax exempt interest income from IRS Form 1040—line 8b or 1040A—line 8b.	\$	$\coprod$	
e. Untaxed portions of IRA distributions from IRS Form 1040—lines (15a minus 15b) or 1040A—lines (11a minus 11b). Exclude rollover If negative, enter a zero here.	s. \$	$\prod$	
f. Untaxed portions of pensions from IRS Form 1040—lines (16a minus 16b) or 1040A—lines (12a minus 12b). Exclude rollover If negative, enter a zero here.	s. \$		
g. Housing, food and other living allowances paid to members of the military, dergy and others (including cash payments and cash value of benefits), Don't include the value of on-base military housing or the value of a basic military allowance for housing.	e \$		$\prod$
h. Veterans noneducation benefits, such as Disability, Death Pension, or Dependency & Indemnity Compensation (DIC) and/or V Educational Work Study allowances.	A \$		
i. Other untaxed income not reported in items 44a through 44h, such as workers' compensation, disability, etc. Also include the first-tim homebuyer tax credit from IRS Form 1040—line 67. Don't include student aid, earned income credit, additional child tax credit, welfar payments, untaxed Social Security benefits, on-bas military housing or a military housing allowance, combat pay, benefits from flexible spending arrangements (e.g., cafeteria plans	e \$	Į	П
foreign income exclusion or credit for federal tax on special fuels.  j. Money received, or paid on your behalf (e.g., bills), not reported elsewhere on this form.	\$	Щ	Ш
tep Three (Student): Answer the questions in this step to determine if you will need to provide p you answer "Yes" to any of the questions in this step, skip Step Four and go to	arental in Step Fiv	format e on pa	tion. Or age 8.
Were you born before January 1, 1989?		01	No C
As of today, are you married? (Also answer "Yes" if you are separated but not divorced.)	. 3577	)1	No C
. At the beginning of the 2012-2013 school year, will you be working on a master's or doctorate program (such as an M/MBA, MD, JD, PhD, EdD, graduate certificate, etc.)?.		) i	No C
Are you currently serving on active duty in the U.S. Armed Forces for purposes other than training? See Notes page 2		OI	No C
. Are you a veteran of the U.S. Armed Forces? See Notes page 2	· Yes (	01	No C
. Do you have children who will receive more than half of their support from you between July 1, 2012 and June 30, 2013?	. Yes (	) 1	No C
Do you have dependents (other than your children or spouse) who live with you and who receive more than half of the support from you, now and through June 30, 2013?		0,	No C
. At any time since you turned age 13, were both your parents deceased, were you in foster care or were you a depender or ward of the court? See Notes page 9.		O1	No C
. As determined by a court in your state of legal residence, are you or were you an emancipated minor? See Notes page 9	Yes (	) I	No C
. As determined by a court in your state of legal residence, are you or were you in legal guardianship? See Notes page 9		O	No C
. At any time on or after July 1, 2011, did your high school or school district homeless liaison determine that you were a unaccompanied youth who was homeless? See Notes page 9.	. Yes (	) i	No C
. At any time on or after July 1, 2011, did the director of an emergency shelter or transitional housing program funded b	is		No C
the U.S. Department of Housing and Urban Development determine that you were an unaccompanied youth who washomeless? See Notes page 9.	. Yes (	J1.	140

Page 56 GAO-13-64 529 Plans

If you answered "Yes" to a (Health professions students: Your colleg	any question in Step Th	ry question in Step Three, go to Step Four. ree, skip Step Four and go to Step Five on page 8. ete Step Four even if you answered "Yes" to any Step Three question. de parental information, see Notes page 9.	o
Answer all the questions in Step Four even if you do not	live with your parents, Grand or parents are living and marr	t) answered "No" to all questions in Step Three. sparents, foster parents, legal guardians, aunts and uncles are not co- tied to each other, answer the questions about them. If your parent is:	nsidered parent single, widowed
<ol> <li>What is your parents' marital status as of today?</li> </ol>		59. Month and year MONTH YEAR	
	ced or separated	they were married,	П
Single 0 2 Widov	wed	remarried, separated, divorced or widowed.	Ш
uffix. Enter two digits for each day and month (e.g., for N	ou must enter 000-00-0000. If	the name includes a suffix, such as Jr. or III, include a space between th	
54, MOTHERS/STEPMOTHERS SOCIAL SECURITY NUMBER 65, MOTHERS/STEPMOTHERS SOCIAL SECURITY NUMBER	HERS/STEPMOTHER'S LASTNAME, AND	66. FIRST INITIAL 67. MOTHERS/STEPMOTH	1 9
Your parents' e-mail address. If you provide also be shared with your state and the colleges listed		ss, we will let them know your FAFSA has been processed. This e-п	nail address w
also be shalled with your state and the coneges listed	Ton your PAT 3A to allow the	nto electronically communicate with your parents.	
	@		
legal residence? before Januar	ts of this state ry 1, 2007? No O	71. If the answer to question 70 is "No," give the month and year legal residency began for the parent who has lived in the state the longest.  MONTH	YEAR
(b) the children could answer "No" to every que:	s, will provide more than half o stion in Step Three on page ( your parents provide more)	han half of their support and your parents will continue to	
	nclude your parents. You may	college students between July 1, 2012 and June 30, 2013? include others only if they will attend, at least half-time in 2012-	
lark all that apply. Answering these questions will not re	educe eligibility for student a	(from question 72) receive benefits from any of the federal pro id or these programs. Supplemental Nutrition Assistance Program (S your parents' state. Call 1-800-4-FED-AID to find out the name of the	NAP) is the new
Security O Stamps O I	Reduced O for	mporary Assistance 78. Special Supplemental Needy Families Nutrition Program for Wom Infants and Children (WIC)	ien, 🔾
9. For 2011, have your parents completed their IR	S income tax return or	80. What income tax return did your parents file or will the	
another tax return listed in question 80?		IND 1040	
		IRS 1040A or 1040EZ	
another tax return listed in question 80?		IRS 1040A or 1040EZ	🔘 2
another tax return listed in question 80?  My parents have already completed their return	rreturn ) 2		0 2
another tax return listed in question 80?  My parents have already completed their return  My parents will file but have not yet completed their	rreturn ) 2	A foreign tax return. See Notes page 2.  A tax return with Puerto Rico, another U.S. territory or Freely Associated State. See Notes page 2.  82. As of today, is either of your parents a dislocated worker? See Notes page 9.	0 :

Page 57 GAO-13-64 529 Plans

## Appendix II: Free Application for Federal Student Aid, 2012-2013

or questions 83–92, if the answer is zero or the question does not apply, enter 0. Report whole dollar amounts with no cents	ur CONT	HICED	HOIII	Day
	_		_	_
<ol> <li>What was your parents' adjusted gross income for 2011? Adjusted gross income is on IRS Form 1040—line 37; 1040A—line 21; or 1040EZ—line 4.</li> </ol>	\$	Щ	L	
4. Enter your parents' income tax for 2011. Income tax amount is on IRS Form 1040—line 55; 1040A—line 35; or 1040EZ—line 10.	\$	Щ		I
5. Enter your parents' exemptions for 2011. Exemptions are on IRS Form 1040—line 6d or on Form 1040A—line 6d. For Form 1040EZ, see Notes page 2.				
uestions 86 and 87 ask about earnings (wages, salaries, tips, etc.) in 2011. Answer the questions whether or not a tax return was filed. This i rms, or on IRS Form 1040—lines 7 + 12 + 18 + Box 14 (Code A) of IRS Schedule K-1 (Form 1065); on 1040A—line 7; or on 1040EZ—line 1. I egative, do not include that I item in your calculation.				
5. How much did your father/stepfather earn from working in 2011?	\$	$\prod$		Ī
7. How much did your mother/stepmother earn from working in 2011?	\$			Ī
3. As of today, what is your parents' total current balance of cash, savings and checking accounts?	\$	ΠÎ	T	Ī
9. As of today, what is the net worth of your parents' investments, including real estate? <b>Don't include</b> the home in which	\$	ĦÎ	Ť	t
your parents live. Net worth means current value minus debt. See Notes page 2.  D. As of today, what is the net worth of your parents' current businesses and/or investment farms? Don't include a family	5	ተ	+	ŧ
farm or family business with 100 or fewer full-time or full-time equivalent employees. See Notes page 2.	ĽЦ		4	Т
11. Parents' 2011 Additional Financial Information (Enter the amounts for your parent[s].)	. [		$\top$	T
a. Education credits (American Opportunity, Hope or Lifetime Learning tax credits) from IRS Form 1040—line 49 or 1040A—line 31.	\$	<del> </del>	4	ļ
<ul> <li>b. Child support paid because of divorce or separation or as a result of a legal requirement. Don't include support for children in your parents' household, as reported in question 72.</li> </ul>	\$	ᆚ	4	1
<ul> <li>c. Your parents' taxable earnings from need-based employment programs, such as Federal Work-Study and need-based employment portions of fellowships and assistantships.</li> </ul>	\$	Щ		
d. Your parents' taxable student grant and scholarship aid reported to the IRS in your parents' adjusted gross income. Includes AmeriCorps benefits (awards, living allowances and interest accrual payments), as well as grant and scholarship portions of fellowships and assistantships.	\$	$\perp$	$\underline{\mathbb{L}}$	
e. Combat pay or special combat pay. Only enter the amount that was taxable and included in your parents' adjusted gross income. Do not enter untaxed combat pay.	\$	Щ		
f. Earnings from work under a cooperative education program offered by a college.	\$	ot		I
92. Parents' 2011 Untaxed Income (Enter the amounts for your parent[s].)			-	Т
a. Payments to tax-deferred pension and savings plans (paid directly or withheld from earnings), including, but not limited to, amounts reported on the W-2 forms in Boxes 12a through 12d, codes D, E, F, G, H and S.	\$			l
b. IRA deductions and payments to self-employed SEP, SIMPLE, Keogh and other qualified plans from IRS Form 1040—line 28 + line 32 or 1040A—line 17.	\$	Щ		
c. Child support received for any of your parents' children. <b>Don't include</b> foster care or adoption payments.	\$	$\prod$		Γ
d. Tax exempt interest income from IRS Form 1040—line 8b or 1040A—line 8b.	\$	TÏ	T	T
e. Untaxed portions of IRA distributions from IRS Form 1040—lines (15a minus 15b) or 1040A—lines (11a minus 11b). Exclude rollovers. If negative, enter a zero here.	\$	TÎ	Ť	T
f. Untaxed portions of pensions from IRS Form 1040—lines (16a minus 16b) or 1040A—lines (12a minus 12b). Exclude rollovers, if negative, enter a zero here.	\$	ΤÎ	T	Ì
g. Housing, food and other living allowances paid to members of the military, clergy and others (including cash payments and cash value of benefits). <b>Don't include</b> the value of on-base military housing or the value of a basic military allowance for housing.	١	卄	十	t
h, Veterans noneducation benefits, such as Disability, Death Pension, or Dependency & Indemnity Compensation (DIC) and/or VA	] ` ] .	┿	<u> </u>	T
Educational Work-Study allowances.  i. Other untaxed income not reported in items 92a through 92h, such as workers' compensation, disability, etc. Also include the first-	\$	<del> </del>	부	ļ
time homebuyer tax credit from IRS Form 1040—line 67. <b>Don't Include</b> student aid, earned income credit, additional child tax credit, welfare payments, untaxed Social Security benefits, Supplemental Security Income, Workforce Investment Act educational benefits, on-base military housing or a military housing allowance, combat pay, benefits from flexible spending arrangements	\$	ᆚ		

Page 58 GAO-13-64 529 Plans

<ol><li>How many people are Include:</li></ol>	in your hou	sehold?								
yourself (and your sp     your children, if your		oro those b	If a fish als common a	er bostorio	a habet 2012 and ha	20 2012	and .			
other people if they r support between July	now live with	you, you pi	rovide more tha					ore than half of	their	
4. How many people in y June 30, 2013? Always leads to a college degree	count yoursel	lf as a colleg							BAMBROOK I	
a 2010 or 2011, did you lark all that apply. Answeri ew name for Food Stamps.	ng these que	estions will	not reduce elig	ibility for	student aid or these	programs	Supplemental	Nutrition Assis	tance Program	(SNAP) is t
5. Supplemental Security Income (SSI)	96. Food Stamps		7. Free or Reduced Price Lunch	0	98. Temporary Ass for Needy Fam (TANF)		) Progra	l Supplemen ım for Wome hildren (WIC)		0
00. As of today, are you (	or your spor	use) a disl	ocated worker	See Note	es page 9.		Yes ()	No O 2	Don't know	O 3
44						EAECA :	formation			
tep Six (Stud									- 1 000 1 5	DAID IS
nter the six-digit federal annot get the code, writ										
nd out how to have mor										
1st FEDERAL SCHOOL COD	E	NAME OF						STATE		ING PLANS
01.a	OR	COLLEGE							101. b on cam	
		ADDRESS AND CITY						Ш	with pa off cam	~
ZND FEDERAL SCHOOL COD	Œ	NAME OF						STATE	09570	
01.c	OR	COLLEGE							101. d on cam with pa	
	_	AND CITY						ш	off cam	1000
3RD FEDERAL SCHOOL COD	E	NAME OF						STATE	E CONTROL OF THE	
01.e	OR	ADDRESS AND CITY						Ш	101.f on cam with pa	rent O
4ni FEDERAL SCHOOL COD	E	NAME OF [						STATE	off cam	
01.g	OR	COLLEGE							101. h on cam	Section 1
		ADDRESS AND CITY						ш	with pa off cam	_
		-						9	on com	pus O
itep Seven (S	tudent	and I	Parent):	Read, sig	n and date.					
f you are the student, by						102. D	ate this form w	ras completec	li.	
ind/or state student finar education, (2) are not in	default on	a federal	student loan	or have	made satisfactory	Ulandow Elect	ONTH DAY	, and the same of		
irrangements to repay it, nade satisfactory arrange								2012	or 201	3 🔾
ederal student loan and (! or the same period of tim	5) will not red	ceive a Fed	eral Pell Grant 1	rom more	than one college					
f you are the parent or		by signin	g this applicat	ion you a	gree, if asked, to	103. S	tudent (Sign be	elow)		
provide information that	will verify the	e accuracy	of your compl	eted form	. This information	1				
	nd that the S	Secretary of	of Education h	as the au	thority to verify		1000	91700 - 5150 - 52		
may include U.S. or state tertify that you understar		cument rel	ated to the fee	deral stud	ent aid programs	Parent	(A parent fron	n Step Four si	gn below.)	
nay include U.S. or state ertify that you understar nformation reported on ederal agencies. If you			ed that PIN to a	nyone els	e. If you purposely	2				
may include U.S. or state certify that you understar information reported on federal agencies. If you a electronically using a per person identified by the Pl	rsonal identi Nandhave r			,000, sent	to prison, or both.					
may include U.S. or state certify that you understar information reported on federal agencies. If you selectronically using a per person identified by the Pl	rsonal identi Nandhave r		fined up to \$20							
may include U.S. or state etertify that you understar information reported on ederal agencies. If you electronically using a pet person identified by the Pl give false or misleading int f you or your family paid a	rsonal identi N and have r formation, yo fee for some	ou may be to			Number (or 105)	7 00	LLEGE USE ON	ILY	FEDERAL SCH	HOOL CODE
may include U.S. or state certify that you understar information reported on 'ederal agencies. If you electronically using a per person identified by the Pl jive false or misleading in f you or your family paid a all out this form or to advise	rsonal identi N and have r formation, yo fee for some you on how t	ou may be to to fill it	104. Preparer's So		Number (or 105)	1000		omeless .	FEDERAL SCI	HOOL CODE
may include U.S. or state certify that you understar information reported on ederal agencies. If you electronically using a per person identified by the Pi jive false or misleading in f you or your family paid a all out this form or to advise out, that person must comp	rsonal identi N and have r formation, yo fee for some you on how t lete this part.	ou may be to to fill it	04. Preparer's So	cial Security	-	1	0/0 () + H		FEDERAL SCI	HOOL CODE
may include U.S. or state certify that you understar information reported on ederal agencies. If you electronically using a per person identified by the Pi jive false or misleading in f you or your family paid a all out this form or to advise out, that person must comp	rsonal identi N and have r formation, yo fee for some you on how t lete this part.	ou may be to to fill it		cial Security	-	1	0/0 O + H	omeless O 4	FEDERAL SCI	HOOL CODE
may include U.S. or state certify that you understar information reported on federal agencies. If you electronically using a per pieze for identified by the Pi give false or misleading in f you or your family paid a fillout this form or to advise out, that person must comp	rsonal identi N and have r formation, yo fee for some you on how t lete this part.	ou may be to to fill it	04. Preparer's So	cial Security	-	1	0/0 () + H	omeless O 4	FEDERAL SCI	HOOL CODE
may include U.S. or state certify that you understar information reported on federal agencies. If you in electronically using a per person identified by the Pi give false or misleading in if you or your family paid a fill out this form or to advise out, that person must comp Preparer's name, firm and ac	rsonal identi N and have r formation, yo fee for some you on how t lete this part.	ou may be to one to to fill it	04. Preparer's So	cial Security	104)	FA.	0/0 () + H	omeless O 4	FEDERAL SO	HOOL CODE

Page 59 GAO-13-64 529 Plans

#### Notes for question 52 (page 5)

Answer "Yes" if at any time since you turned age 13:

- You had no living parent (biological or adoptive), even if you are now adopted; or
- You were in foster care, even if you are no longer in foster care today; or
- You were a dependent or ward of the court, even if you are no longer a dependent or ward of the court today. For federal student aid purposes, someone who is incarcerated is not considered a ward of the court.

The financial aid administrator at your school may require you to provide proof that you were in foster care or a dependent or ward of the court.

#### Notes for questions 53 and 54 (page 5)

The definition of legal guardianship does not include your parents, even if they were appointed by a court to be your guardians. You are also not considered a legal guardian of yourself.

Answer "Yes" if you can provide a copy of a court's decision that as of today you are an emancipated minor or are in legal guardianship. Also answer "Yes" if you can provide a copy of a court's decision that you were an emancipated minor or were in legal guardianship immediately before you reached the age of being an adult in your state. The court must be located in your state of legal residence at the time the court's decision was issued.

Answer "No" if you are still a minor and the court decision is no longer in effect or the court decision was not in effect at the time you became an adult.

The financial aid administrator at your college may require you to provide proof that you were an emancipated minor or in legal guardianship.

#### Notes for questions 55-57 (page 5)

Answer "Yes" if you received a determination at any time on or after July 1, 2011, that you were an unaccompanied youth who was homeless or, for question 57, at risk of being homeless.

- "Homeless" means lacking fixed, regular and adequate housing. You
  may be homeless if you are living in shelters, parks, motels or cars, or
  are temporarily living with other people because you have nowhere
  else to go. Also, if you are living in any of these situations and fleeing
  an abusive parent you may be considered homeless even if your
  parent would provide support and a place to live.
- "Unaccompanied" means you are not living in the physical custody of your parent or guardian.
- "Youth" means you are 21 years of age or younger or you are still enrolled in high school as of the day you sign this application.

Answer "No" if you are not homeless or at risk of being homeless, or do not have a determination. You should contact your financial aid office for assistance if you do not have a determination but believe you are an unaccompanied youth who is homeless or are an unaccompanied youth providing for your own living expenses who is at risk of being homeless.

The financial aid administrator at your college may require you to provide a copy of the determination if you answered "Yes" to any of these questions.

### Notes for students unable to provide parental information on pages 6 and 7

Under very limited circumstances (for example, your parents are incarcerated; you have left home due to an abusive family environment; or you do not know where your parents are and are unable to contact them), you may be able to submit your FAFSA without parental information. If you are unable to provide parental information, skip Steps Four and Five, and go to Step Six. Once you submit your FAFSA without parental data, you must follow up with the financial aid office at the college you plan to attend, in order to complete your FAFSA.

Page 9

#### Notes for Step Four, questions 58-92 (pages 6 and 7)

Additional instructions about who is considered a parent on this form:

- If your parent is widowed or single, answer the questions about that parent.
- If your widowed parent is remarried as of today, answer the questions about that parent and your stepparent.
- If your parents are divorced or separated, answer the questions about
  the parent you lived with more during the past 12 months. (If you did
  not live with one parent more than the other, give answers about
  the parent who provided more financial support during the past 12
  months, or during the most recent year that you actually received
  support from a parent.) If this parent is remarried as of today, answer
  the questions about that parent and your stepparent.

### Notes for questions 82 (page 6) and 100 (page 8)

In general, a person may be considered a dislocated worker if he or she:

- is receiving unemployment benefits due to being laid off or losing a job and is unlikely to return to a previous occupation;
- · has been laid off or received a lay-off notice from a job;
- was self-employed but is now unemployed due to economic conditions or natural disaster; or
- is a displaced homemaker. A displaced homemaker is generally a
  person who previously provided unpaid services to the family (e.g., a
  stay-at-home mom or dad), is no longer supported by the husband or
  wife, is unemployed or underemployed, and is having trouble finding
  or upgrading employment.

If a person quits work, generally he or she is not considered a dislocated worker even if, for example, the person is receiving unemployment benefits.

Answer "Yes" to question 82 if your parent is a dislocated worker. Answer "Yes" to question 100 if you or your spouse is a dislocated worker.

Answer "No" to question 82 if your parent is not a dislocated worker.

Answer "No" to question 100 if neither you nor your spouse is a dislocated worker.

Answer "Don't know" to question 82 if you are not sure whether your parent is a dislocated worker. Answer "Don't know" to question 100 if you are not sure whether you or your spouse is a dislocated worker. You can contact your financial aid office for assistance in answering these questions.

The financial aid administrator at your college may require you to provide proof that your parent is a dislocated worker, if you answered "Yes" to question 82, or that you or your spouse is a dislocated worker, if you answered "Yes" to question 100.

### What is the FAFSA"?

#### Why fill out a FAFSA?

The Free Application for Federal Student Aid (FAFSA) is the first step in the financial aid process. You use the FAFSA to apply for federal student aid, such as grants, loans and work-study. In addition, most states and colleges use information from the FAFSA to award nonfederal aid.

#### Why all the questions?

The questions on the FAFSA are required to calculate your Expected Family Contribution (EFC). The EFC measures your family's financial strength and is used to determine your eligibility for federal student aid. Your state and the colleges you list may also use some of your responses. They will determine if you may be eligible for school or state aid, in addition to federal aid.

#### How do I find out what my Expected Family Contribution (EFC) is?

Your EFC will be listed on your Student Aid Report (SAR). Your SAR summarizes the information you submitted on your FAFSA. It is important to review your SAR to make sure all of your information is correct and complete. Make corrections or provide additional information, as necessary.

#### How much aid will I receive?

Using the information on your FAFSA and your EFC, the financial aid office at your college will determine the amount of aid you will receive. The college will use your EFC to prepare a financial aid package to help you meet your financial need. Financial need is the difference between your EFC and your college's cost of attendance (which can include living expenses), as determined by the college. If you or your family have unusual circumstances that should be taken into account, contact your college's financial aid office. Some examples of unusual circumstances are: unusual medical or dental expenses or a large change in income from last year to this year.

#### When will I receive the aid?

Any financial aid you are eligible to receive will be paid to you through your college. Typically, your college will first use the aid to pay tuition, fees and room and board (if provided by the college). Any remaining aid is paid to you for your other educational expenses. If you are eligible for a Federal Pell Grant, you may receive it from only one college for the same period of enrollment.

#### How can I have more colleges receive my FAFSA information?

If you are completing a paper FAFSA, you can only list four colleges in the school code step. You may add more colleges by doing one of the following:

- Use the Federal Student Aid PIN you will receive after your FAFSA has been processed and go to FAFSA on the Web at www.fafsa.gov. Click the "Start Here" button to log in and then select the "Make FAFSA Corrections" link.
- Use the Student Aid Report (SAR), which you will receive after your FAFSA is
  processed. Your Data Release Number (DRN) verifies your identity and will
  be listed on the first page of your SAR. You can call 1-800-4-FED-AID and
  provide your DRN to a customer service representative, who will add more
  school codes for you.
- Provide your DRN to the financial aid administrator at the college you want added, and he or she can add their school code to your FAFSA.

Note: Your FAFSA record can only list up to ten school codes. If there are ten school codes on your record, any new school codes that you add will replace one or more of the school codes listed.

#### Where can I receive more information on student aid?

The best place for information about student financial aid is the financial aid office at the college you plan to attend. The financial aid administrator can tell you about student aid available from your state, the college itself and other sources.

- You can also visit our web site www.studentaid.ed.gov.
- For information by phone you can call our Federal Student Aid Information Center at 1-800-4-FED-AID (1-800-433-3243). TTY users (for the hearing impaired) may call 1-800-730-8913.
- You can also check with your high school counselor, your state aid agency or your local library's reference section.

Information about other nonfederal assistance may be available from foundations, religious organizations, community organizations and civic groups, as well as organizations related to your field of interest, such as the American Medical Association or American Bar Association. Check with your parents' employers or unions to see if they award scholarships or have tuition payment plans.

### Information on the Privacy Act and use of your Social Security Number

We use the information that you provide on this form to determine if you are eligible to receive federal student financial aid and the amount that you are eligible to receive. Sections 483 and 484 of the Higher Education Act of 1965, as amended, give us the authority to ask you and your parents these questions, and to collect the Social Security Numbers of you and your parents. We use your Social Security Number to verify your identity and retrieve your records, and we may request your Social Security Number again for those purposes.

State and institutional student financial aid programs may also use the information that you provide on this form to determine if you are eligible to receive state and institutional aid and the need that you have for such aid. Therefore, we will disclose the information that you provide on this form to each institution you list in questions 101a - 101h, state agencies in your state of legal residence and the state agencies of the states in which the colleges that you list in questions 101a - 101h are located.

If you are applying solely for federal aid, you must answer all of the following questions that apply to you: 1-9, 14-16, 18, 21-23, 26, 28-29, 32-36, 38-58, 60-67, 69, 72-84, 86-100, 102-103. If you do not answer these questions, you will not receive federal aid.

Without your consent, we may disclose information that you provide to entities under a published "routine use." Under such a routine use, we may disclose information to third parties that we have authorized to assist us in administering the above programs; to other federal agencies under computer matching programs, such as those with the Internal Revenue Service, Social Security Administration, Selective Service System, Department of Homeland Security, Department of Justice and Veterans Affairs; to your parents or spouse; and to members of Congress if you ask them to help you with student aid questions.

If the federal government, the U.S. Department of Education, or an employee of the U.S. Department of Education is involved in litigation, we may send information to the Department of Justice, or a court or adjudicative body, if the disclosure is related to financial aid and certain conditions are met. In addition, we may send your information to a foreign, federal, state, or local enforcement agency if the information that you submitted indicates a violation or potential violation of law, for which that agency has jurisdiction for investigation or prosecution. Finally, we may send information regarding a claim that is determined to be valid and overdue to a consumer reporting agency. This information includes identifiers from the record; the amount, status and history of the claim; and the program under which the claim arose.

#### State Certification

By submitting this application, you are giving your state financial aid agency permission to verify any statement on this form and to obtain income tax information for all persons required to report income on this form.

#### The Paperwork Reduction Act of 1995

The Paperwork Reduction Act of 1995 says that no one is required to respond to a collection of information unless it displays a valid OMB control number, which for this form is 1845-0001. The time required to complete this form is estimated to be three hours, including time to review instructions, search data resources, gather the data needed, and complete and review the information collection. If you have comments about this estimate or suggestions for improving this form, please write to:

U.S. Department of Education, Washington, DC 20202-4700.

We may request additional information from you to process your application more efficiently. We will collect this additional information only as needed and on a voluntary basis.

Page 10

# Appendix III: GAO Contacts and Staff Acknowledgments

### **GAO Contacts**

Michelle Sager, Acting Director, Education, Workforce, and Income Security Issues, 202-512-6806 or sagerm@gao.gov.

### Staff Acknowledgments

In addition to the contact named above, Gretta Goodwin (Assistant Director), Amy Anderson, Rachel Beers, and Laura Henry contributed to all aspects of this report. Also making key contributions were Carl Barden, James Bennett, Nora Boretti, Jessica Botsford, Jason Bromberg, Alicia Cackley, Melinda Cordero, Patrick Dudley, Shannon Finnegan, Kim Frankena, Mark Glickman, David Lewis, Ashley McCall, John Mingus, Mark Ramage, MaryLynn Sergent, George Scott, Walter Vance, Kathleen van Gelder, and Michelle Loutoo Wilson.

(131126) Page 62 GAO-13-64 529 Plans

GAO's Mission	The Government Accountability Office, the audit, evaluation, and investigative arm of Congress, exists to support Congress in meeting its constitutional responsibilities and to help improve the performance and accountability of the federal government for the American people. GAO examines the use of public funds; evaluates federal programs and policies; and provides analyses, recommendations, and other assistance to help Congress make informed oversight, policy, and funding decisions. GAO's commitment to good government is reflected in its core values of accountability, integrity, and reliability.
Obtaining Copies of GAO Reports and Testimony	The fastest and easiest way to obtain copies of GAO documents at no cost is through GAO's website (http://www.gao.gov). Each weekday afternoon, GAO posts on its website newly released reports, testimony, and correspondence. To have GAO e-mail you a list of newly posted products, go to http://www.gao.gov and select "E-mail Updates."
Order by Phone	The price of each GAO publication reflects GAO's actual cost of production and distribution and depends on the number of pages in the publication and whether the publication is printed in color or black and white. Pricing and ordering information is posted on GAO's website, <a href="http://www.gao.gov/ordering.htm">http://www.gao.gov/ordering.htm</a> .
	Place orders by calling (202) 512-6000, toll free (866) 801-7077, or TDD (202) 512-2537.
	Orders may be paid for using American Express, Discover Card, MasterCard, Visa, check, or money order. Call for additional information.
Connect with GAO	Connect with GAO on Facebook, Flickr, Twitter, and YouTube. Subscribe to our RSS Feeds or E-mail Updates. Listen to our Podcasts. Visit GAO on the web at www.gao.gov.
To Report Fraud,	Contact:
Waste, and Abuse in Federal Programs	Website: http://www.gao.gov/fraudnet/fraudnet.htm E-mail: fraudnet@gao.gov Automated answering system: (800) 424-5454 or (202) 512-7470
Congressional Relations	Katherine Siggerud, Managing Director, siggerudk@gao.gov, (202) 512-4400, U.S. Government Accountability Office, 441 G Street NW, Room 7125, Washington, DC 20548
Public Affairs	Chuck Young, Managing Director, youngc1@gao.gov, (202) 512-4800 U.S. Government Accountability Office, 441 G Street NW, Room 7149 Washington, DC 20548

