

United States General Accounting Office

Report to the Chairman, Committee on Governmental Affairs, U.S. Senate

September 1994

PRECOLLEGE MATH AND SCIENCE EDUCATION

Department of Energy's Precollege Program Managed Ineffectively



GAO/HEHS-94-208

. **.** .

GAO

United States General Accounting Office Washington, D.C. 20548

Health, Education, and Human Services Division

B-251474

September 13, 1994

The Honorable John Glenn Chairman, Committee on Governmental Affairs United States Senate

Dear Mr. Chairman:

Our nation's ability to remain the economic world leader depends on its citizens' strong mathematics and science skills. Understandably, public policymakers and industrial leaders have expressed grave concern about precollege students in other industrialized countries significantly outperforming American students on recent international mathematics and science tests. In response to educational reform and competency concerns, former President Bush and the nation's governors developed six National Education Goals to be achieved by the year 2000.¹

152713

In recognition of the Department of Energy's world-class scientists, engineers, and technicians, as well as its state-of-the-art laboratories and research facilities, the Congress made mathematics and science education a major mission for the Department in fiscal year 1991. Consequently, Energy's precollege mathematics and science program budget has grown approximately 1,250 percent—from approximately \$2 million in fiscal year 1990 to approximately \$27 million in fiscal year 1993 (see app. I).

This report responds to your questions about how effectively Energy manages its precollege mathematics and science program. On the basis of discussions with your office, we agreed to determine (1) the appropriateness of Energy's precollege program implementation priorities, (2) the role of project evaluations in ensuring rational budget decisions, and (3) whether its precollege program helps achieve National Education Goal 5—"By the year 2000, U.S. students will be first in the world in mathematics and science achievement."

Background

Over the last 10 years, numerous reports have charged that many U.S. students complete high school scientifically and technologically illiterate.

¹In 1994, the Goals 2000: Educate America Act expanded the National Education Goals from six to eight. The goals address (1) school readiness; (2) school completion; (3) student achievement and citizenship; (4) teacher education and professional development; (5) mathematics and science achievement; (6) adult literacy; (7) safe, disciplined, and alcohol- and drug-free schools; and (8) parental participation. The National Education Goals were originally developed in 1989.

To remedy this perceived crisis in education, the Congress commathematics and science education responsibilities on the Deprenergy and 13 other federal agencies—in addition to the Depare Education and the National Science Foundation (NSF). To impremathematics and science education, the Federal Coordinating & Science, Engineering, and Technology (rCCSET) ³ Committee on and Human Resources (CEHR) was charged with coordinating these 16 agencies. FCCSET developed broad implementation price precollege education, including (1) standards for curriculum, the assessment; (2) curriculum, course, and instructional materials (3) systemic reform; and (4) teacher preparation and enhancempriorities were formalized in January 1993 as part of a 5-year stiplan.Energy's Precollege Mathematics and Science ProgramThe Department of Energy Science Education Enhancement Ad authorized Energy to undertake a wide range of precollege education-oriented community services; and participating in joi programs with schools, businesses, museums, and other comm partners. Energy manages its precollege program with a decent organizational structure: Energy's inte national laboratories an research facilities were grant the instibility to design and imple projects using the broad implementation priorities provided by designing projects, each Energy facility considered rccser's bro implementation priorities, as well as its individual areas of spec	educated matics and ted nievement ality precollege
Mathematics and Science Program authorized Energy to undertake a wide range of precollege edu training activities. Some of Energy's activities include making le equipment and staff to schools; allowing Energy employees to p education-oriented community services; and participating in joi programs with schools, businesses, museums, and other comm partners. Energy manages its precollege program with a decent organizational structure: Energy's nine national laboratories an research facilities were given the flexibility to design and imple projects using the broad implementation priorities provided by designing projects, each Energy facility considered FCCSET's broad	rtment of ment of ve ouncil for Education e efforts of ities for aching, and ent. These
and local needs. Although the projects vary, most emphasize ha experiences and fall within three implementation categories:	ation and ans of rovide nt nity alized 22 of its nent rccset. In ad alization
² Science, Engineering, and Mathematics Education, Congressional Research Service Is (Washington, D.C.: 1992), p. 1.	ıe Brief,

³In November 1993, President Clinton established by executive order a cabinet level National Science and Technology Council (NSTC) to coordinate science, space, and technology policies throughout the federal government. The establishment of NSTC consolidated the responsibilities previously carried out by a number of agencies, including FCCSET.

•	Teacher enhancement—These projects attempt to further the content
	knowledge, skills, and experiences of teachers already in the workforce.
	Teacher enhancement projects typically provide teachers with
	opportunities to (1) work on a variety of scientific and technical subjects
	as a member of an Energy laboratory research team, (2) train with
	mentors who assist them with in-school science experiments, or (3) obtain
	sophisticated computer training.

- <u>Student support</u>—These projects seek to reward students for outstanding achievement, afford them enrichment experiences, and furnish them with supplementary educational services such as tutoring and mentoring. Student support projects typically allow students opportunities to (1) participate in cutting-edge research at an Energy laboratory, (2) attend scientific lectures and demonstrations, and (3) study emerging topics such as environmental energy.
- Systemic reform—These projects aim to improve education by changing all aspects of an educational system. Systemic reform projects typically involve key education stakeholders—students, teachers, administrators, policymakers, and parents—in collaborative efforts to (1) create goals and standards for all students, (2) develop related curricula and instructional materials, and (3) provide professional development for teachers.

Results in Brief

Although Energy invested more than \$50 million in precollege education in fiscal years 1990-93, it did not effectively oversee or direct the program. For example, although research findings indicate that systemic reform may have the greatest potential to improve student learning, projects in this implementation category constituted the smallest share of Energy's precollege budget, about 11 percent. In contrast, Energy used about 70 percent of its precollege budget to finance teacher enhancement projects, even though research suggests that these projects may be ineffective at increasing student achievement.

To compound problems, Energy did not link budget decisions to project evaluation results. As a result, Energy had not evaluated almost half of its 17 most resource-intensive projects at the time of our review; for those projects with evaluation reports, all were inadequate. Nonetheless, Energy substantially increased funding for most of these projects—in one case by over 1,700 percent.

In addition, it is doubtful whether Energy's precollege program will help achieve National Education Goal 5. In this regard, Energy's projects typically do not focus on student achievement, which is central to

	achieving this goal. In fact, more than half of Energy's most resource-intensive projects did not directly include improving student achievement as an objective.
	During our review, Energy indicated recognition of the need to pay closer attention to managing its precollege program. To correct this situation, Energy recently drafted an agency-specific strategic plan. In addition, officials said they plan to restructure their program to ensure that all projects are evaluated and linked more clearly to National Education Goal 5.
Scope and Methodology	Our review of Energy's precollege mathematics and science program focused primarily on its 288 fiscal year 1992 projects. To accomplish our objectives, we conducted site visits at Energy's headquarters in Washington, D.C., and eight laboratories and research facilities in California, Illinois, New Mexico, Tennessee, and Utah, which administered the most resource-intensive precollege projects. ⁴ During these site visits, we interviewed laboratory personnel as well as school administrators, teachers, and students involved in the precollege program.
	To obtain an overview of the program, we collected general information on Energy's entire array of fiscal year 1992 precollege mathematics and science projects and reviewed the literature on the relationship between teacher quality and subsequent student achievement. For the 17 most resource-intensive projects, we collected and analyzed budget data for fiscal years 1990-93 (see app. III) and, when available, evaluation reports. Although constituting less than 6 percent of Energy's program portfolio, these 17 projects accounted for 50 percent (\$11 million) of total program dollars in fiscal year 1992. To determine whether the evaluation reports provided reliable information on project effectiveness, we also conducted a technical review of the nine project evaluation reports Energy officials submitted to our staff (see app. IV).
	We conducted our work between November 1992 and July 1994 in

accordance with generally accepted government auditing standards.

⁴To identify the most resource-intensive projects, we examined the extent to which both financial and personnel resources were used. We selected 16 projects with the largest budgets and 1 project that involved considerably more Energy personnel than other projects.

Focus on Teacher Enhancement Projects Is Questionable	Energy's decision to concentrate its precollege program resources on teacher enhancement projects, which account for more than two-thirds of the program budget, is a questionable implementation strategy. In an earlier report, we found no evidence that training programs to upgrade existing science and mathematics teachers' skills will improve teaching effectiveness. ⁶ In reviewing more recent studies, we found mixed results: in some instances, researchers found small yet statistically significant positive correlations between teacher knowledge and student achievement; in others, researchers failed to demonstrate any significant correlations. Conversely, current literature suggests that systemic reform measures, such as high-quality curriculum development, may hold the most promise for improving academic achievement and realizing the national math and science goals.
Precollege Program Heavily Weighted Toward Teacher Enhancement Projects	Both in budget dollars and project numbers, Energy devoted most of its precollege program resources to teacher enhancement projects during fiscal year 1992. Regarding the program budget, Energy spent about 70 percent (\$15.4 million) of all precollege program dollars to upgrade teachers' mathematics and science skills—45 percent exclusively for teacher enhancement and another 25 percent for teacher enhancement combined with a student support component. For the residual, about 19 percent (\$4.2 million) of Energy's precollege budget focused exclusively on student support; systemic reform efforts constituted just 11 percent (\$2.4 million). Regarding the total number of projects, 157 of 288 (55 percent) had a substantial teacher enhancement component, another 113 projects (39 percent) focused exclusively on student support, 14 projects (5 percent) involved systemic reform efforts, and 4 projects (1 percent) included activities that did not specifically involve teachers and students (see table 1).

ŝ.

⁵New Directions for Federal Programs to Aid Mathematics and Science Teaching (GAO/PEMD-84-5, Mar. 6, 1984).

Table 1: Precollege Program HeavilyWeighted Toward TeacherEnhancement Projects

	Fiscal year 1992			
Implementation priorities	Budget (in thousands)	Percent	Number	Percen
Teacher enhancement	\$9,911	45	100	3
Teacher enhancement and student support	5,524	25	57	
Student support	4,187	19	113	3'
Systemic reform	2,448	11	14	
Other ^a	95	b	4	
Total	\$22,165	100	288	10

^a"Other" includes activities that do not specifically involve students and teachers, such as efforts by Energy's staff to develop a catalog listing precollege physics projects.

^bLess than 1 percent.

No Strong Relationship Between Teacher Enhancement and Student Achievement

Research has failed to show conclusively a relationship between teacher enhancement and student achievement.⁶ We based our finding on the results of a 1984 GAO report and a review of recent studies that examined the effect of teacher quality on student achievement (see bibliography, p. 25). In our earlier report, we found no evidence that training programs to upgrade mathematics and science teachers' skills improved student achievement.⁷ That analysis was based first on an NSF study that compared the achievement of eighth and eleventh grade students whose teachers participated in NSF institutes to those who did not. The study showed that teacher participation in NSF institutes had a positive effect on eleventh grade students' science and mathematics achievement. However, institute participation did not have a statistically significant effect on eighth grade student achievement in either science or mathematics. Second, several general studies from the 1960s and 1970s as a group failed to show a consistent relationship between teacher knowledge and student achievement.

More recent studies have also failed to demonstrate a strong relationship between teacher enhancement/knowledge and student achievement. Two of the most prominent studies conducted between 1984 and 1994 that examined this relationship reported mixed results:

1

⁶Although research in this area has been limited, the studies we identified continue to be cited in current research, and the findings remain unchallenged.

⁷New Directions for Federal Programs to Aid Mathematics and Science Teaching.

- A 1992 NSF study, which analyzed teacher transcript and student test data from the National Education Longitudinal Study of 1988 (NELS:88),⁸ showed a statistically significant relationship between eighth grade students' mathematics achievement and their teachers' preparation.⁹ Specifically, students whose teachers had majored in mathematics performed slightly better than those whose teachers had majored in education only. However, no statistically significant relationship existed for science.
- A 1994 Chicago Academy of Sciences study, which analyzed the effect of teachers' participation in 4-week summer science workshops, reported a small, but statistically significant, increase in the level of science achievement for seventh grade students of participants.¹⁰ For these students, the average science achievement score increased from 47.1 to 49.6. However, no statistically significant change occurred for either sixth or eighth grade science students.

At least four explanations for the weak relationship between teachers' knowledge or participation in training programs and student achievement exist. First, most training programs generally involve one-time, relatively short events with little or no follow-up. For example, a single 4- to 8-week summer research experience probably would not produce a dramatic change in a teacher's effectiveness. Second, teacher training programs are subject to self-selection bias; that is, in-service training often attracts exemplary or highly motivated teachers. Exposing such teachers to short-term workshop training may not significantly add to their teaching effectiveness. Third, the most knowledgeable teachers may not be the best teachers. Other factors besides teacher knowledge—such as enthusiasm, confidence, and organization of class time—may determine student achievement. Fourth, some researchers suggest that current student assessments inadequately measure the higher order, problem-solving skills, which could be affected by teacher training and knowledge.

⁸NELS:88 is a nationally representative sample of 26,435 eighth-grade students clustered within 1,052 schools.

⁹Senta Raizen and Theodore Britton, "Science and Mathematics Teachers," <u>Indicators of Science and</u> <u>Mathematics Education in 1992</u>, National Science Foundation (Washington, D.C.: 1993), pp. 85-113.

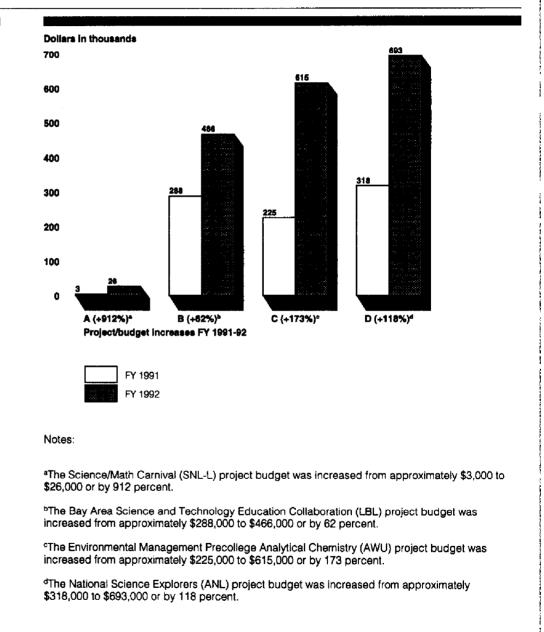
¹⁰Jon D. Miller, Enriching Middle School Science: A Final Evaluation of the 1991-92 Columbia College Workshops Utilizing an Innovative Approach to the Teaching of Science. Chicago Academy of Sciences (NSF grant TPE 89-55128), (Chicago: 1994), pp. 30-31.

Systemic Reform Considered Promising Approach for Increasing Student Achievement	Energy has implemented few systemic reform projects, even though current educational literature suggests systemic reform may have the greatest potential for improving student learning. ¹¹ Systemic reform is promising because it (1) attempts to stimulate change in many or all components of the educational system simultaneously; (2) establishes clear standards for what students should know and be able to do; and (3) involves key educational stakeholders—students, teachers, administrators, teacher educators, textbook publishers, policymakers, and parents—at all levels of the education system—national, state, district, and school.		
	Under systemic reform, teacher training ideally takes place in an environment that supports new curricula or teaching techniques learned during training. However, many educators believe that retraining individual teachers will have little measurable impact on student achievement if the education system is not prepared to absorb improvements. For example, although teacher enhancement programs may provide teachers the knowledge, skills, and enthusiasm essential to implement new curricula, teachers can rarely implement and sustain a new program if their school support systems and attitudes of administrators, colleagues, and parents have not changed.		
Additional Program Diversity Could Reduce Program Risk	Given the evidence cited, Energy's heavy investment in teacher enhancement projects substantially increases its risk of not improving student achievement in mathematics and science. However, Energy could reduce this risk by changing its mix of projects to balance the program, much like financial advisers do by diversifying investment portfolios. In managing uncertainty, financial advisers minimize the risk of loss by acquiring a variety of investment vehicles; thus, good returns from one investment counterbalance poor returns from another. Building on this analogy, Energy could view its precollege program as a collection of investment vehicles assembled to meet an investment goal—improved student achievement in mathematics and science. Thus, given the uncertainty of its projects' educational payoffs, a more diverse program portfolio would enhance the likelihood of Energy's achieving its program goal.		
	To address these concerns, Energy developed a strategic plan, which identifies agency-specific precollege goals and objectives in March 1994.		

¹¹Much of this literature is cited in Marshall Smith and Jennifer O'Day, "Systemic School Reform," <u>Politics of Education Association Yearbook</u>, (1990), pp. 233-267.

	Energy envisions using the strategic plan, which should be in place by November 1994, to help it create a program strategy that supports the best mix of projects and minimizes risk. In addition, Energy plans to look at the feasibility of eliminating projects that do not support its strategic plan and restructuring all teacher enhancement projects to include systemic reform elements, such as follow-up support beginning in fiscal year 1995.
Budget Decisions Not Linked to Project Evaluations	Energy did not link budget decisions to project evaluations. Until recently, Energy neither required project evaluations nor ensured their adequacy when its research facilities conducted them. For example, Energy elected not to evaluate eight of its 17 most resource-intensive projects. When conducted, evaluations were of poor quality. For instance, all projects with evaluations contained discrediting technical flaws—such as insufficient sample sizes, the absence of statistical tests, and insufficient supporting data—that potentially invalidated any evaluation findings (see app. IV).
	Energy's limited use of program evaluation reflected its management priorities. According to Energy officials, the Department did not emphasize effectiveness evaluations because program expansion was its primary objective. These officials also said that Energy lacked the capacity—staff, funds, and expertise—to design and monitor evaluations for such a vast array of projects. Consequently, in the absence of sufficient evaluation results, Energy substantially increased project budgets on the basis of self-reported data, such as customer satisfaction surveys, or anecdotal data such as participant testimonials, requests to participate in particular projects, or other popularity indicators. Consider the following examples:

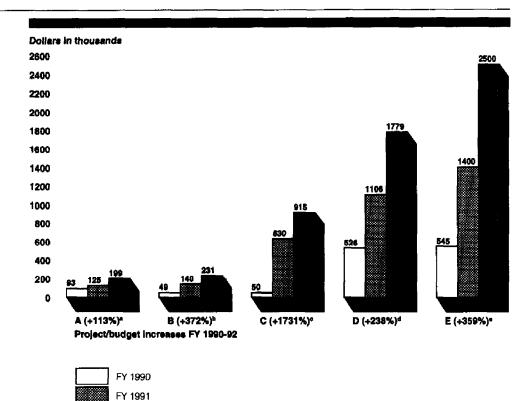
• Energy increased the budgets for four projects with no evaluations, with increases ranging from 62 to 912 percent from fiscal year 1991 to 1992 (see fig. 1).¹²



¹²Projects shown in figure 1 began in fiscal year 1991.



• Energy increased the budgets for five projects with inadequate evaluations, with increases ranging from 113 to 1,731 percent from fiscal year 1990 to 1992 (see fig. 2).



Substantially Despite inadequate Evaluations

Figure 2: Project Budgets Increased

FY 1992

Notes:

^aThe Environmental Education Outreach for Minorities (BNL) project budget was increased from approximately \$93,000 to \$199,000 or by 113 percent.

^bThe Teacher Research Associates (ORISE) project budget was increased from approximately \$49,000 to \$231,000 or by 372 percent.

^cThe OPTIONS (PNL) project budget was increased from approximately \$50,000 to \$915,000 or by 1,731 percent.

^dThe Teacher Research Associates (AWU) project budget was increased from approximately \$526,000 to \$1,779,000 or by 238 percent.

*The Science Advisors (SNL-A) project budget was increased from approximately \$545,000 to \$2,500,000 or by 359 percent.

	On the basis of our findings, Energy needs to change the way it views the relationship between project implementation and evaluation. Energy should view program evaluation as an integral part of program management; rather than perceiving the two as mutually exclusive. Because quality program evaluation is expensive, Energy must accept the unavoidable trade-off that it must fund fewer projects with stronger evaluation components.
	To address its program evaluation shortcomings, Energy began a partnership with the National Center for Improving Science Education to jointly develop a system for ongoing evaluation of its precollege program in May 1992. In addition, Energy established an evaluation guidance committee responsible for developing a long-range implementation plan for project evaluation. Energy officials also said that beginning in fiscal year 1995, the Department will require each precollege project to have an evaluation component as a prerequisite for funding.
Program Unlikely to Contribute to Achieving National Education Goal 5	Energy has greatly diminished the prospect of its program's helping to achieve National Education Goal 5—making American students first in the world in mathematics and science—by not emphasizing student achievement. Although it is the essence of Goal 5, increasing student achievement is the key objective in only 7 of the 17 most resource-intensive program projects. The remaining 10 projects generally seek to improve students' attitudes toward mathematics and science and motivate them to eventually pursue science careers by improving their perceptions of scientists.
	Moreover, Energy's evaluation process did not focus on student achievement: only one of the nine projects that were evaluated tried to measure student achievement. In fact, Energy's projects are seldom clearly linked to National Education Goal 5. For example, two of seven program managers we interviewed were unfamiliar with the National Education Goals. In addition, none of the program managers could demonstrate how their projects helped improve student achievement. Generally, these managers told us their projects aim to increase mathematics and science literacy and promote science as a career, not improve student achievement.
Conclusion	In the early 1990s, Energy did not effectively manage its precollege mathematics and science program. First, the Department jeopardized the program's success by not using a risk management strategy to administer

1

	the program's projects. Second, Energy forfeited an invaluable management tool by taking a lax approach to program evaluation. Third, Energy greatly reduced its probability of helping achieve National Education Goal 5 by implementing a variety of projects that did not clearly seek to improve student achievement.
	In response to concerns raised during our review, Energy officials announced plans to undertake several initiatives to substantially improve this program's management and evaluation functions. These initiatives constitute an important step toward effective program management. However, the depth of executive support for these initiatives and their subsequent staying power were uncertain at the time our review was completed. If ongoing changes in Energy's management philosophy are fully implemented, needed program improvements could ultimately result.
Recommendations to the Secretary of Energy	In continuing the Department's efforts to improve management of the precollege mathematics and science education program, we recommend that the Secretary of Energy strengthen its management role. Specifically, the Secretary should
	 place greater emphasis on balancing the program by increasing the proportion of systemic reform projects; strengthen its evaluation component so that it serves as a basis for (1) improving projects; (2) making informed budget decisions about terminating, retaining, and expanding projects; and (3) measuring gains in student achievement; and restructure or discontinue all projects that do not clearly support National Education Goal 5—increasing students' mathematics and science achievement.

Department of Energy officials who reviewed a draft of this report generally agreed with our findings. As requested, unless you publicly announce its contents earlier, we plan no further distribution of this report until 30 days from its issue date. At that time, we will send copies of this report to the appropriate House and Senate Committees, the Secretary of Energy, and other interested parties. If you or your staff have any questions about this report, please call me on (202) 512-7014 or Cornelia Blanchette, Associate Director, on (202) 512-8403. The major contributors to this report are listed in appendix V.

Sincerely yours,

Linda M. Morra

Linda G. Morra Director, Education and Employment Issues

GAO/HEHS-94-208 Precollege Math and Science Education

Contents

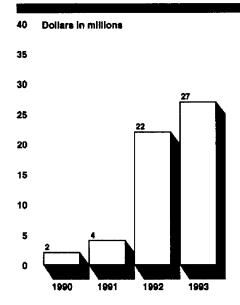
Letter	1
Appendix I Precollege Program Budget Increased Significantly (Fiscal Years 1990-93)	18
Appendix II Overview of 17 Most Resource-Intensive Projects (Fiscal Year 1992)	19
Appendix III Percent Change in Budget for Energy's 17 Most Resource-Intensive Projects (Fiscal Years 1990-93)	21
Appendix IV Evaluation Report Results for Nine Projects With Evaluations	23
Appendix V Major Contributors to This Report	24

Bibliography		25
Table	Table 1: Precollege Program Heavily Weighted Toward Teacher Enhancement Projects	6
Figures	Figure 1: Project Budgets Increased Substantially Without Evaluations	10
	Figure 2: Project Budgets Increased Substantially Despite Inadequate Evaluations	11

Abbreviations

Ames Laboratory
Argonne National Laboratory
Associated Western Universities
Brookhaven National Laboratory
Federal Coordinating Council for Science, Engineering, and
Technology
Committee on Education and Human Resources
Los Alamos National Laboratory
Lawrence Berkeley Laboratory
Lawrence Livermore National Laboratory
National Science Foundation
Oak Ridge Institute for Science and Education
Oak Ridge National Laboratory
Pacific Northwest Laboratory
Sandia National Laboratory-Albuquerque
Sandia National Laboratory-Livermore

Precollege Program Budget Increased Significantly (Fiscal Years 1990-93)



Note: Actual budget totals shown for fiscal years 1990-92. Appropriated budget totals shown for fiscal year 1993.

Overview of 17 Most Resource-Intensive Projects (Fiscal Year 1992)

Energy facility	Project name	Project objective	Fiscal year 1992 budget	Implementation priority
Projects with no evalua	tion (eight projects)			
Ames Laboratory (lowa)	Adventures in Supercomputing	Introduce teachers to the use of high-performance computers in mathematics and science instruction.	\$315,888	Teacher enhancement
Argonne National Laboratory (Illinois)	National Science Explorers	Provide teachers with science videos, instructional guides, and training workshops to improve science teaching.	693,000	Teacher enhancement
Associated Western Universities (Utah)	Environmental Management Precollege Analytical Chemistry	Provide students with an opportunity to take a college-level analytical chemistry course.	615,014	Teacher enhancement and student support
Lawrence Berkeley Laboratory (California)	Bay Area Science & Technology Education Collaboration	Provide hands-on activities, curriculum development, instructional materials, and training districtwide to enhance classroom teaching and learning of science, mathematics, and technology.	466,000	Systemic reform
Oak Ridge Institute for Science and Education (Tennessee)	Science & Mathematics Action for Revitalized Teaching	Provide teachers and students with research opportunities, instructional materials, and technical support to increase the effectiveness of mathematics and science education districtwide.	244,000	Systemic reform
Oak Ridge National Laboratory (Tennessee)	Adventures in Supercomputing	Provide teachers and students with access to and training on high-performance computers to improve mathematics and science instruction.	398,000	Teacher enhancement and student support
Oak Ridge National Laboratory (Tennessee)	Preparation & Enhancement	Provide teachers with summer research opportunities and training to improve mathematics and science instruction.	260,000	Teacher enhancemen
Sandia National Laboratory-Livermore (California)	Science/Math Carnival	Provide scientific demonstrations to improve mathematics and science teaching.	26,306	Teacher enhancemen
Subtotal			\$3,018,208	

(continued)

Appendix II Overview of 17 Most Resource-Intensive Projects (Fiscal Year 1992)

Energy facility	Project name	Project objective	Fiscal year 1992 budget	Implementation priority
Projects with evaluation	on (nine projects)			
Argonne National Laboratory (Illinois)	Chicago Science Explorers	Provide teachers and students with hands-on activities, field trips, and videos to improve science instruction and learning.	\$531,000	Teacher enhancement and student support
Associated Western Universities (Utah)	Teacher Research Associates	Provide summer research opportunities to teachers.	1,779,269	Teacher enhancement
Brookhaven National Laboratory (New York)	Environmental Education Outreach for Minorities	Provide students with an opportunity to take a college-level environmental science course.	199,211	Student support
Brookhaven National Laboratory (New York)	Northeast Consortium for Minorities	Provide students with an opportunity to take college-level science courses.	229,381	Student support
Los Alamos National Laboratory (New Mexico)	Students Watching Over Our Planet Earth	Provide materials, teacher training, and student instruction on environmental concerns.	1,016,900	Teacher enhancement and student support
Lawrence Livermore National Laboratory (California)	National Education Supercomputer Program	Provide access to and training on high-performance computers to students and teachers.	726,000	Teacher enhancement and student support
Oak Ridge Institute for Science and Education (Tennessee)	Teacher Research Associates	Provide summer research opportunities for teachers.	230,600	Teacher enhancement
Pacific Northwest Laboratory (Washington)	OPTIONS in Science	Provide students with high-quality mathematics and science education by enhancing teachers' instructional strategies and ability to develop curriculum through a statewide systemic reform effort.	915,370	Systemic reform
Sandia National Laboratory- Albuquerque (New Mexico)	Science Advisors	Provide a scientist in the school who offers technical assistance to teachers and students and participates in activities to support science (i.e., science fairs).	2,500,000	Teacher enhancement and student support
Subtotal			\$8,127,731	· · · · · · · · · · · · · · · · · · ·
Total			\$11,145,939	

Percent Change in Budget for Energy's 17 Most Resource-Intensive Projects (Fiscal Years 1990-93)

	Project name	Fiscal year 1990 Budget	Fiscal year 1991		Fiscal year 1992		Fiscal year 1993	
Energy facility			Budget	Percent change	Budget	Percent change	Budget	Percent
Projects with no evalua	· · · · · · · · · · · · · · · · · · ·							
Ames Laboratory (Iowa)	Adventures in Supercomputing				\$315,888	N/A	\$650,000	106
Argonne National Laboratory (Illinois)	National Science Explorers		\$318,000	N/A	693,000	118	507,000	- 27
Associated Western Universities (Utah)	Environmental Management Precollege Analytical Chemistry		225,117	N/A	615,014	173	601,870	- 2
Lawrence Berkeley Laboratory (California)	Bay Area Science & Technology Education Collaboration		288,300	N/A	466,000	62	515,000	
Oak Ridge Institute for Science and Education (Tennessee)	Science & Mathematics Action for Revitalized Teaching	24,100	279,100	1,058	244,000	- 13	260,000	7
Oak Ridge National Laboratory (Tennessee)	Adventures in Supercomputing				398,000	N/A	920,000	131
Oak Ridge National Laboratory (Tennessee)	Teacher Preparation & Enhancement				260,000	N/A	260,000	N/A
Sandia National Laboratory - Livermore (California)	Science/Math Carnival		2,600	N/A	26,306	912	29.000	
Subtotal		\$24,100	\$1,113,117	4,519	\$3,018,208	171	\$3,742,870	24

(continued)

Appendix III Percent Change in Budget for Energy's 17 Most Resource-Intensive Projects (Fiscal Years 1990-93)

		Fiscal Vear	Fiscal year 1991		Fiscal year	1992	Fiscal year 1993		
Energy facility	Project name	1990 Budget	Budget	Percent change	Budget	Percent change	Budget	Percent	
Projects with evaluation									
Argonne National Laboratory (Chicago)	Chicago Science Explorers	\$613,000	\$570,000	- 7	\$531,000	- 7	\$750,000	41	
Associated Western Universities (Utah)	Teacher Research Associates	525,791	1,105,519	110	1,779,269	61	1,731,326	- 3	
Brookhaven National Laboratory (New York)	Environmental Education Outreach for Minorities	93,351	125,358	34	199,211	5 9	168,500	- 15	
Brookhaven National Laboratory (New York)	Northeast Consortium for Minorities		122,503	N/A	229,381	87	249,700	ç	
Los Alamos National Laboratory (New Mexico)	Students Watching Over Our Planet Earth	85,000	750,000	782	1,016,900	36	289,000	- 72	
Lawrence Livermore National Laboratory (California)	National Education Supercomputer	l	340,000	N/A	726,000	114	403,000	- 45	
Oak Ridge Institute for Science and Education (Tennessee)	Teacher Research Associates	48,900	139,700	186	230,600	65	193,000	- 16	
Pacific Northwest Laboratory (Washington)	OPTIONS in Science	50,000	629,762	1,160	915,370	45	374,033	- 5{	
Sandia National Laboratory - Albuquerque (New	Science Advisors								
Mexico)		545,000	1,400,000	157	2,500,000	79	2,200,000	- 12	
Subtotal		\$1,961,042	\$5,182,842	164	\$8,127,731	57	6,358,559	- 21	
Total		\$1,985,142	\$6,295,959	217	\$11,145,939	77	\$10,101,429	- {	

Note: N/A represents not applicable.

Evaluation Report Results for Nine Projects With Evaluations

Energy facility/project		т	Number of reported findings		GAO conclusion		
	Fiscal year 1992 budget	No supporting data	No statistical tests	Insufficient sample sizes	Strong	Weak	Adequate report?
ANL: Chicago Science Explorers	\$ 531,000	1	· · · · · · · · · · · · · · · · · · ·	~	0	3	no
AWU: Teacher Research	1,779,269		~		0	5	no
BNL: Environmental Education Outreach for Minorities	199,211	1	-	-	0	4	no
BNL: Northeast Consortium for Minorities	229,381	1			0	1	no
LANL: Students Watching Over Planet Earth	1,016,900			1	2	1	no
LLNL: National Education Supercomputer Program	726,000	1			0	1	no
ORISE: Teacher Research Associates	230,600		1	<u></u>	0	5	no
PNL: OPTIONS in Science	915,370				0	2	no
SNL-A: Science Advisors	\$2,500,000				1	8	no

Criteria

To assess the adequacy of Energy's project evaluations, we reviewed evaluation reports submitted for nine projects. The purpose of our review was to determine the extent to which the reports provided accurate and adequate information about each project. For each report, we identified findings about the effects of the project on (1) teaching skills in science and mathematics, (2) teacher comfort with teaching science and mathematics, (3) teacher attitudes toward science and mathematics, (4) teacher knowledge of science and mathematics, (5) use of nonlecture methods, (6) student mathematics and science skills, (7) student attitudes toward science and mathematics, and (8) student knowledge of science and mathematics.

We classified each report finding as strong or weak based on the strength of the evaluation methodology. We considered a finding to be strong if (1) supporting data were presented in the evaluation report and (2) when appropriate, a statistical significance test was done with at least 30 cases using a significance level of .05. Strong findings may have contained positive or negative conclusions about a project. We based our classifications solely on the evaluation reports. We considered an evaluation report to be adequate if it contained only strong findings.

*While nonparametric tests may be used with sample sizes smaller than 30, we found no evidence that such tests were used.

Appendix V Major Contributors to This Report

Wayne B. Upshaw, Assistant Director Valerie Giles-Reynolds, Assignment Manager, (313) 256-8000 Lemuel Jackson, Evaluator-in-Charge Ella Cleveland Joel Grossman Revae E. Steinman Yelena K. Thompson

Bibliography

Begle, Edward. <u>Teacher Knowledge and Student Achievement in Algebra</u>. School Mathematics Study Group. (Palo Alto, Calif.:1972).

Darling-Hammond, Linda. "Enlarging the Knowledge Base—Are Our Teachers Ready To Teach?" National Council for Accreditation of Teacher Education, 1991.

Darling-Hammond, Linda, and Lisa Hudson. Indicators for Monitoring Mathematics and Science Education: A Sourcebook. ed. Shavelson, McDonnell, and Oakes. RAND and the National Science Foundation, 1989.

Druva, Cynthia A., and Ronald D. Anderson, "Science Teacher Characteristics by Teacher Behavior and by Student Outcome: A Meta-Analysis of Research." Journal of Research in Science Teaching, Vol. 20, No. 5 (1983), pp. 467-479.

Fitzsimmons, Stephen J. A Study of NSF Teacher Enhancement Program (TEP) Participants and Principal Investigators: 1984-1989 (DRAFT) Vol. I: Summary Report. Abt Associates, Inc. for the National Science Foundation. Cambridge, Mass.: 1993.

Juster, Thomas, F. Precollege Science and Mathematics Teachers: Monitoring Supply, Demand and Quality. National Research Council, Committee on National Statistics, Commission on Behavioral and Social Sciences and Education, 1990.

Lawrenz, Frances. "The Relationship Between Science Teacher Characteristics and Student Achievement and Attitude," Journal of Research in Science Teaching, Vol. 12, No. 4 (1975), pp. 433-37.

McKinney, Kay. Improving Math and Science Teaching. U.S. Department of Education, Office of Educational Research and Improvement. Washington, D.C.: 1992.

Miller, Jon. Enriching Middle School Science: A Final Evaluation of the 1991-92 Columbia College Workshops Utilizing an Innovative Approach to the Teaching of Science. Chicago Academy of Sciences. Chicago: 1994.

Murnane, Richard J., and Senta A. Raizen, <u>Improving Indicators of the</u> <u>Quality of Science and Mathematics Education in Grades K-12</u>. National Research Council, Committee on Indicators of Precollege Science and Mathematics Education, Commission on Behavioral and Social Sciences and Education, 1988.

Raizen, Senta, and Theodore Britton, "Science and Mathematics Teachers," <u>Indicators of Science and Mathematics Education—1992</u>. National Science Foundation. (NSF 93-95). Washington, D.C.: 1993.

Rothman, Arthur I. "Teacher Characteristics and Student Learning," Journal of Research in Science Teaching, Vol. 6 (1969), pp. 340-48.

Smith, Marshall, S., and Jennifer O'Day, "Systemic School Reform." Politics of Education Association Yearbook, 1990, pp. 233-267.

U.S. General Accounting Office. <u>New Directions for Federal Programs to</u> <u>Aid Mathematics and Science Teaching</u>, GAO/PEMD-84-5. Washington, D.C.: 1984.

U.S. General Accounting Office. Systemwide Education Reform: Federal Leadership Could Facilitate District-Level Efforts, GAO/HRD-93-97. Washington, D.C.: 1993.

Ordering Information

The first copy of each GAO report and testimony is free. Additional copies are \$2 each. Orders should be sent to the following address, accompanied by a check or money order made out to the Superintendent of Documents, when necessary. Orders for 100 or more copies to be mailed to a single address are discounted 25 percent.

Orders by mail:

U.S. General Accounting Office P.O. Box 6015 Gaithersburg, MD 20884-6015

or visit:

Room 1100 700 4th St. NW (corner of 4th and G Sts. NW) U.S. General Accounting Office Washington, DC

Orders may also be placed by calling (202) 512-6000 or by using fax number (301) 258-4066.

Each day, GAO issues a list of newly available reports and testimony. To receive facsimile copies of the daily list or any list from the past 30 days, please call (301) 258-4097 using a touchtone phone. A recorded menu will provide information on how to obtain these lists. United States General Accounting Office Washington, D.C. 20548-0001

Official Business Penalty for Private Use **\$300**

Address Correction Requested

Bulk Mail Postage & Fees Paid GAO Permit No. G100

