November 1988

IMMIGRATION REFORM

Status of Implementi Employer Sanctions After Second Year 5



About Our New Cover...

The new color of our report covers represents the latest step in GAO's efforts to improve the presentation of our reports.

United States General Accounting Office Washington, D.C. 20548

Comptroller General of the United States

B-125051

November 15, 1988

The President of the Senate and the Speaker of the House of Representatives

This is the second of three annual GAO reports required by Section 101(a) of the Immigration Reform and Control Act of 1986. The act prohibits employers from knowingly hiring unauthorized workers. Noncompliance can result in penalties (sanctions).

The act requires us to review the implementation and enforcement of employer sanctions for the purpose of determining if such provisions (1) have been carried out satisfactorily, (2) have caused a pattern of discrimination against U.S. citizens or other eligible workers, and (3) have caused an unnecessary regulatory burden on employers. Since the act has not yet been fully implemented, this report presents information on actions to date. In addition, we discuss several methodological problems that may preclude us from making conclusive determinations on these matters in our next report.

Copies of this report are being sent to the Attorney General; the Secretary, Department of Labor; the Chairman, Equal Employment Opportunity Commission; the Chairman, U.S. Commission on Civil Rights; the Director, Office of Management and Budget; and other interested parties.

This report was prepared under the direction of Arnold P. Jones, Senior Associate Director. Other major contributors are listed in appendix V.

ales A. Bowsker

Charles A. Bowsher Comptroller General of the United States

Executive Summary

Purpose	Congress passed a law in 1986 to penalize employers who hire any alien not authorized to work. The law requires GAO to issue three annual reports to Congress on its implementation and establishes procedures for Congress to repeal provisions of the law if GAO's third report finds a "widespread pattern" of discrimination caused "solely" by the law. This is the second report. (See pp. 10 and 16.)
Background	In recent years the Immigration and Naturalization Service (INS) has been arresting aliens who were working in the country illegally. How- ever, federal law did not provide penalties for employers who know- ingly hired unauthorized aliens. (See p. 10.)
	The Immigration Reform and Control Act of 1986 (1) contains civil and criminal penalties for employers of unauthorized aliens and (2) requires all employers in the Nation to complete an employment eligibility verification form (1-9) for each new employee. The law authorizes INS and Department of Labor officials to inspect 1-9s. (See p. 11.)
	Because of concern that employers—to avoid being sanctioned—would not hire "foreign-looking or -sounding" U.S. citizens or legal aliens, Con- gress added a provision prohibiting employers with four or more employees from discriminating on the basis of a person's national origin or citizenship status. (See p. 12.)
	The law requires that each of GAO's annual reports review the implemen- tation and enforcement of the employer sanctions law for the purpose of determining whether (1) the law has been carried out satisfactorily, (2) a pattern of discrimination has resulted against authorized workers, and (3) an unnecessary regulatory burden has been created for employ- ers. Congress also asked GAO to determine if the antidiscrimination pro- vision creates an unreasonable burden for employers.
	During the second year GAO (1) reviewed federal agencies' implementa- tion of the law, (2) reviewed discrimination complaints filed with fed- eral agencies as well as data from state agencies and groups representing aliens, and (3) surveyed employers to obtain their views on the law's effects. Survey results were used to approximate the employer population but have certain limitations. (See pp. 16 and 83.)

Results in Brief	The general approach INS used during the second year to continue edu- cating employers while increasing enforcement is satisfactory. INS could, however, improve its efforts to determine employer compliance.		
	The second-year data show the following:		
• • •	Some employers did not understand the law's antidiscrimination provi- sion, and the provision has not resulted in an unreasonable burden on employers. About one of every six employers in GAO's survey who were aware of the law may have begun or increased the practice of (1) asking only foreign-looking persons for work authorization documents or (2) hiring only U.S. citizens. But this does not establish that the law has caused a pattern of discrimination because the survey responses do not ade- quately tell why employers may have taken these actions nor the number of authorized workers that may have been affected. This infor- mation does, however, indicate a need for more public education and further investigation. The number of discrimination charges filed, to date, does not establish a pattern of discrimination. Information is insufficient to determine if the employer sanction provi- sion has caused an unnecessary regulatory burden on employers.		
Principal Findings			
Employer Education Needs to Continue	During the second year INS continued to educate employers while increasing enforcement. On the basis of the employer survey, GAO esti- mates that about 22 percent were not aware the law was passed. For those aware of the law, as many as 20 percent did not clearly under- stand the law's major provisions. (See pp. 22 and 46.)		
Enforcement Actions	Consistent with the law, INS has phased in its enforcement activities. The number of employer violations for employing unauthorized aliens was 452 and about 4,700 for not completing 1-9s, as of September 1, 1988. GAO's survey estimates show that about half of the 1.9 million employers who were aware of the law and hired at least 1 employee had not completed all the required 1-9s. (See pp. 26 and 27.)		

Opportunities to Improve Enforcement	GAO also identified three areas where INS and/or Labor could improve their methods for determining employer compliance with the 1-9 requirement.		
	 Although unauthorized aliens' use of counterfeit documents could undermine the law's success, INS does not systematically analyze data on their use. On the basis of GAO's analysis of INS records in 5 cities, 435 (or 39 percent) of the 1,107 employed unauthorized aliens used or were suspected of using counterfeit documents. (See p. 30.) When INS inspects I-9s, it notifies employers in advance of the inspection and considers them in compliance with the I-9 requirements if, after completing its review, all required forms are completed. This may require more than one INS visit. INS does not distinguish between employers who voluntarily comply with the act before receiving an INS notice of inspection and those who are brought into compliance as a result of INS' visits. If employers' initial compliance levels were recorded, INS could use this data to better allocate its inspection resources where most noncompliance occurs. (See p. 30.) When GAO observed INS and Labor inspecting employers' 1-9s, they did not consistently review the employer's payroll records to verify that there were no other employees hired who required an 1-9. Without verifying to some extent the number of employees hired after the law, INS and Labor cannot fully determine employer compliance. (See pp. 28 and 34.) 		
No Pattern of Discrimination	The data on discrimination does not establish (1) a pattern of discrimi- nation caused by employer sanctions or (2) an unreasonable burden on employers. (See p. 60.)		
	The Office of Special Counsel in the Department of Justice—responsible under the law for prosecuting discrimination charges—had received 286 charges as of September 1988, of which 89 had been closed. (See p. 40.)		
	As of September 1988, the Equal Employment Opportunity Commis- sion—the agency that administers Title VII of the Civil Rights Act of 1964 prohibiting national origin discrimination—had received 148 charges related to the new immigration law. Of these, 64 were still in process as of September 1988, and 84 were closed. Fifty-four charges were filed with both agencies, and additional charges have been filed with state and local agencies. (See p. 43.)		

	Executive Summary
	On the basis of GAO's employer survey, of the 3.3 million who were aware of the law, about 528,000 (or 16 percent) had begun or increased the practice of (1) asking only foreign-looking persons for work authori- zation documents or (2) hiring only U.S. citizens. For example, GAO esti- mates that in California about 53,000 employers began to ask only foreign-looking or -sounding job applicants to present work authoriza- tion documents.
	The survey responses, however, did not adequately address the number of authorized workers who were fired, not hired, or otherwise affected by the reported practices. Thus, the survey responses should not be con- strued to mean that the law has caused a pattern of discrimination. Nev- ertheless, policymakers should be concerned about the reported practices and federal agencies should provide the public more informa- tion about the act. (See pp. 46 and 60.)
Recommendations	To better determine employer compliance levels and allocate enforce- ment resources, GAO recommends that the Attorney General direct the Commissioner, INS, to (1) collect information on the extent unauthorized aliens used counterfeit documents to be hired; (2) measure employers' voluntary I-9 compliance level; and (3) along with the Secretary of Labor, use employer records, when needed, to verify that I-9s have been prepared for all new employees. (See p. 38.)
	GAO recommends that the Attorney General direct the Special Counsel, in coordination with other agencies, to develop a plan and budget to bet- ter educate the public about the law's antidiscrimination provision. (See p. 61.)
Agency Comments	GAO discussed the contents of the report with officials from INS, Office of Special Counsel, Department of Labor, and the Equal Employment Opportunity Commission. They concurred with the report, and their comments have been included where appropriate.

Contents

Executive Summary		2
Chapter 1 Introduction	The Immigration Reform and Control Act of 1986	10 11
Chapter 2 Objectives, Scope, and Methodology		16
Chapter 3 Implementing Employer Sanctions	INS Employer Education Efforts Continue INS Enforcement Actions Employer Survey Compliance Results Opportunities to Enhance INS Enforcement DOL Needs to Expand Inspections Limited Scope of Labor Law Protections Could Affect Employer Sanctions Conclusions Recommendations Agency Comments and Our Evaluation	22 22 26 27 28 34 35 37 38 38
Chapter 4 Discrimination and Employer Sanctions	OSC and EEOC Investigate IRCA-Related Discrimination Charges Employer Survey May Show Unfair Employment Practices Other Organizations Providing Discrimination Data Antidiscrimination Burden on Employers State Employment Service Placement Rates Conclusions Recommendation Agency Comments	39 40 46 53 59 59 60 61 61
Chapter 5 Employer Sanctions' Burden on Employers	Costs Effectiveness Conclusions	62 62 66 70

Appendixes	Appendix I: Fiscal Year 1987, 1988, and 1989 INS	72
	Budgets for Employer Sanctions	-
	Appendix II: Survey of Employer Views of the 1986	73
	Immigration Reform and Control Act	
	Appendix III: Statistical Data for Employer Survey	83
	Appendix IV: Survey of State/Local Human Rights	94
	Agencies on Unfair Immigration-Related Employment Practices	
	Appendix V: Major Contributors to This Report	99
Tables	Table 3.1: INS Enforcement Actions, November 6, 1986, to	26
	September 1, 1988	
	Table 4.1: Summary of OSC Charges	40
	Table 4.2: Summary of EEOC Charges	44
	Table 4.3: Employer Responses to Unfair Employment	49
	Practices by State	
	Table 4.4: Employer Responses to Unfair Employment	50
	Practices by Industry	
	Table 4.5: Employer Responses to Unfair Employment	51
	Practices by Number of Employees	
	Table 4.6: State and Local IRCA-Related Charges	55
	Table 4.7: Chicago MALDEF Cases, April 1987 to August 1988	57
	Table 4.8: Puerto Rican Job Referral Data in New York City	60
	Table 5.1: Time Employers Took to Complete I-9	63
	Table 5.2: Number of I-9s Prepared	64
	Table 5.3: Start-Up Costs	64
	Table 5.4: Nonimmigrant Visa Violation Rates (By Country)	69
	Table III.1: Sampling Plan	83
	Table III.2: Employer Questionnaire Disposition by State	85
	Table III.3: Sampling Errors Greater Than 5 Percent	90
	Table III.4: Comparison of Numbers of Employers in	91
	High/Low Alien Population States and High/Low	
	Alien Population Industries By Data Source	
	Table III.5: Comparison of the Universe of Employers by Industry	92
	Table III.6: Employer Universe for Selected Figures	93

Figure 1.1: INS Apprehensions at U.S. Borders

Contents

Figure 3.1: Employers by Size of Business That Are Aware of and Understand Sanctions	25
Figure 3.2: INS Visits as a Factor Related to Employers' I- 9 Compliance	28
Figure 3.3: Types of Counterfeit and Fraudulent	32
Documents Found on Employed Illegal Aliens	
Figure 4.1: Employers Using Unfair Hiring Policies/ Practices	48
Figure 4.2: Employers' Lack of Understanding of IRCA May Influence Unfair Hiring Policies/Practices	52
Figure 4.3: INS Visits May Influence Unfair Hiring Policies/Practices	53
Figure 5.1: Border Patrol Linewatch Apprehensions Measured by 10-Hour Shifts	68

Abbreviations

DOJ	Department of Justice
DOL	Department of Labor
EEOC	Equal Employment Opportunity Commission
ESA-91	Employment Eligibility Verification Record Keeping
	Requirements Form
FLSA	Fair Labor Standards Act
GAP	General Administrative Plan
I-9	Employment Eligibility Verification Form
INS	Immigration and Naturalization Service
IRCA	Immigration Reform and Control Act of 1986
LAW	Legally Authorized Worker Program
MALDEF	Mexican American Legal Defense and Educational Fund
NLRA	National Labor Relations Act
OFCCP	Office of Federal Contract Compliance Programs
OMB	Office of Management and Budget
OSC	Office of Special Counsel
SBA	Small Business Administration
SSA	Social Security Administration
SSN	Social Security Account Number
WHD	Wage and Hour Division

Introduction

During the past 15 years Congress has been increasingly concerned over the inability to control the illegal flow of aliens across our borders and the economic consequences of aliens who are not authorized to work taking jobs away from authorized workers.¹ However, some researchers believe that the presence of unauthorized aliens has aided the U.S. economy.² Figure 1.1 shows the number of aliens the Immigration and Naturalization Service (INS) apprehended at U.S. borders as they tried to enter the country illegally.

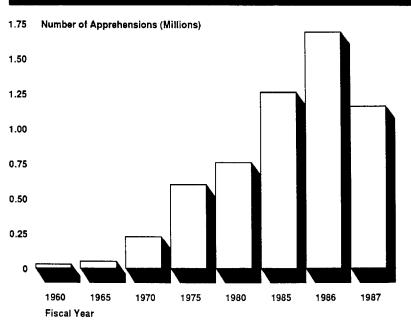


Figure 1.1: INS Apprehensions at U.S. Borders

After a series of hearings in the 1980s, the Immigration Reform and Control Act of 1986 (IRCA) became law on November 6, 1986. The act requires that we issue three annual reports on its implementation beginning with November 1987. We issued our first report on November 5, 1987 (Immigration Reform: Status of Implementing Employer Sanctions

Source: INS.

¹Illegal Aliens: Limited Research Suggests Illegal Aliens May Displace Native Workers (GAO/ PEMD-86-9BR, Apr. 21, 1986).

²See, for example, Julian Simon, <u>How Do Immigrants Affect Us Economically</u>?, published by the Center for Immigration Policy and Refugee Assistance of Georgetown University (1985); and <u>The</u> 1986 Economic Report of the President.

,	Chapter 1 Introduction
·	After One Year, GAO/GGD-88-14). More information about the act's purpose and objectives are contained in that report.
The Immigration Reform and Control Act of 1986	IRCA affects each of the Nation's estimated 7 million employers and the estimated 67.5 million people hired annually. ³ Specifically, the act's employer sanction provision makes it unlawful to knowingly hire, recruit, or refer for a fee aliens who are not authorized to work in the United States; requires those who hire and recruit or refer for a fee to verify both the identity and the employment eligibility of hired individuals; and prohibits employment discrimination based on national origin and citizenship status. Prior to IRCA, federal law did not provide penalties for employers who knowingly hired unauthorized workers. Also, IRCA established a new enforcement unit—the Office of the Special Counsel for Immigration-Related Unfair Employment Practices (osc)—within the Department of Justice (DOJ) to prosecute complaints alleging national origin and citizenship status discrimination. It further authorized the Attorney General to designate administrative law judges to hear discrimination and employer sanctions cases.
Unlawful Employment Practices	The law states that it is unlawful to knowingly hire or recruit or refer for a fee for employment any alien not authorized to work in the United States or to hire any person (including U.S. citizens) without verifying the person's legal employment status. It is also unlawful to knowingly continue to employ an alien who is or has become unauthorized to work or to knowingly obtain the services of an unauthorized alien through a contract. Noncompliance can result, depending on the violation, in civil and criminal penalties. However, the law permits employers to continue to employ unauthorized aliens hired before November 6, 1986, without being sanctioned (i.e., "grandfathered" aliens). INS can deport grandfathered aliens who are in the country illegally. IRCA places certain responsibilities on employers when hiring employees. Generally, for employees hired after November 6, 1986, IRCA requires employers to verify the employee's identity and eligibility to work in the United States. Employers must complete the Employment Eligibility
	300

³The number of employers is based on Internal Revenue Service data on organizations filing tax returns. The estimate of people hired annually is based on a study by Malcolm Cohen, <u>Employer</u> Service Potential (Institute of Industrial and Labor Relations: Ann Arbor, Michigan, 1979).

	Chapter 1 Introduction
	Verification Form (Form I-9) for each employee, certifying that docu- ments used to verify identity and eligibility were reviewed. Job appli- cants may use a number of documents to establish employment eligibility, some of which INS issues. INS is responsible for inspecting the forms for compliance with the act's requirements. The Department of Labor (DOL), in conjunction with its other duties, also inspects the forms.
Timetable for Employer Verification Requirements	The law and implementing regulations establish timetables for enforce- ment of the law and related penalties. The implementation is generally divided into three phases: a 6-month education period, a 1-year period during which citations were issued to first-time violators, followed by full enforcement of sanctions against those who violate the law. ⁴ When INS imposes a penalty, it issues a Notice of Intent to Fine.
Unlawful Discrimination	The new immigration law also prohibits discrimination because Con- gress was concerned that employers—to avoid being sanctioned—would not hire "foreign-looking or -sounding" U.S. citizens or legal aliens. Under this law, employers with four or more employees may not dis- criminate against any authorized worker in hiring, discharging, recruit- ing, or referring for a fee because of that individual's national origin or, in the case of a citizen or intending (prospective) citizen, because of his or her citizenship status.
	Title VII of the Civil Rights Act of 1964 and the remedies against dis- crimination it provides remain in effect. Title VII prohibits discrimina- tion against anyone on the basis of national origin in hiring, discharging, recruiting, assigning, compensating, and other terms and conditions of employment. Charges of national origin discrimination against employ- ers with 15 or more employees are generally to be filed with the Equal Employment Opportunity Commission (EEOC).
	Under the new immigration law, charges of national origin discrimina- tion against employers with 4 through 14 employees and charges of citi- zenship status discrimination against employers with 4 or more employees are to be filed with OSC.

 $^{^4\}mbox{Agriculture}$ employers are generally exempt until December 1. 1988, with respect to their seasonal agriculture employees.

Chapter 1 Introduction

	After investigating the charge, OSC may file a complaint with an admin- istrative law judge. The administrative law judge will conduct a hearing and issue a decision. Although IRCA's antidiscrimination provision was intended to be distinct from, and a complement to, the provisions of title VII, there are some incidents over which EEOC and OSC both may have jurisdiction. Such inci- dents would involve allegations of both citizenship status and national origin discrimination against employers having 15 or more employees. IRCA, however, prohibits charging parties from filing charges of discrimi- nation based on national origin arising from the same set of facts with both EEOC and OSC. A charging party is thus forced to select an agency with which to file. If the charging party selects an agency without authority over the complaint or for which no remedy is available (see p. 41), the charging party may not be able to make a second filing with the appropriate agency before the statute of limitations has run out. In order to avoid having such a situation prevent a charging party from exercising his/her rights, EEOC and OSC signed an interim agreement in April 1988 that designated each other as agents for purposes of comply- ing with the statute of limitations deadline. Employers found to have engaged in unfair immigration-related employ- ment practices under the new immigration law will be ordered to stop the prohibited practice and will be subject to certain legal remedies. They may be ordered to (1) hire with or without back nay, individuals
	the prohibited practice and will be subject to certain legal remedies. They may be ordered to (1) hire, with or without back pay, individuals directly injured by the discrimination; (2) pay a fine; and (3) keep cer- tain records regarding the hiring of applicants and employees. If the judge decides that the losing party's claim had no reasonable basis in law or fact, the judge may require the losing party to pay the prevailing parties' (other than the United States) reasonable attorney fees.
INS Responsible for Enforcement of Employer Sanctions	The implementation of employer sanctions is the responsibility of INS' enforcement components. ⁵ According to an INS official, as of August 1, 1988, INS had 1,347 investigators on duty in its headquarters, 4 regional offices, and 33 districts. Investigators do various types of investigations in addition to employer sanctions, such as those involving fraud and apprehending deportable criminal aliens.

⁵Employer sanctions are generally carried out by INS investigators and Border Patrol agents. Throughout this report "investigators" refers to both Border Patrol agents and INS investigators.

	Chapter 1 Introduction
	In addition to carrying out its responsibility of apprehending persons illegally crossing our Nation's borders, the Border Patrol also enforces employer sanctions. INS received 135 additional Border Patrol positions to investigate employers, inspect 1-9 forms, and help to educate employ- ers about the law's requirements.
	INS' employer sanctions budget for fiscal years 1988 and 1989 was about \$60 million and \$63 million, respectively, or about 7 percent of its budget in both years. INS' fiscal year 1989 budget provides about 1,237 positions for employer sanctions, or 8 percent of its total positions (see app. I for INS' employer sanctions budgets).
	According to INS officials, 60 percent of the enforcement resources for employer sanctions will be directed at employers who are suspected of employing unauthorized aliens. The remaining 40 percent will be devoted to a program to randomly select employers nationwide for I-9 compliance inspections. According to INS, this program—the General Administrative Plan (GAP)—has five objectives: (1) detect I-9 form viola- tions, (2) identify employers who knowingly hire unauthorized aliens, (3) promote compliance, (4) monitor the level of I-9 form compliance among various employment sectors, and (5) help plan future enforce- ment efforts. Half of GAP inspections will be employers randomly selected from employment sectors that have proven in the past to employ significant numbers of unauthorized aliens, on the basis of local INS management determination. According to INS, the other half of GAP inspections will be employers randomly selected from all employment sectors and geographical areas to ensure fairness and balance in enforc- ing the law.
Two Labor Offices Inspect Employers' Records	In conjunction with other duties, the two offices within DOL that are responsible for inspecting employers' 1-9 forms are components of the Employment Standards Administration: (1) the Wage and Hour Division (WHD) and (2) the Office of Federal Contract Compliance Programs (OFCCP). During their investigations, they review 1-9s.
	WHD administers and enforces a wide range of laws that establish stan- dards for wages and working conditions. These laws cover virtually all private sector employment. From September 1, 1987, to August 31, 1988, WHD had inspected I-9s at 28,420 employers.
	The OFCCP administers a number of statutes, including Executive Order 11246, which prohibits federal contractors from discriminating on the

Chapter 1 Introduction

basis of race, color, religion, sex, or national origin. From September 1, 1987, to July 31, 1988, OFCCP had inspected I-9s at 2,364 employers.

At the completion of their employer visits, WHD and OFCCP officials forward the results of the I-9 inspections to INS district offices on an Employment Eligibility Verification Record Keeping Requirements Form (ESA-91). The form includes such information as apparent compliance or noncompliance with the I-9 requirements, apparent unfair employment practice, and possible employment of unauthorized workers. For fiscal year 1989, Congress appropriated \$5 million for DOL to make I-9 compliance inspections and authorized 91 positions. IRCA requires that we issue an annual report on the employer sanctions provision each November for 3 years. Specifically, the act requires us to describe the results of our review of the implementation of employer sanctions for the purpose of determining whether such provision has (1) been carried out satisfactorily, (2) caused a widespread pattern of discrimination, and (3) created an unnecessary regulatory burden. The act also says that if we find that employer sanctions have caused a widespread pattern of discrimination, Congress can expedite the repeal of the employer sanctions provision if it concurs with our conclusions.¹ In addition, if we determine and report that no significant discrimination has resulted from employer sanctions or that an unreasonable burden has been created for employers, Congress can repeal the antidiscrimination provision using the same expedited procedures. According to Chairman Rodino, House Judiciary Committee, the congressional conferees added this repeal provision because of concern that persons would abuse the new legal authority in IRCA and file lawsuits to harass employers. They were also concerned that the discrimination penalties in IRCA could create an unreasonable burden.

IRCA's legislative history does not provide guidance on the meaning of such terms as "widespread pattern of discrimination," "unnecessary regulatory burden," and "unreasonable burden." Without such guidance, we analyzed the available data to help us draw conclusions that could address these questions. However, data limitations, partly related to the act's newness, and methodological problems caused us to qualify our answers to the mandated questions. These problems probably will persist into the third report, causing us to qualify those results too.

With respect to discriminatory hiring practices, not enough time has passed for us to obtain the results of many of the charges filed with OSC, EEOC, or others (e.g., state and local agencies). Information regarding the regulatory burden on employers from their preparation and retention of the I-9s is still being developed. Therefore, any conclusion needs to recognize that later experience may differ from early reports. Also, methodological problems exist in determining if employer sanctions caused a pattern of discrimination.

Until full enforcement of employer sanctions has been underway for some time, employers may have little reason to fear being sanctioned.

¹Congress established procedures to expedite the repeal of employer sanctions (sec. 101) and/or the antidiscrimination (sec. 102) provisions. On the basis of the conclusions in our third report, these sections could be repealed if Congress enacted a joint resolution within 30 days of our report, stating in substance that it approves our findings.

Chapter 2 Objectives, Scope, and Methodology

After enforcement is increased, we still may not be able to determine if any discrimination that occurs was caused "solely" by employers' fear of sanctions. The Chief Administrative Hearing Officer in DOJ as well as officials from EEOC, OSC, and DOL said that judges' decisions on cases of discrimination normally do not specify what caused the discriminatory act. We may, therefore, not be able to use judges' decisions in specific cases to determine whether sanctions caused discrimination.

Determining the extent of discrimination caused by sanctions is also difficult (i.e., widespread pattern of discrimination versus no significant discrimination). There is no data on the number of persons who applied for the estimated 67.5 million jobs filled in a given year who were not hired because of employers' fear of sanctions. Without this information, we may not be able to determine what is a "widespread pattern" of discrimination versus "no significant" discrimination.

IRCA's discrimination provision increases from about 13 to 48 percent the portion of the Nation's employers subject to federal antidiscrimination laws.² This increase could, by itself, result in an increase in the number of discrimination cases.

Our ability to answer the questions may be affected by several issues. First, changes in alien employment and flow may be caused by factors other than employer sanctions, which we may not be able to account for in our analysis. Second, some necessary data to address the three questions may not exist. For example, the extent of discrimination is not known since persons who are discriminated against because of employer sanctions may decide for various reasons not to file a charge with a federal or state agency. EEOC officials believe many acts of discrimination may not be reported because of the victim's reluctance to come forward and file an official charge. Therefore, our estimate of IRCA-related discrimination may be less than has actually occurred. Third, the 3 years provided in IRCA for us to report on the law's impact may not be sufficient. For example, government officials in two countries believed that it took 3 or more years before employer sanctions laws became a deterrent to employment of illegal aliens.³

 $^{^2{\}rm This}$ is based on data from a private marketing service, which identified about 6 million employers in the Nation.

³Information on the Enforcement of Laws Regarding Employment of Aliens in Selected Countries (GAO/GGD-82-86, Aug. 31, 1982) and Illegal Aliens: Information on Selected Countries' Employment Prohibition Laws (GAO/GGD-86-17BR, Oct. 28, 1985).

Our evaluation of IRCA consisted of three major tasks:

- We gathered and analyzed data on the three mandated questions from the various federal agencies—INS, DOL, OSC, EEOC, the Small Business Administration (SBA)—and nonfederal state and local agencies. We did our work at these agencies mainly in Chicago, Dallas, Los Angeles, Miami, and New York City, where we believe the law could have a disproportionate effect because of the large number of resident aliens. These cities are referred to as "high alien population cities." In addition, we did work at the headquarters of various agencies in Washington, D.C., and visited INS offices in El Paso, Texas, and Baltimore, Maryland.
- We developed indicators of the illegal flow of aliens into the country and the employment levels of unauthorized aliens. To identify and refine our list of indicators, we (1) reviewed past GAO, INS, Bureau of the Census, and EEOC reports; (2) obtained comments from officials with INS, OSC, as well as advocacy groups; (3) met with public interest groups; (4) participated in an immigration seminar with employers; and (5) asked experts with experience in immigration issues to critique our indicators.
- We developed a questionnaire on the act's implementation to send to a stratified random sample of U.S. employers in late 1987. The results are intended to provide data relevant to the three questions.

We surveyed employers anonymously to gather information on their (1) understanding of the law, (2) employment practices, and (3) costs to comply with the 1-9 form requirements. To help ensure an adequate response rate to our survey, we deliberately avoided explicit questions about illegal activities by employers. For example, we consciously did not ask employers if they discriminated against authorized workers because of employer sanctions.

We used a private commercial firm's September 1987 list of over 6 million employers to take our sample. We took a stratified random sample of 5,998 employers. A total of 1,956 were subtracted from the original employer sample because they were out of business (1,714), or had no employees (242). The adjusted sample was 4,042. A total of 3,169 usable responses were received, for a response rate of 78 percent. Our final estimates indicate that our results project to a universe of about 4.2 million employers out of the firm's list of 6 million employers. The universe was stratified by state and industry. California, Florida, Illinois, New York, and Texas were classified as "high alien population states." All other states were grouped in a separate sixth strata. Construction, farming, food processing, garment, and hotel/restaurant were classified as Chapter 2 Objectives, Scope, and Methodology

"high alien population industries." All other industries were grouped in a separate sixth strata.

The first mailing was done in November 1987, with two subsequent mailings in early 1988. Follow-up phone calls were made to nonrespondents in April 1988. Data collection was closed off in May 1988. The sampling plan was designed so that we could be 95-percent certain that the results would not be more than ± 10 percent different if a different group of employers had been selected for our sample. Survey results were used to approximate the employer population, but they have certain limitations. (See app. III for a full discussion of sample selection and sampling errors.) The questionnaire results are presented in appendix II. The analysis is based on weighted data, calculated as the ratio of the universe divided by the sample for each strata.

IRCA also requires the President to issue reports related to employer sanctions, some of which relate to the three questions we will address. We plan to review and analyze the reports related to our review and use the data in doing our work next year. As of October 1, 1988, no such reports had been issued.

To determine the extent that unauthorized aliens were hired after IRCA by using counterfeit or fraudulent documents in preparing the 1-9, we reviewed all available INS employer case files in the five high alien population cities for the period September 1987 through April 1988. For Los Angeles the period was October 1987 through April 1988. Specifically, we determined the number of unauthorized aliens INS had apprehended at work who had been hired after IRCA and, of those, how many INS reported as having provided counterfeit or fraudulent documents to the employers. We did not review every employer case file at these locations because some of the files were being used by INS officials and were therefore not readily available or could not be located. In addition, we do not know if our results are representative of all employers or unauthorized aliens in the cities visited.

To observe how INS and DOL officials were carrying out their responsibilities, we accompanied them on 101 employer I-9 inspections (51 with INS and 50 with DOL). During our visits we observed their review of employer I-9s and other employer records. These 101 employer visits consisted of 20 visits in 4 of our 5 high alien population cities and 21 in the fifth city. Generally, in each city, 10 of the visits were with INS and 10 with DOL. Of the 10 DOL visits in each city, 7 were generally with WHD officials and 3 were with OFCCP officials. We did not select randomly the employers whom we visited. The purpose of our visit was to determine the approach used by INS and DOL in doing their reviews. INS and DOL officials notified us of planned visits, and we selected those that were from a cross-section of industries. Thus, our results are not projectable to all employers whom INS and DOL visited in the five cities.

To identify what INS actions, if any, were taken to follow up on DOL information it received about employers who may not be in compliance with IRCA, we reviewed the DOL forms (ESA-91s) received and retained by INS' offices in our five high alien population cities. The Form ESA-91 is used by DOL to summarize the results of its inspection of employers' I-9 forms.

To determine if implementing the law is resulting in a pattern of employment discrimination, we (1) interviewed officials at INS, DOJ, EEOC, state employment service offices in the five states included in our review, and public interest groups and (2) obtained and analyzed data on discrimination related to national origin and citizenship status. We reviewed available discrimination data to determine if the antidiscrimination provision created an unreasonable burden for employers from persons filing lawsuits to harass employers.

To determine if EEOC was accurately identifying IRCA-related national origin discrimination charges it receives, we reviewed about 800 national origin charges filed with EEOC's district offices in our five high alien population cities since the passage of IRCA to February 29, 1988. For each charge reviewed, we read the allegation against the employer and made a judgment on whether the employer's hiring or firing decision was IRCA-related or sanction-related. This judgment could change, however, depending on additional evidence developed. EEOC identified 38 cases as IRCA-related in our 5 cities and we found 3 additional charges that could be IRCA-related. We did not review those charges that EEOC (1) had referred to another agency for investigation and (2) could not locate. We reviewed only charges where the person was not hired or was fired.

To determine which OSC charges were related to the implementation of employer sanctions, we reviewed all national origin and/or citizenship status charges filed with the OSC from IRCA's enactment to May 2, 1988. In addition, to determine if the charge filed at OSC was sanction-related, we read the complaint file and made a judgment on whether the employer's action to fire or not hire the complainant was sanctionrelated. This judgment could change, however, depending on additional Chapter 2 Objectives, Scope, and Methodology

evidence developed. An example of what appears to be a potential sanction-related charge would be if an employer, after November 6, 1986, started a policy to hire only U.S. citizens. An example of a charge that does not appear to be sanction-related would involve an employer whose policy to hire only citizens was started years before IRCA's enactment.

We sent a questionnaire to all 104 state and city human rights agencies that have formal work-sharing agreements with EEOC. The purpose of the questionnaire was to determine their awareness of IRCA's antidiscrimination provision and whether the laws the agencies enforce provide similar protection. The questionnaires were sent in July 1988 with a follow-up in late August. A total of 81 were returned, for a response rate of 78 percent. The results of this survey are shown in appendix IV.

Data sources, such as state employment agencies, categorize job applicants into racial or ethnic groups (e.g., Blacks, Whites, etc.). To determine if employers are not hiring job applicants who may appear "foreign-looking" to avoid sanctions, we selected two groups for analysis that we believe have a greater likelihood of being discriminated against—Hispanics and Asians.

While both the public and private sectors are required to comply with the employer sanctions provision of IRCA, we did not review IRCA's effects on federal, state, or local government employment practices. Rather, we decided to focus on the private sector where we believe, on the basis of reviewing immigration literature, that most unauthorized aliens are employed.

Due to time constraints and given the numerous data sources reviewed, we did not verify the data provided. Our work was done between November 1987 and October 1988 in accordance with generally accepted government auditing standards. We also included data from our first report—Immigration Reform: Status of Implementing Employer Sanctions After One Year (GAO/GGD 88-14, Nov. 5, 1987).

INS and DOL continue to make satisfactory progress in implementing the law. INS' strategy to increase employers' awareness and understanding of the law is necessary to help achieve a high level of voluntary compli- ance. Of the 4.2 million employers in our survey population, we estimate about 900,000 (or 22 percent) were not aware of the law. In addition, we estimate from 60,000 to 300,000 employers did not clearly understand one or more of IRCA's major provisions. We estimate that of the 1.9 mil- lion employers who were aware of the law and hired one or more employees, at least 958,000 (or 50 percent) had not completed all
employees, at least 958,000 (or 50 percent) had not completed all required 1-9 forms.

INS increased its efforts to enforce employer sanctions. As of September 1, 1988, INS had issued 311 notices of intent to fine employers for employing unauthorized aliens or not completing I-9s. The fines totalled about \$1.6 million.

During our review, we identified several ways INS could improve its implementation of employer sanctions and the methods it uses to measure and increase employers' compliance. Specifically, INS is not (1) consistently verifying that all required 1-9 forms have been provided by employers, (2) analyzing data on unauthorized aliens' use of counterfeit or fraudulent documents to complete 1-9s, and (3) measuring employers' voluntary compliance at the beginning of inspections.

We also identified an emerging issue related to employer compensation for unauthorized aliens. There have been reports of some employers lowering the wages of these aliens to offset the adverse effects of employer sanction fines. For some of these employers, this practice may not be illegal.

INS Employer Education Efforts Continue One of the major elements of INS' implementation strategy is to educate employers about the law's requirements to gain their cooperation and provide a foundation for further enforcement action, if warranted. Between June 1, 1987, and June 1, 1988, INS devoted 50 percent of its investigative resources to educational activities, which resulted in over 1 million employer contacts to explain IRCA. INS also mailed an Employer Handbook explaining the law to over 7 million employers and completed a national media campaign to educate employers.

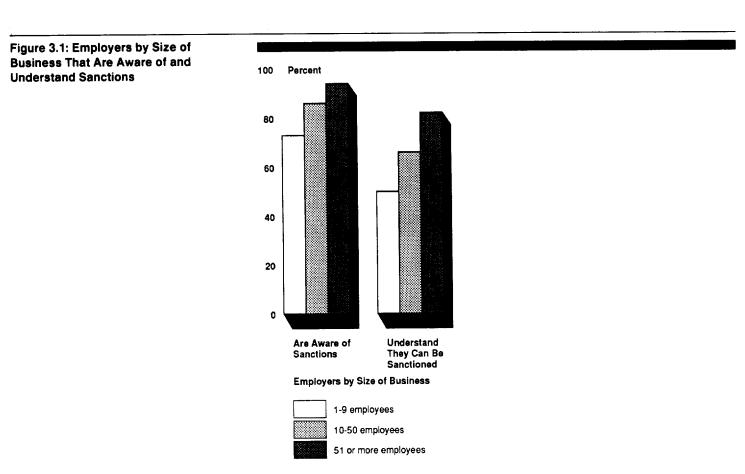
INS collected information from about 650,000 of its employer educational contacts between June 1987 and May 1988. The data showed that 64 percent of the employers contacted by INS were aware of IRCA, 40 percent

	Chapter 3 Implementing Employer Sanctions
<u>.</u>	
	of the employers had received the INS Employer Handbook, and over 99 percent of the employers expressed their willingness to comply with the law. As a result of its visits, INS made over 241,000 employers aware of IRCA and provided handbooks to about 400,000 employers who had not received them.
	In June 1988, INS reduced the resources dedicated to its educational efforts from 50 to 25 percent and set a new goal of contacting 500,000 additional employers by June 1989. According to INS officials, as of September 1, 1988, INS had (1) contacted over 124,000 employers; (2) implemented a program to help employers find legally authorized workers; and (3) concluded its national media campaign, which was carried out by the Justice Group. ¹ According to the INS Justice Group project director, INS spent over \$2.5 million to explain employer sanctions.
LAW Program	In July 1988, INS implemented a Legally Authorized Worker Program (LAW) in all 50 states to help employers find authorized workers for jobs formerly held by unauthorized aliens. According to INS, it has been standard procedure, since July 1988, to provide employers with information on sources of legal labor during all educational visits and GAP inspections. The INS staff visit employers and encourage them to fill job openings by contacting such organizations as the local state employment service office. In addition, INS will visit those employers who have been fined for violations of the act to provide them with an opportunity to voluntarily participate in the program.
	As of May 31, 1988, INS had initiated 11 LAW projects, of which 6 had been completed, 3 were ongoing, and 2 were cancelled. The program has had mixed results. For example, a furniture manufacturer in California who had traditionally employed unauthorized aliens began hiring autho- rized workers after working with INS and the state employment service. In another example, a major poultry processor filled about 38 positions by advertising with the California Employment Development Depart- ment. However the LAW program has also had some difficulty. For exam- ple, INS cancelled two LAW projects involving garment industry employers in New York and Los Angeles because employers were opposed to raising wages.

¹The Justice Group is a consortium of companies awarded a contract for a media campaign about IRCA.

Education Increases Employers' Understanding	According to our survey, about 3.3 million (or 78 percent) of the Nation's 4.2 million employers in our population are aware of IRCA's sanction provision. Generally, we found (1) the employers who had been visited by INS to identify unauthorized aliens had a greater level of awareness and understanding of the law than those employers who had not and (2) employers with less than 10 employees were least aware of and least understood IRCA's sanction provision. Similar results were con- tained in a report prepared for INS.
	INS plans to contract with a commercial firm for a list of names of new employers and will mail them copies of its handbook. In addition, according to an INS official, INS plans to place special emphasis on edu- cating small and new employers.
	We estimate that about 900,000 employers of the 4.2 million in our pop- ulation (or 22 percent) were not aware of IRCA's employer sanction pro- vision. For the 1.7 million employers who indicated they were aware of and reviewed information on IRCA, from 51 to 87 percent said their understanding of specific hiring or verification requirements was gener- ally or very clear. For example, we estimated that 84 percent were clear about IRCA's requirement to complete an I-9. Fifty-six percent of the employers were clear about DOL's responsibility to review I-9s.
	According to our survey, over 430,000 employers who were aware of the law said that their organizations' familiarity with IRCA had increased because of INS' education campaign (e.g., meetings with businesses and trade associations and INS announcements in newspapers, on the radio, and on television). Similarly, of those 3.3 million employers aware of the law, about 1 million, or 33 percent, said they reviewed INS' Employer Handbook. Of those employers who used the handbook, over 900,000, or 90 percent, said they clearly understood the 1-9 verification requirement, compared to over 500,000, or 82 percent, who said they understood the 1-9 process but did not use the handbook. Furthermore, employers who were clear about IRCA's requirements cited INS as the most useful source of information as compared with newspapers, radio, television, trade associations, unions, and attorneys.
	In addition, our survey showed the smaller the employer the less often

In addition, our survey showed the smaller the employer the less often they said they were aware of the sanction provision and the less they understood they could be sanctioned (see fig. 3.1).



Note: Numbers used to generate this figure can be found in table III.6.

Source: GAO Employer Survey, Spring 1988.

In addition, a <u>NuStats</u>, Inc. study² of 494 small employers done in Texas and California during December 1987 and January 1988 also showed many employers needed education on the law. Specifically, the study showed that (1) 56 percent reported knowing "just a few details" about IRCA, (2) employers with six or more employees reported having more knowledge than those with less than six, and (3) 61 percent had not seen the Employer Handbook.

 $^{^{2}}$ <u>NuStats, Inc.</u> did the study for the Justice Group. Fifty-three percent of the surveyed employers had zero to five employees, while the rest had six or more.

INS Enforcement Actions

INS' enforcement actions are summarized in table 3.1.

Table 3.1: INS Enforcement Actions,November 6, 1986, to September 1, 1988

Action	Number	Assessed amount (dollars)
Citations	2,322	n/a
Warning notices	530	n/a
Fines ^a	311	\$1,553,850
Violations		
knowing or continuing employment	452	
paperwork	4,724	
Hearing requested	65	\$406,950
pending	61	\$376,700
completed	4	\$30,250

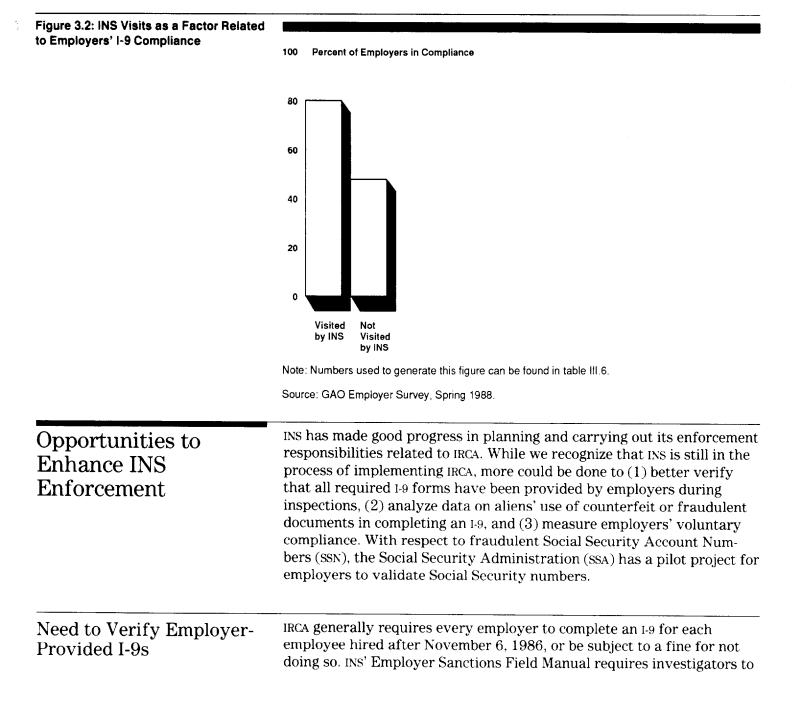
^aOne fine may involve multiple violations. Source: INS,

The 311 notices of intent to fine in table 3.1 include 95 fines for "paperwork only" violations where employers refused to comply with the I-9 form requirement or where other factors existed. INS' Office of General Counsel established an employer sanctions unit to monitor, review, and litigate cases and address related issues. According to the unit head, in practice, INS frequently negotiates with the employer the amount of the fine in exchange for the employer's agreement to cease its illegal activities.

On June 1, 1988, IRCA's 1-year citation period ended and INS' full enforcement of employer sanctions began. In a memorandum dated May 26, 1988, the Commissioner described INS' employer sanctions policy. According to INS, this policy has been implemented as follows:

- GAP program to inspect employers selected at random has been implemented nationwide.
- Citations are no longer issued for first violations.
- Warning notices may be issued for first violations if the employer has not received an educational visit or GAP inspection and no egregious factors are present.
- Fines may be issued for violations either after an educational visit or GAP inspection or, in the case of an egregious violation, on the basis of the first contact.

	Chapter 3 Implementing Employer Sanctions
	• Notices of intent to fine solely for violations of the paperwork require- ments may be issued in the following circumstances: (1) the paperwork violations are egregious, such as willful failure to complete I-9s for new hires following a documented educational contact; (2) the paperwork violations relate to substantive violations, e.g., a "knowing" violation cannot be proved, but the apprehension of unauthorized workers at the workplace is involved; and (3) INS agrees to a paperwork fine pursuant to a plea agreement, and the employer admits in writing to the violation and agrees to future compliance.
	The Commissioner's memorandum (1) increased the available investiga- tive resources for employer sanctions enforcement and (2) confirmed the delegation of authority to approve notices of intent to fine to INS' four regional offices, which occurred April 15, 1988. Each regional office was authorized to further delegate approval of notices to the dis- tricts and sectors. During the initial months of sanctions implementa- tion, all notices required approval from INS headquarters.
	On the basis of our survey, we estimate that about 50 percent of the 1.9 million employers who are aware of the law and hired at least 1 employee between November 1, 1986, and October 31, 1987, completed an 1-9 form for each employee hired as the law required. However, over 235,000 (or 12 percent) had completed some but not all required 1-9s, and over 723,000 (or 38 percent) had not completed any 1-9s for the employ- ees they had hired. Further, according to our survey, those employers who were not in compliance more frequently did not
	 have an adequate supply of I-9 forms, believe they could be sanctioned, clearly understand the I-9 verification requirement, expect an INS visit, or find it easy to locate authorized workers.
	As shown in figure 3.2, our survey also indicates a relationship between INS enforcement actions and employers' compliance with the 1-9 requirements. However, the survey did not identify whether the INS visit occurred before or after the act was passed.



review the employer-provided I-9 forms. However, it is left to the investigator's discretion to determine whether or not to review additional documentation to verify that an I-9 has been prepared for all employees who require one.

During 31 of the 51 INS I-9 inspections we observed, INS investigators attempted to verify that the employer did provide all the required I-9s. Verification included reviewing other employer documents, such as payroll records, to ensure that the employer completed an I-9 for each employee who required one. In the other 20 inspections, either (1) investigators reviewed only those I-9s offered to them by the employer, or (2) the employer did not provide any I-9s. In either situation, the investigators could not be assured that the employer had all the required I-9s.

Investigator verification that all I-9s had been presented varied significantly among INS districts. For example, in 1 of the 11 I-9 inspections we observed in the Dallas District, the investigators attempted to use employer records to verify that all I-9s had been prepared. Conversely, in the New York District, investigators attempted verification in all 10 of the inspections we observed. In July 1988, the Los Angeles District began requesting a list of all employees hired after November 6, 1986, when informing the employers of INS' impending inspection.

During our 51 observations with INS investigators, the review of I-9s was completed in a few hours, generally depending on the number of I-9s provided by the employer. On the basis of our observations, when the INS investigator examined employer records, it did not take significantly longer. However, in some cases the investigators had to return to examine additional employer records.

By reviewing only those I-9s presented by the employer, the investigator cannot determine whether the employer has prepared an I-9 for all employees who require one. For example, during an inspection we observed, INS investigators reviewed additional documentation and found that the employer had hired more people for whom the employer had not prepared or presented an I-9.

If the investigator does not know how many employees the employer actually hired after November 6, 1986, there is no assurance that an employer has presented all of the required I-9s, and thus employer compliance cannot be determined. We recognize that investigators need discretion in determining whether or not to review additional documentation. For example, reviewing additional documentation may

	Chapter 3 Implementing Employer Sanctions
	be time-consuming at large employers. In such cases, sampling payroll records rather than attempting 100-percent verification would be appro-
	priate. However, INS has not provided explicit guidance on the use of this discretion; the types of records that should be reviewed; and the methods (e.g., when to use sampling) that should be used to do such a review.
Improvements Needed to Determine Voluntary Employer Compliance	With over 7 million employers and about 635 INS investigators devoted to sanctions, voluntary compliance with IRCA is critical to its success. To date, indicators of voluntary compliance have ranged from 95 percent, on the basis of INS' GAP inspection results, to about 50 percent on the basis of our survey results, and 42 percent for DOL inspection results.
	INS' compliance rate is higher than our survey results because INS counts as in compliance both employers who voluntarily comply with IRCA before receiving INS' notice of inspection, and those who are brought into compliance because of INS' visits. Our review in four INS locations showed that investigators do not determine employers' compliance on the basis of an initial review of the employer's records. Rather, compli- ance is measured after INS completes its review. For example, an employer who has not properly completed all required I-9s may require more than one INS visit until the I-9s are accurate and complete. A Los Angeles District official estimated that about 40 percent of employers would be in compliance if the determination was based on an initial review as compared to the 80 percent being reported after INS completes its review.
	By distinguishing between the employers who are complying before INS' inspection and those who are brought into compliance as a result of an inspection, INS can more reliably measure voluntary compliance and evaluate the results of additional inspections. As discussed in chapter 1, GAP is intended to provide a profile of employer voluntary compliance so that INS can plan future enforcement efforts (e.g., the location, size, and industry to select for inspections). However, recording employer compliance only at the end of the inspection may overstate compliance levels and thus distort future enforcement efforts.
INS Needs to Measure Fraudulent Document Use	INS does not systematically analyze data on the extent to which unau- thorized aliens are using counterfeit or fraudulent documents to obtain employment. We reported in March 1988 that aliens' use of such docu- ments represents a potential threat to the integrity of IRCA's employment

verification (I-9) system.³ We found that about 39 percent of employed unauthorized aliens identified by INS who were hired after IRCA had used, or were suspected of using, such documents to complete the I-9. After we discussed the results with INS officials, they agreed more had to be done to determine the extent of the problem.

Various INS officials said that the use of these documents to meet the I-9 requirements poses a real threat to enforcing the employer sanctions provision of IRCA because the employer generally cannot be fined if the documents appear genuine. At an INS Western Region employer sanctions conference in May 1988, a regional INS official said that the use of such documents is "the one greatest obstacle" that must be overcome. He further said that if INS cannot overcome it, the sanctions program will have "real problems." According to a representative from the Livermore California Border Patrol Sector, the biggest problem the sector faces is aliens' use of such documents. The representative said that at one employer all of the I-9 forms reviewed during the inspection "looked clean," but half had been completed by unauthorized aliens who used such documents. Further, a Los Angeles District representative said that at one employer, 385 of 450 employees had used such documents to circumvent the I-9 process.

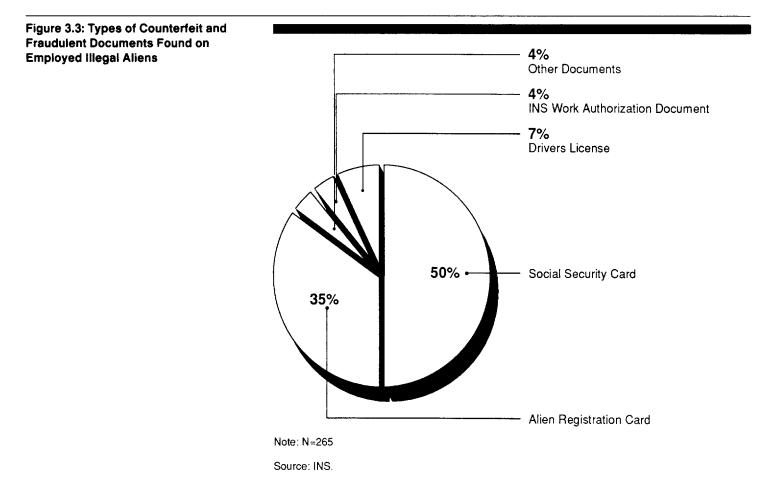
INS records identified 1,107 unauthorized aliens who were hired after IRCA in our 5 high alien population cities between September 1, 1987, and April 30, 1988. The data in INS files showed that 435 (or 39 percent) had provided, or were suspected of providing, counterfeit or fraudulent documents⁴ to support an I-9 form. The remaining 672 (or 61 percent) did not complete I-9s. For at least 211 of these 435 aliens (or 49 percent), INS could not establish that the employers knew of the aliens' unauthorized status and thus could not be sanctioned under IRCA for employing unauthorized aliens.

The most prevalent counterfeit and fraudulent documents used by the unauthorized aliens were the Social Security card and the INS alien registration card (see fig. 3.3). For example, INS records showed an alien entered the United States illegally at the Mexican border in January 1988, purchased a counterfeit alien registration card and a Social Security card for \$50, and was hired in New York in February 1988 by a light

³Immigration Control: A New Role for the Social Security Card (GAO/HRD 88-4, Mar. 16, 1988).

⁴A counterfeit document is one that is illegally manufactured, such as a fake Social Security card. A fraudulent document is a genuine document that is illegally used (e.g., an alien using another person's valid Social Security card) with or without alterations.

industry manufacturer. An alien in Chicago, who claimed U.S. citizenship, had used a valid Illinois driver's license and a valid Social Security card to complete the 1-9. In addition, the alien presented a counterfeit INS work authorization document showing a pending permanent residency application. Some employers provided comments about fraudulent documents when responding to our survey. For example, one said that there is no way to differentiate "between false papers and good papers." Another said that "... the current requirements ... almost encourage cheating."



During our 51 employer visits with INS, the investigators made no effort on 20 inspections to check with other information sources to determine the validity of the documents used to complete 1-9s. However, they did

	on 31 visits. INS instructions require its inspectors to investigate the use of counterfeit or fraudulent documents when warranted by the evi- dence. Had INS done this routinely, the number of aliens found to have used these documents may have been greater. How frequently INS checked the validity of the documents varied by INS district. For exam- ple, in Dallas INS checked for such documents in 3 of 11 inspections we observed, but INS investigators in New York checked in 8 of 10 inspections.
	The Center for U.SMexican Studies of the University of California at San Diego reported in June 1988 that aliens were using fraudulent docu- ments to find work. The study was based on 100 immigrant-dependent firms and 420 employees of these firms in southern California. The study reported that 39 percent of the unauthorized alien employees interviewed admitted that they had purchased or used fake documents to gain employment. Fifty-seven percent knew that they were subject to penalties under IRCA for showing such documents to an employer.
	After discussing with INS officials the preliminary results of our review of aliens' use of counterfeit and fraudulent documents, they agreed more had to be done to determine the extent and nature of the problem. Specifically, INS headquarters' enforcement officials took the following actions:
•	INS issued a 2-page checklist to its field agents for use during compliance inspections. The checklist asks the agent to record whether there is evi- dence of use of counterfeit or fraudulently obtained documents. INS began making changes to its management information systems to permit more monitoring of counterfeit or fraudulent document use. INS expanded the scope of its fiscal year 1989 priority to detect and deter fraud to include more emphasis on employment document fraud (as opposed to entitlement and other fraud).
	The President's reporting requirement under section 402 of IRCA requires annual reports on the adequacy of the employment verification system. If INS collects data on the use of such documents to gain employment, it could be used to help meet this reporting requirement.
SSA's Verification Project	SSA completed a pilot project to determine the feasibility of a telephone verification system for use by employers. The project's goals were to (1) evaluate ways to more effectively control the issuance of SSNs and

	their use in the workplace and (2) reduce the incidence of earnings reported by employers for their employees under incorrect SSNS.
	Participation in the project, which began January 20, 1987, and ended June 30, 1988, was voluntary and available to about 70,000 employers in the Dallas, El Paso, and Corpus Christi, Texas areas. The verification unit responded to inquiries of employers who provided the employee's name, SSN, and date of birth. An SSA employee checked the database to verify that SSA records showed that the number was issued to the person named and with that date of birth. If the information provided did not agree with SSA's record, the employer was advised to tell the prospective employee to contact an SSA office for resolution.
	Through June 30, 1988, employers had made about 20,000 calls to ver- ify about 35,000 ssns of prospective employees. ssA was able to verify about 81 percent of the ssns provided. A name mismatch was the pri- mary reason the unit could not verify the ssns. Other reasons included the date of birth differed, the number provided was invalid, or the indi- vidual was not authorized to work.
	Employers in high-turnover industries—including construction compa- nies, building trades, temporary employment agencies, and food service companies—were the most likely to contact SSA to verify employee SSNS.
	The project provided some assurance to employers who participated that the SSN card presented by a prospective employee is valid and the individual who presents it is the legal owner. This verification could reduce the number of individuals using (1) fraudulent cards with invalid numbers, (2) nonwork or restricted SSN cards, and (3) cards belonging to children or other persons where the age entered differs significantly from that of the bearer of the card.
DOL Needs to Expand Inspections	In September 1987, DOL began inspecting employers' I-9s and as of August 31, 1988, completed 30,784 I-9 inspections. ⁵ The results of these inspections show that 42 percent of the employers visited were complying with IRCA's recordkeeping requirements. As with INS' I-9 inspections,
	⁵ Every DOL employer visit does not result in an inspection of the employer's I-9 forms, in part because DOL must provide the employer with a 3-day notice of the I-9 inspection. If the DOL inspectors cannot provide the notice, or the employer does not waive his right to such a notice, then no inspection is done. For example, 2,155 visits did not result in I-9 inspections because the employer did not receive the required 3-day notice. DOL has drafted a change to its existing notification letter to include a reference to the I-9 inspection. This should reduce the number of visits that exclude I-9 inspections.

	Chapter 3 Implementing Employer Sanctions
<u> </u>	DOL inspection procedures do not assure that employers have prepared all the required I-9s. As a result, DOL cannot assure itself that employers are in compliance.
	DOL's instructions include the following: (1) inspect all I-9s when there are less than 25 new hires and sample the I-9s when there are 25 or more new hires (e.g., for establishments with more than 250 new hires, every 10th form will be inspected); (2) compare the information on the I-9 with any documents attached to the form; and (3) inspect the I-9s for their proper completion and retention.
	We accompanied DOL inspectors on 50 employer visits and observed the I-9 inspection. We observed that the inspectors did not routinely check payroll or similar records to ensure that the employer had completed an I-9 for all employees who required one. In 23 of the 50 inspections we observed, DOL inspectors attempted to verify that the employer had com- pleted all required I-9s. In the other 27 inspections, the inspectors reviewed only the I-9s presented to him by the employer. These inspec- tions consist of making a visual inspection and reporting to INS on the results of that inspection.
	According to DOL officials, its inspectors are to refer to payroll records to ensure that all required 1-9s have been prepared. They said that DOL will clarify its procedures to its inspectors.
Limited Scope of Labor LAW Protections Could Affect Employer Sanctions	According to our survey, we estimate that 108,000 (or 3 percent) of the 4.2 million employers in our population suspected that they employed unauthorized aliens just prior to November 7, 1986. Ninety-four percent of these employers were located in our five high alien population states.
	There have been reports that employers of unauthorized aliens decreased their wages to compensate for the costs of an INS sanction. For example, the Northern Manhattan Coalition for Immigrant Rights testi- fied before a New York State Assembly task force in November 1987 that some employers began to take a percentage from the weekly sala- ries of unauthorized aliens, supposedly to develop a fund to pay for potential employer sanctions. ⁶ In addition, 20 unauthorized alien fami- lies in Texas complained in an August 30, 1988, letter that their employer is requiring them to pay "an extra fee to build a fund of

⁶New York State Assembly Task Force on New Americans <u>One Year Under IRCA</u>: The Impact of Employer Sanctions in New York, November 2, 1987.

Chapter 3 Implementing Employer Sanctions

\$2000.00 in order to pay the fine if the INS finds out we work." In responding to our questionnaire, 180 employers said they employed unauthorized aliens. While not projectable, 12 employers said that they decreased wages of their unauthorized alien employees to compensate for the costs associated with employer sanctions.

Some of these employers cannot be prosecuted for this practice because they are not covered under federal labor or employment discrimination laws. However, according to INS, this practice may be illegal under a provision of IRCA that prohibits employers from requiring a bond or indemnity from an individual against liability under the new law. Violations of that provision may result in a \$1,000 fine for each individual who was required to pay the indemnity and an order to make restitution. Practices that may reflect an informal arrangement or scheme related to indemnification include kickbacks or suspicious or irregular contract employment arrangements. Thus, according to INS, employers who engage in such practices face heavier penalties than would accrue solely for knowingly hiring unauthorized aliens.

EEOC officials said that an employer who (1) decreases the wages of an unauthorized alien to offset the costs of an INS sanction or (2) pays an unauthorized alien less than a legal worker for the same job could only be charged with national origin discrimination under Title VII of the Civil Rights Act of 1964, if the practice (or practices) has the purpose or effect of discriminating on the basis of national origin. However, we estimate that about half of the Nation's employers of unauthorized aliens would not be covered under title VII because they have less than 15 employees.

DOL officials said that an employer could not be prosecuted for violating the Fair Labor Standards Act (FLSA) unless the aliens' wages were decreased below the federal minimum wage of \$3.35 per hour. For example, Labor officials said an employer who paid unauthorized aliens \$4 per hour and legal workers \$6 per hour for the same job could not be prosecuted under FLSA.

OSC said that employers reducing unauthorized aliens' wages also could not be prosecuted under IRCA's discrimination provision because IRCA (1) excludes from coverage unauthorized aliens and (2) applies to only employers' hiring and firing actions, not to working conditions.

Congress wanted strong enforcement of the laws that protect the working conditions of unauthorized aliens. IRCA's legislative history shows the

Chapter 3 Implementing Employer Sanctions
employer sanction provision was not intended to undermine or limit the existing protections for unauthorized workers in various labor laws such as the National Labor Relations Act (NLRA). In addition, the Supreme Court ruled that unauthorized aliens are entitled to the protections of the NLRA. (Sure-Tan, Inc. v. NLRB, (467 U.S. 883 (1984)). EEOC said that unauthorized aliens' working conditions are protected under Title VII of the Civil Rights Act.
Under IRCA, employers cannot be sanctioned for continuing to employ unauthorized aliens hired before November 7, 1986 (i.e., grandfathered aliens). No other employer in the Nation can hire these grandfathered aliens without being subject to the sanction provision. Thus, some employers of grandfathered aliens may reduce aliens' wages knowing the alien probably would not (1) leave to find another job, or (2) report the employer to a federal agency for fear of being deported.
INS' overall strategy and approach of continuing to educate employers and enforcing IRCA is satisfactory. Our employer survey supports INS' decision to (1) continue its educational efforts and (2) increase its emphasis on enforcement. INS' policy of allocating the majority of availa- ble sanction resources to identifying employers of unauthorized aliens also seems reasonable.
While we believe INS' overall strategy, including GAP, is satisfactory, we believe INS needs to improve its implementation of the law in the follow- ing three areas:
 INS' procedures do not require its investigators to review employer records to assure that employers have prepared all the required I-9s. However, some investigators, on their own, do routinely examine employers' records to determine if all required I-9 forms have been prepared. As a result of not requiring its investigators to verify that all required I-9s have been prepared, INS has no assurance that at the time of its visit, an employer is in compliance with IRCA. On the basis of our observation, the additional verification would not take much time. INS' current GAP procedures to measure compliance at the end of an inspection overstate the level of employers' voluntary compliance with IRCA's I-9 requirement. In using the GAP results to allocate enforcement resources, we believe INS should measure employer compliance at the time INS makes its initial visit. We found aliens' use of counterfeit or fraudulent documents in our five high alien population cities is a threat to IRCA's employment verification

	Chapter 3 Implementing Employer Sanctions
	system. The INS initiatives to determine the extent of the problem could be improved. For example, INS does not systematically identify and rec- ord the types of counterfeit or fraudulent documents aliens present when completing the I-9. Although we found the Social Security card was the document used most frequently by aliens, the documents used in other cities may be different. By collecting comparable data nationwide on the type and extent of such documents used by unauthorized aliens, INS can identify any changes needed to the verification system.
	DOL expects its inspectors to review payroll records to assure themselves that employers have prepared all the required 1-9s. However, our review showed that this is not always being done.
Recommendations	We recommend that the Attorney General direct the Commissioner of INS to
•	revise the guidance to INS investigators to require them to follow reason- able steps to determine if all required 1-9 forms have been prepared, such as requesting employer payroll records; modify GAP to measure compliance at the beginning of the inspection;
•	and begin systematically evaluating data on the extent unauthorized aliens are using counterfeit or fraudulent documents to complete the 1-9 form, including the types of documents used.
	We also recommend that the Secretary of Labor direct the WHD and OFCCP to ensure reasonable steps are taken to determine if all required I-9s have been prepared, such as reviewing employer records.
Agency Comments and Our Evaluation	In discussing the report with us, INS concurred with the report's recom- mendations. DOL said that its inspectors should refer to payroll records to ensure that all required I-9s have been prepared. They said that DOL will clarify its procedures to its inspectors. In our opinion, DOL's pro- posed action, if properly implemented, should address our recommendation.

Discrimination and Employer Sanctions

There were 286 discrimination charges filed with OSC as of September 19, 1988, and 148 discrimination charges related to IRCA filed with and investigated by EEOC as of September 15, 1988. Of these charges, 54 were filed with both agencies. OSC and EEOC are working on developing a memorandum of understanding to minimize duplicative investigation where charges involve both national origin and citizenship status discrimination. EEOC officials said that the memorandum should also ensure that all IRCA-related charges are properly referred. In addition, EEOC identified 15 IRCA-related charges filed with state and local human rights agencies. Other organizations have developed discrimination data.

On the basis of the employer survey responses, we estimate that since IRCA was passed in November 1986, 528,000 of the 3.3 million employers (or 16 percent) who said they were aware of the law began or increased employment policies or practices that may not be permitted under the law. For example, they initiated a policy of hiring only U.S. citizens and thereby were not complying with IRCA's policy to also hire aliens authorized to work.

However, the results of the survey cannot be relied on to show if the law has caused a pattern of discrimination because the responses to the survey questions cannot be verified or further refined so as to indicate the extent and impact of the practices. For example, we do not know the number of persons authorized to work who were not hired or were fired by these employers or who were otherwise affected by the reported practices. Therefore, the survey results may only be used to indicate that unfair employment practices may be occurring. In discussing our survey results, OSC and INS officials agreed that more needs to be done to explain IRCA's antidiscrimination provision to the public. EEOC officials also recognized the need for additional education.

We surveyed 104 state and local agencies that enforce discrimination laws in their respective jurisdictions. Of the 81 who responded to our questionnaire, 19 said that they were generally unfamiliar with IRCA's antidiscrimination provision. Furthermore, 44 had not received information about OSC's forms used in filing a charge. The Special Counsel recognizes that OSC needs to disseminate more information about IRCA's antidiscrimination provision.

We do not believe that discrimination charges and survey results, to date, show a pattern of discrimination. In addition, we do not believe that responding to the cases filed with OSC and EEOC, including their duplicated efforts in 54 cases, is an unreasonable burden for employers.

	Chapter 4 Discrimination and Employer Sanctions	
	We have devised an indicator to test whether employers' to tions may cause discrimination. We compared the state en- vice job placement rates of Hispanics and Asians before an with the placement rates for other ethnic groups in an effe- mine if differences occurred.	nployment ser- nd after IRCA
OSC and EEOC Investigate IRCA- Related Discrimination Charges	OSC is responsible for enforcing IRCA's antidiscrimination p is responsible for enforcing Title VII of the Civil Rights Ac its ban on national origin discrimination. Together they ha 434 IRCA-related discrimination charges. Of these, 54 charg with both agencies. Both OSC and EEOC recognize that incre- tion about IRCA is needed, which should include a coordina all concerned federal agencies, including INS, OSC, DOL, and ever, OSC had limited funds available to explain the antidi- provision of IRCA to the public.	ct of 1964 and ave received ges were filed eased educa- ited effort by EEOC. How-
OSC Activities	Not all OSC's discrimination charges appear to be related to sanctions. OSC's funding level has remained about the sam years 1988 and 1989. However, its operating budget has o about 12 percent.	e for fiscal
OSC Cases	As of September 19, 1988, osc had received 286^1 discrimin (See table 4.1.)	nation charges.
Table 4.1: Summary of OSC Charges		
	Classification of charge	Number
	Settlement reached	59 30
	More information needed	
	Under investigation	120
	Filed with administrative law judge ^b	8
	Total	286
	^a OSC lacked jurisdiction, determined charge unfounded, or had insufficient data to Six charges have been filed directly with an administrative law judge by the injured	investigate charge.
	^b One charge has been presented to the judge, and seven are awaiting a hearing. O also been filed with an administrative law judge by a third party. Source: OSC.	Dne of the seven has

¹Fifty-four of these charges were also filed with EEOC.

In addition, as of September 1988, OSC had filed pattern and practice of discrimination charges against three employers with an administrative law judge.

As of October 1988, the administrative law judge had rendered one discrimination-related decision. In this decision (Romo v. Todd Corporation), the judge ruled that the employee failed to qualify as a protected individual under IRCA's citizenship status discrimination provision.² Consequently, while the judge said that the employee was wrongfully fired, he found in favor of the employer because the charging party was not covered under IRCA.

Because charges filed with OSC may not be the result of employer sanctions, all charges cannot be used in deciding whether a pattern of discrimination caused by the sanctions exists. Thus, we reviewed all 119 charges filed with OSC as of May 2, 1988, to determine those that appear to be employer sanctions-related. Of these 119 charges, 62 involved persons who were fired, 48 involved persons who were not hired, and the remaining 9 charges related to other issues. Of these 119 charges, 68 were filed by the injured party. In addition, OSC investigated 12 charges against airline companies.

The 119 charges fall within three categories. We determined that 19 did not appear to be related to employer sanctions (section 101 of IRCA), 66 appeared to be related to employer sanctions, and in 34 cases we were unable to determine whether the charge was related to employer sanctions because of insufficient information. Additional evidence could result in our reclassifying some charges. An example of a charge covered under IRCA's discrimination provision that does not appear to be related to employer sanctions was an allegation by a newly legalized worker that an employer fired him because the employer preferred to employ only unauthorized aliens. Charges we considered to be employer sanctions-related usually included information in the allegation directly related to the I-9 process. For example, an employer allegedly would not accept the work authorization documents provided by the employee.

Of the 66 charges that appeared to be related to sanctions, 33 of the charges alleged that an employer refused to accept authorized work documents. Of these same 66 employer sanctions-related charges, 34 are

²OSC had initially determined that it did not have jurisdiction in this case. Due to a procedural change, OSC intervened after the charging party filed a complaint directly with the administrative law judge.

	still under investigation and 32 were closed. Of the 32 closed cases, 9 were closed because there was no reason to believe the charge was true, 14 were closed with settlement, and 9 were closed because OSC lacked jurisdiction. In most of the settled cases, the employer did not admit any wrongdoing but agreed to hire, rehire, or otherwise change hiring poli- cies. Of those charges that included settlement payments, we identified 11 charges where employers paid a total of \$35,660 to employees as compensation.
	In addition to investigating and litigating charges, OSC sent letters to 301 employers who required U.S. citizenship in their job advertisements in five major city newspapers. OSC found some of these employers were defense contractors who, for security reasons, are required to hire only U.S. citizens for some positions. However, many others misunderstood the provision in IRCA to mean they could have such a policy.
	osc's letters to employers explained the law and asked them to justify why the advertisements required U.S. citizenship status. Of the 213 responses to OSC's letter as of September 19, 1988, OSC decided that 135 of the employers' policies were justified. Another 41 said that they did not realize they were doing anything wrong and promised to correct the problem; OSC is considering investigating the remaining 37 cases. An OSC official said a second letter will be sent to those employers who did not respond to the first letter.
OSC Education Initiatives	OSC has taken several initiatives in fiscal years 1987 and 1988 to educate the public about IRCA's antidiscrimination provision, even though spe- cific funding was not provided for this purpose. These include (1) mail- ing about 5,000 information packets to various agencies; (2) developing a handbook (<u>Your Job and Your Rights</u>), in conjunction with INS, to be distributed to employees, employers, and other interested organizations and individuals; (3) making about 100 presentations before attorney and employer associations and other groups; (4) assisting in the development of a television video; and (5) airing radio advertisements. According to an OSC official, the advertisements, which INS paid for because OSC lacked funds, generated many telephone inquiries. OSC is also coordinating with INS and DOL to distribute information on IRCA's antidiscrimination provi- sion to employees and employers. In discussing this issue with us, the Special Counsel recognized a need to educate the public but said OSC has limited resources to do it. He also recognized that agencies such as EEOC, INS, and DOL could assist in educating the public but that there should be a coordinated education plan.

OSC Caseload and Funding	Initially, osc estimated in April 1988 that 180, 250, and 300 charges will be filed in fiscal year 1988, 1989, and 1990, respectively. As of Septem- ber 19, 1988, it exceeded its fiscal year 1988 initial estimate of 180 by 106 charges (or 59 percent). In discussing osc's future workload with us, officials recognized that their initial estimates were too low. In Septem- ber 1988, osc revised its projections to 290, 500, and 700 for the 3 fiscal years.			
	osc's fiscal year 1988 operating budget was \$2.345 million (\$2.044 mil- lion for fiscal year 1988 and a \$301,000 carryover from fiscal year 1987). For fiscal year 1989, osc requested \$3.369 million and 14 addi- tional positions—a requested funding increase of \$1.024 million, or 44 percent. The President's fiscal year 1989 budget request for osc was \$2.795 million and included funding for seven additional positions—an increase of \$450,000, or about 19 percent. According to osc, the Presi- dent's budget request would enable the office to pursue some additional independent investigations, but it did not represent adequate staffing for the anticipated workload. On the basis of recent congressional appropriations, osc estimates its fiscal year 1989 budget is \$2.064 mil- lion, or about what it received the previous year. According to osc, this represents a 12-percent decline from its fiscal year 1988 operating budget of \$2.345 million.			
	During fiscal years 1987 and 1988, OSC staff increased from 5 to 24 legal and administrative staff. As of the end of October 1988, OSC had 29 staff. As of September 19, 1988, the average caseload per attorney was about 20 with a range of 10 to 35 charges. According to the Special Counsel, the average workload per attorney should be from 12 to 14 charges, and more than 14 charges will negatively affect the quality of the investigations. According to the Special Counsel, OSC's first obliga- tion under the law is to investigate and litigate charges; if budget limita- tions occur, efforts to educate employers would be one of the first to be reduced. He also said that if the workload increases dramatically, OSC's fiscal year 1989 budget could preclude OSC from meeting its primary mission of investigating employers charged with discrimination.			
Charges Filed With EEOC	As discussed in chapter 1, EEOC handles national origin discrimination charges filed under Title VII of the Civil Rights Act. As of September 15, 1988, EEOC had received 148 charges for IRCA-related investigations. ³ (See table 4.2.)			
	³ Fifty-four charges were also filed with OSC.			

Classification of charge

No discrimination found

Table 4.2: Summary of EEOC Charges

36 Settlement reached^a 12 Withdrawn by charging party 7 Lacked jurisdictions 64 Under investigation or being processed 3 Administratively closed^b Total 148 ^aIn 23 cases, benefits were given to the individual. ^bAt the request of the charging parties, EEOC notified employers of the charging parties' right to sue. Source: EEOC Similar to OSC charges, not all EEOC national origin charges are related to the implementation of employer sanctions. We reviewed 38 IRCA-related charges that were in our 5 high alien population cities. Of these, we classified 14 charges as appearing to be employer sanctions-related, and 7 charges as not appearing to be employer sanctions-related. We were not able to classify the remaining 17 charges. As with the OSC charges, our determination could change on the basis of additional evidence. One of the IRCA-related cases was filed by an unauthorized alien. The person was fired from his job and had filed a charge with EEOC under title VII. EEOC found no cause to believe the person had been discriminated against. EEOC has taken the position that title VII (as opposed to IRCA) protects undocumented workers from discrimination based on race, color, sex, national origin, or religion. The Commission, however, has not yet determined the remedies available to such workers under title VII. In commenting on the draft report, EEOC officials said that it receives no funds and has no enforcement responsibilities under IRCA. However, the Commission has taken several initiatives since the law was passed to educate its staff, other human rights and fair employment agencies, and the public about the antidiscrimination provision in IRCA and its relationship to title VII. EEOC officials have participated in numerous outreach efforts, including radio programs and speeches to employer and civil rights groups and to the National and American Bar Associations. EEOC headquarters also initiated a conference for human rights agencies that, in part, addressed the antidiscrimination provision of IRCA and a nationwide teleconference seminar that included a discussion of the antidiscrimination provision. Headquarters staff also actively participated in

Number

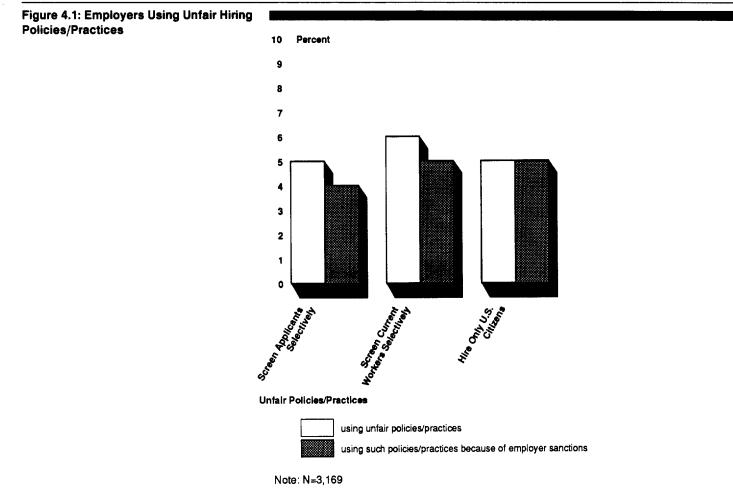
26

	Chapter 4 Discrimination and Employer Sanctions
	an interagency task force organized to assist INS in conducting a public information campaign on IRCA. In addition, EEOC has issued two policy guidance memoranda concerning IRCA, answered many telephone requests for information, and will soon be issuing brochures for employ- ers and employees that provide information about discrimination under both IRCA and title VII. EEOC field offices have also been involved in vari- ous outreach and education efforts. Field staff have distributed brochures and other information to the public and to state fair employ- ment agencies. Field staff have also participated in more than 80 confer- ences and panel discussions and in several radio and television programs. EEOC estimates that these field activities have reached over 400,000 people.
Overlap of Charges	IRCA requires that there be no overlap of charges between EEOC and DOJ on charges of unfair immigration-related employment practices based on national origin that arise from the same set of facts unless the charge is dismissed as being outside the scope of the particular agency's jurisdic- tion. ⁴ Of the 434 charges filed with OSC and EEOC, 54 charges are being investigated by both agencies. According to OSC and EEOC officials, both agencies may need to investigate the charge if it involves national origin and citizenship status discrimination.
	When a charging party alleges discrimination based on citizenship status and national origin and the employer has 15 or more employees, the charge can be investigated by both OSC and EEOC. OSC can investigate the charge that the employer discriminated against the individual because of citizenship status, and EEOC can investigate the charge that the employer discriminated against the individual because of national ori- gin. This situation occurs because EEOC does not have jurisdiction over citizenship status discrimination charges, and OSC generally does not have jurisdiction for national origin charges against employers with 15 or more employees. A limited memorandum of understanding, signed in April 1988, makes each agency the agent of the other for the purpose of the receipt of charges and satisfaction of the time limits for filing charges.
	According to EEOC officials, a final memorandum of understanding between OSC and EEOC is needed to establish procedures for ensuring the
	⁴ The administrative law judge's decision for the first administrative hearing on an IRCA discrimina- tion charge ruled that the overlap provision (see p. 41) applies only to national origin and does not preclude a charging party from filing under title VII for national origin and IRCA for citizenship (Romo v. Todd Corporation).

	Chapter 4 Discrimination and Employer Sanctions
	referral of all IRCA-related charges or portions of charges to the appro- priate agency. A memorandum of understanding is also needed to pro- vide for the coordination of investigations when a charge is properly filed before both OSC and EEOC to ensure that there is no overlap in the processing of such charges. EEOC believes that EEOC and OSC staff need detailed procedures to assist them in processing IRCA-related charges. Therefore, EEOC is currently in the process of developing a detailed mem- orandum of understanding with guidelines for establishing specific pro- cedures for the referral of relevant charges to the appropriate agency, and for the coordination of investigations that concern the same set of facts. Negotiations concerning the agreement are continuing. Although both agencies' staffs have coordinated on some investigations, 16 employers said to OSC that they had to respond to EEOC and OSC sepa- rately regarding the same charges.
Employer Survey May Show Unfair Employment Practices	Our survey showed that two major provisions in the law associated with discrimination were not clearly understood. Of the estimated 1.7 million employers who were aware of and reviewed information on the law, we estimate that 332,000, or 20 percent, were unclear about the authority to hire a U.S. citizen rather than an authorized alien when both are equally qualified, and 248,000, or 15 percent, were unclear about the penalties for employers who discriminate.
	In addition to identifying problems in understanding the law, our survey results also indicated that since November 1986 an estimated 528,000, or 16 percent, of the 3.3 million employers who were aware of the law reported beginning or increasing policies or practices that may not be permitted under the law. Specifically, employers said they (1) asked only foreign-looking or -sounding job applicants to present work authori- zation documents, (2) asked only current workers who were foreign- looking or -sounding to present work authorization documents, and (3) began a new policy to hire only U.S. citizens.
	Unfair hiring practices were generally not related to employers' state, industry, or business size but were generally related to employers' knowledge of IRCA's I-9 verification requirements and previous INS visits. Further, those employers who responded that they had fired grandfathered employees for not having work authorization documents were located in the five high alien population states.

The number of respondents who said they began or increased these unfair practices because of employer sanctions is too small to be projected to the population of U.S. employers. Most of the respondents, however, indicated that they began or increased the unfair practice because of sanctions. Of the 161 respondents who said they began to ask only foreign-looking or -sounding job applicants to present work authorization documents, 136 (or 85 percent) said they did so because of sanctions. Of the 178 respondents who said they began to ask only foreignlooking or -sounding employees for documents, 152 (or 85 percent) said they began or increased this practice primarily because of sanctions. Similarly, of the 169 respondents who said they began a policy to hire only U.S. citizens, 151 (or 89 percent) said they did so primarily because of sanctions. (See figure 4.1.)

On the basis of our survey, no consistent pattern of unfair hiring practices exists between the five high alien population states and industries and other states and industries, as shown in table 4.3 and table 4.4. Similarly, there is no consistent pattern of unfair employment practices by number of employees, as shown in table 4.5.



Source: GAO Employer Survey, Spring 1988.

Table 4.3: Employer Responses to Unfair Employment Practices by State

Employers by states					
CA	FL	ТХ	NY	IL	Other
519,000	216,000	369,000	252,000	197,000	1,316,000
53,000	29,000	16,000	30,000	20,000	66,000
10	13	4	12	10	5
506,000	211,000	369,000	249,000	196,000	1,316,000
78,000	20,000	16,000	25,000	22,000	82,000
15	9	4	10	11	6
515,000	212,000	352,000	249,000	195,000	1,304,000
73,000	23,000	38,000	13,000	22,000	110,000
14	11	11	5	11	8
	519,000 53,000 10 506,000 78,000 15 515,000 73,000	519,000 216,000 53,000 29,000 10 13 506,000 211,000 78,000 20,000 15 9 515,000 212,000 73,000 23,000	CA FL TX 519,000 216,000 369,000 53,000 29,000 16,000 10 13 4 506,000 211,000 369,000 78,000 20,000 16,000 15 9 4 515,000 212,000 352,000 73,000 23,000 38,000	CA FL TX NY 519,000 216,000 369,000 252,000 53,000 29,000 16,000 30,000 10 13 4 12 506,000 211,000 369,000 249,000 78,000 20,000 16,000 25,000 15 9 4 10 515,000 212,000 352,000 249,000 73,000 23,000 38,000 13,000	CA FL TX NY IL 519,000 216,000 369,000 252,000 197,000 53,000 29,000 16,000 30,000 20,000 10 13 4 12 10 506,000 211,000 369,000 249,000 196,000 78,000 20,000 16,000 25,000 22,000 15 9 4 10 11 515,000 212,000 352,000 249,000 195,000 73,000 23,000 38,000 13,000 22,000

^aThese are estimates.

^bThese employers responded that they began or increased asking only foreign-looking or -sounding job applicants to prove they were authorized workers.

^cThese employers responded that they began or increased examining work authorization documents of only foreign-looking or -sounding current workers.

Source: GAO Employer Survey, Spring 1988.

Table 4.4: Employer Responses to Unfair Employment Practices by Industry

			Employers by	y industry	· - 19-13	
Type of unfair employment practice	Construction	Farming	Food processing	Garment	Hotel/ restaurant	Other
Screen job applicants selectively				· · · · · · · · · · · · · · · · · · ·		
Universe	208,000	39,000	9,000	8,000	92,000	2,513,000
Respondents ^{a,b}	12,000	5,000	1,000	1,000	12,000	183,000
Percent	6	13	11	13	13	7
Screen current workers selectively	······································			····	····	
Universe	212,000	39,000	9,000	8,000	90,000	2,489,000
Respondents ^{a,c}	18,000	5,000	1,000	1,000	10,000	208,000
Percent	8	13	11	13	11	8
Hire only U.S. citizens						
Universe	207,000	38,000	9,000	8,000	90,000	2,477,000
Respondents ^a	27,000	3,000	1,000	1,000	9,000	239,000
Percent	13	8	11	13	10	10

^aThese are estimates.

^bThese employers responded that they began or increased asking only foreign-looking or -sounding job applicants to prove they were authorized workers.

^cThese employers responded that they began or increased examining work authorization documents of only foreign-looking or -sounding current workers.

Source: GAO Employer Survey, Spring 1988.

Table 4.5: Employer Responses to UnfairEmployment Practices by Number ofEmployees

Type of unfair employment				
practice	1-3ª	Number of en 4-9	10-50	51 or more
Screen job applicants selectively				
Universe	743,000	825,000	825,000	314,000
Respondents ^{b.c}	41,000	69,000	89,000	6,000
Percent	6	8	11	2
Screen current workers selectively				
Universe	742,000	809,000	821,000	313,000
Respondents ^{b.d}	45,000	65,000	100,000	22,000
Percent	6	8	12	7
Hire only U.S. citizen	S			
Universe	736,000	807,000	812,000	308,000
Respondents ^b	64,000	106,000	73,000	27,000
Percent	9	13	9	ç

^aThese employees are not covered by IRCA's antidiscrimination provision.

^bThese are estimates.

^cThese employers responded that they began or increased asking only foreign-looking or -sounding job applicants to prove they were authorized workers.

^dThese employers responded that they began or increased examining work authorization documents of only foreign-looking or -sounding current workers.

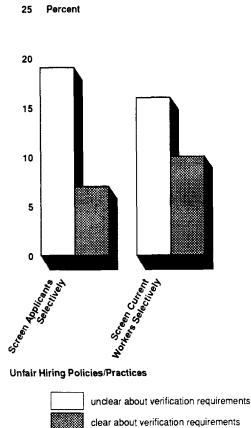
Source: GAO Employer Survey, Spring 1988

Employers who expressed a lack of clarity about the 1-9 verification requirements more frequently reported asking only foreign-looking or -sounding job applicants and current workers for work authorization documents. (See fig. 4.2.) Also, employers who responded that INS had visited them to determine employment of unauthorized aliens more frequently asked only foreign-looking job applicants and current workers for work authorization documents than those not visited by INS. (See fig. 4.3.)

INS officials, in commenting on the report, said that the survey did not identify whether the INS visit occurred before or after the act was passed. Therefore, employers visited prior to IRCA may not have been informed about the verification process when completing the questionnaire.

In addition, although these figures are not projectable to our universe, 134 employers who responded to our survey said they fired workers because they lacked proper work authorization documents. Of the 134,

Figure 4.2: Employers' Lack of Understanding of IRCA May Influence Unfair Hiring Policies/Practices

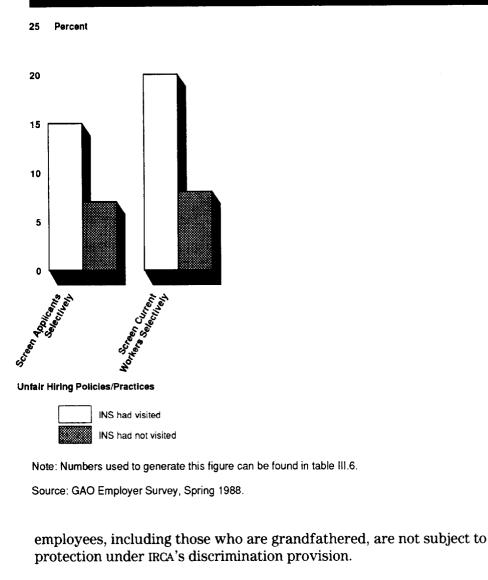


Note: Numbers used to generate this figure can be found in table III.6.

Source: GAO Employers Survey, Spring 1988.

35 employers said that the fired workers were hired prior to November 7, 1986. We believe these employers' firings may have been illegal because IRCA exempted all employers from the I-9 work authorization requirements for its employees hired before November 7, 1986. As a result, IRCA did not provide employers with a legal basis to fire these employees. While these firings may be illegal, we do not know how many of the fired grandfathered employees were authorized workers and thus covered by the antidiscrimination provision. As a result, this data by itself may not be used as evidence of a pattern of discrimination. In commenting on the report, an INS official said the employer survey did not determine whether the employer required work authorization prior to IRCA. According to OSC officials, unauthorized





Other Organizations
ProvidingIn addition to data collected by OSC and EEOC and our survey, other fed-
eral, state, and local agencies and private organizations have provided
IRCA-related discrimination data. These include DOL, INS, state and local
human rights agencies, and public interest groups that assist
immigrants.

	Chapter 4 Discrimination and Employer Sanctions
DOL	When DOL inspects employers' I-9 forms, it looks for evidence of "dispa- rate treatment" and reports it to INS. INS is to report the suspected dispa- rate treatment to OSC. In our review of 4,130 ESA-91 forms at INS' district offices in our 5 high alien population cities, we found that DOL marked 3 forms "disparate treatment" and INS had not forwarded them to OSC.
INS	INS officials have taken, or are planning, several actions to educate the public as well as its own officials about IRCA's antidiscrimination provision. These actions include
	 providing a description of IRCA's antidiscrimination provision in over 7 million handbooks distributed to employers; sending an antidiscrimination message in INS information packages distributed to 12,000 colleges and universities nationwide; sending a half million copies of an OSC and INS pamphlet, Your Job and Your Rights, to INS, EEOC, and DOL offices, as well as other interested organizations; sending a memorandum to all INS employees that contained information on IRCA's antidiscrimination provision and the "800" phone number for OSC; and making and distributing public service announcements to English and Spanish language radio and television stations in 36 markets nationally. For fiscal year 1987, INS spent about \$60,000 to educate the public and its staff about IRCA's antidiscrimination provision.
	In August 1988, we discussed with INS officials the preliminary results of our employer survey, which suggested that some employers may be engaging in unfair employment practices. In response, INS officials said that greater emphasis needs to be placed on educating the public on the antidiscrimination provision. INS is taking or has taken several actions. These actions include the following:
	 It developed an employer handout with OSC on antidiscrimination for distribution in the course of employer education efforts (e.g., GAP and DOL inspections). It developed a videotape presentation on discrimination to be reviewed by all INS employees who come into contact with the public, including sanctions enforcement personnel. It is developing material on the antidiscrimination provision for incorporation into speeches given by INS personnel on employer sanctions.

	Chapter 4 Discrimination and Employer Sanctions	
	According to INS officials, INS is working with OSC and DOL to deve comprehensive education program.	elop a
State and Local Human Rights Agencies	We surveyed 104 state and local human rights agencies that enfo state and local antidiscrimination laws to determine the extent to they were aware of IRCA's antidiscrimination provision. Of the 81 responded, 30 indicated that they were greatly or very greatly fa with the antidiscrimination provision in IRCA but 7 said they had no familiarity. Thirty-seven indicated that they did not have 080 address, and 42 did not have 080's 800 telephone number. Forty- not have the 080 form to file a citizenship status discrimination of Six reported that they referred a complaint to 080. Fifty-nine age said they had received information about IRCA's antidiscrimination vision from EE00. Thirty-four said that IRCA's provision, authorizing an employer t U.S. citizen rather than an authorized alien when both are equal fied, could conflict with their antidiscrimination laws. For exam- respondent said that "if this is done consistently, without a defe- legitimate business necessityit would have an adverse impact of fied foreign-born applicants."	o which l who amiliar l little or C's -four did charge. encies ion pro- co hire a lly quali- ple, one ensible
	In addition to the survey, five EEOC district offices reported 15 $_{\rm H}$ related charges had been filed with state and local agencies. (See 4.6.)	
Table 4.6: State and Local IRCA-Related		
Charges	Agencies	Number
	New York State Division of Human Rights Nebraska Equal Opportunity Commission	10
	California Department of Fair Employment and Housing	2
	Corpus Christi Human Rights Agency, Texas	1
	Ohio Civil Rights Commission	1
	Total	15
	Source: EEOC.	
Center for Immigrants Rights	The Center for Immigrants Rights, located in New York City, ope an employer sanctions telephone line to collect complaints of IRC related discrimination and abuse. From June 1988 to August 198 Center reported that it received 18 calls from workers who said	2A- 88, the

	Chapter 4 Discrimination and Employer Sanctions	
	they were authorized to work but were fired or not hired because (1) employers refused to accept work documents other than INS alien registration cards or U.S. passports or (2) workers had lost their immi- gration papers and had no other acceptable proof of work eligibility. The Center also received 45 calls dealing with workplace abuses, such as nonpayment of full wages and firing of grandfathered workers. We did not verify the actual complaints. The Center believes that reported inci- dents of discrimination and abuse understate the discrimination problem because workers (1) have not been educated about their rights, (2) do not recognize discrimination, (3) do not know where to seek assistance when employers discriminate, or (4) are too frightened to complain.	
Mexican American Legal Defense and Educational Fund	The Mexican American Legal Defense and Educational Fund (MALDEF) is a nongovernmental organization that, among other things, provides legal assistance to Mexican Americans and other Hispanics involved in employment discrimination suits or complaints. In conjunction with the American Civil Liberties Union and a Los Angeles based coalition con- cerned with immigration reform, they received 194 complaints about IRCA-related employment practices between November 1986 and Septem- ber 1988. In 148 cases the workers had work authorization, but 46 workers did not. In addition, 100 workers had been working for their employers before IRCA was enacted.	
	The type of employers' action included:	
	 penalizing employees for previous use of false documents or aliases, requiring work documents of grandfathered individuals who were not authorized to work, accusing employees of using fraudulent documents that were valid, and favoring U.S. citizens over noncitizens. 	
	According to the project report, in 73 of the cases the employers demanded more documents than the law requires or requested specific documents that the law does not permit. The analysis also cited instances where INS' actions may have worsened the problem. For example, in some cases legitimate INS documents with typographical errors caused the employer to suspect forgery. In other cases, there were lengthy delays in replacing lost or stolen immigration documents.	
	Fifty-four of the cases were filed with OSC, EEOC, state or local antidis- crimination agencies, unions, or other organizations. The report also emphasized that as with all discrimination, the number of reported	

	Chapter 4 Discrimination and Employer Sanctions	
	cases probably represents only a small fraction of the total numb incidents. It stressed that this is especially likely with IRCA-related crimination, given the newness of the law and the lack of widespu- publicity about its antidiscrimination provision.	d dis-
	In addition to the 194 cases in Los Angeles, MALDEF's Chicago offi vided data on 58 discrimination charges filed there from April 19 August 1988. (See table 4.7.)	-
Table 4.7: Chicago MALDEF Cases, April		
1987 to August 1988	Type of complaint	Number
	Employees fired	27
	Persons not hired, suspended, or threatened with dismissal	12
	Employees lost seniority	6 3
	Employer requested more documentation than law requires	
	Other employment practices Total	10 58
	Source: MALDEF.	
Chicago Commission on Human Relations	The City of Chicago authorized the Chicago Commission on Humations to act as a clearinghouse for IRCA discrimination complaints formation of the Commission, its staff have undertaken an informand outreach program. It mailed a detailed description of the Consion's service and purpose to more than 200 ethnic and communinizations. The Commission has also contacted more than 350 Chiemployers to inform them of their rights, duties, and obligations ant to IRCA. As of July 31, 1988, the Commission had received 122 alleged IRCA discrimination-related complaints. Those complaints involved	. Since nation nmis- ty orga- cago pursu- 2
•	 22 cases of employers refusing to accept work authorization doct 22 legalization applicants who lost seniority benefits and/or wag 24 legalization applicants who resigned because of employer harassment, 18 Mexican-origin people who were asked for documentation wh others were not, 1 white male who was hired over an equally qualified Mexican- American citizen, and 	es, ile

	Chapter 4 Discrimination and Employer Sanctions
	Of the 122 alleged discrimination charges, the Commission resolved 63, had 13 under investigation, and referred 46 to other agencies. INS officials said that the I-9 verification process applies to all new employees.
State of Illinois	The Illinois General Assembly made the Illinois Department of Human Rights and the Human Rights Commission responsible for gathering and reporting to GAO information on IRCA-related discrimination. The Depart- ment and the Commission held three public hearings between July 1, 1987, and June 30, 1988. As a result, they reported that charges of dis- crimination based on individuals' national origin have increased because of IRCA. Eight IRCA-related discrimination charges had been filed with the Department as of August 31, 1988. They said that this number does not represent the true scope of the unlawful discrimination problems that IRCA has caused. Many immigrants, who have been subjected to discrimi- nation, fear the government and are reluctant to come forward to seek relief.
New York State Assembly Task Force	The New York State Assembly Task Force on New Americans, in con- junction with several community organizations, ⁵ sponsored a public hearing on November 2, 1987, to assess the effects of employer sanc- tions in the State of New York on employers and employees, immigrants and U.S. citizens, and unauthorized and legal residents. During the hear- ing, several advocacy groups and individuals gave testimonial evidence on the following:
	 Sanctions are leading to the intimidation and unnecessary firing of unauthorized workers hired before IRCA. Fear of sanctions can lead to discrimination against legal immigrants. Employer ignorance of acceptable documents for proof of legal status is creating hardships for legal immigrants. U.S. citizens, especially Puerto Ricans in the New York City area, are suffering discrimination due to employer sanctions. According to the testimony, many employers do not know that Puerto Ricans are U.S. citizens and are unaware of what documents are acceptable as proof of citizenship. Employer sanctions have made employers fearful of assisting current and past undocumented employees with their legalization applications.

⁵These organizations included the Center for Immigrants Rights, Inc., the Asian American Legal Defense and Education Fund, and the Northern Manhattan Coalition for Immigrants Rights.

	Chapter 4 Discrimination and Employer Sanctions
*	• INS had not done an adequate job of educating employers about IRCA's sanction and the antidiscrimination provisions.
	The hearing report did not discuss the actions, if any, taken by the indi- viduals to file their complaints with a government agency.
Antidiscrimination Burden on Employers	IRCA's antidiscrimination provision provides protection to employees against possible national origin or citizenship status discrimination that may occur with respect to hiring, referral, recruitment, or discharge. However, according to Chairman Rodino, the congressional conferees were apprehensive that the provision might be used as a tool to harass employers. Therefore, Congress included a provision for awarding attorneys' fees if the losing party's argument "is without reasonable foundation in law or fact." This particular language was intended to discourage law suits to harass employers. As of October 1988, one case has been adjudicated (<u>Romo v. Todd Corporation</u>).
State Employment Service Placement Rates	Employment service placement rates in four high alien population states that had comparable data before and after IRCA did not change signifi- cantly for Hispanics and/or Asians in relationship to other ethnic groups. ⁶ In addition, the Commonwealth of Puerto Rico's Department of Labor and Human Resources refers Puerto Rican job applicants to employers and has offices in Chicago, Cleveland, New York, and Phila- delphia. Table 4.8 shows job referral data provided by a Commonwealth official for Puerto Ricans in New York City. Data for fiscal years 1987 and 1988 do not show a decrease in the placement rate compared to pre- IRCA years. However, because we are looking at aggregate information, the data may not detect minor changes and are not adjusted to account for changes in New York's economy. Therefore, the data may not iden- tify discriminatory practices.

⁶A New York State employment service official stated that comparable data on placements before and after IRCA were not available. As a result, we did not include New York State employment service data in our analysis.

Table 4.8: Puerto Rican Job Referral Datain New York City

	Numbe	r of Puerto Ricans	5
		Employed	loyed
July to June	Referred	Number	Percent
Fiscal year			
1984	2,159	1,219	56
1985	2,186	1,262	58
1986	2,482	1,344	54
1987	3,200	1,910	60
1988	3,739	2,175	58
Totals	13,766	7,910	57

Source: Commonwealth of Puerto Rico's Department of Labor and Human Resources.

Conclusions

To date, the charges filed with OSC and EEOC and data on IRCA-related discrimination do not show the law has caused a pattern of discrimination. While our survey shows that about one of every six employers surveyed apparently has begun or increased unfair employment practices, the survey cannot be relied on to determine if IRCA caused a pattern of discrimination. It does not show the number of authorized workers who were fired or not hired or were otherwise affected by the reported practices. Nevertheless, policymakers should be concerned about employers who may have begun or increased these unfair practices. For our third annual report, we will continue to analyze the available data to determine if the law caused a pattern of discrimination. However, the methodological problems discussed above and in chapter 2 may preclude us from determining whether such a pattern exists.

Our survey results showed that employers, who were aware of the law, were unclear about the (1) authority to hire a U.S. citizen rather than an authorized alien when both are equally qualified (about 332,000) and (2) discrimination penalties under IRCA (about 248,000). In addition, information provided by private organizations indicates that authorized workers may not understand IRCA's antidiscrimination provision. As INS significantly increases enforcement of sanctions, it is important that the public receive the necessary information to avoid discriminatory practices.

To help assure the Nation's employers do not react to INS' increased enforcement of sanctions by concurrently increasing discrimination, we believe that a more coordinated federal effort is needed to educate the

	Chapter 4 Discrimination and Employer Sanctions
	 public about IRCA's antidiscrimination provision. If this is done, employers may be less likely to engage in unfair employment practices, and persons discriminated against should know about OSC and the legal remedies in IRCA. In discussing our preliminary survey findings of unfair employment practices with INS, DOL, OSC, and EEOC officials, they agreed more needs to be done to explain IRCA's antidiscrimination provision to the public. While the actions INS and OSC have taken to date in response to our survey should help, we believe a more comprehensive multiagency educational effort is needed. In our opinion, the 434 cases filed with OSC and EEOC, including their duplicated efforts in 54 cases and the 1 adjudicated case, are not an unreasonable burden for employers.
Recommendation	We recommend that the Attorney General direct the Special Counsel to develop, in conjunction with other federal agencies, including EEOC, INS, and DOL, a coordinated strategy to educate the public about IRCA's antidiscrimination provision and develop a plan for carrying out the strategy, including a budget. OSC should submit this information to the Director of OMB for consideration during the federal budget process because no specific appropriation exists for education and more than one agency is involved.
Agency Comments	OSC agreed with our recommendation and it, along with INS, EEOC, and DOL, recognized the need for continued education.

Employer Sanctions' Burden on Employers

Congress was concerned about the regulatory burden the law placed on the Nation's estimated 7 million employers to complete I-9 forms for all new employees. The law requires us to report on our review of the implementation of the employer sanction provision for the purpose of determining, among other things, whether the regulatory burden created by this provision is "unnecessary."

To determine if the burden resulting from completing I-9 forms is unnecessary, we (1) identified employers' costs to complete the I-9 forms and (2) developed indicators of the law's effectiveness in decreasing the employment of unauthorized aliens and/or illegal migration to the United States.

In principle, the burden resulting from employer sanctions (e.g., preparation of an I-9) may not be necessary if it could be proven conclusively that the law has not significantly decreased the employment of unauthorized aliens and/or their flow into the United States below what the levels would have been without the law.¹ For example, if the same number of unauthorized aliens find jobs through use of counterfeit or fraudulent documents as they would without the I-9 requirement, then the burden of preparing the I-9 would be unnecessary. Although it is unlikely that we will find conclusive evidence, we continue to monitor the employment and flow of unauthorized aliens before and after IRCA using two indicators: (1) INS' alien apprehension rate and (2) employers' reliance on authorized workers.²

Costs

Our questionnaire results provide data on the time employers take to complete the I-9, number of I-9s prepared, and their start-up costs associated with implementing the law. INS estimated employers' annual costs to obtain, complete, and store I-9s at \$182 million,³ of which \$169 million was for personnel costs to prepare the I-9. Our estimate of employers' personnel costs to complete the I-9s is comparable to INS' estimates.

³SBA developed a \$675 million cost estimate for the recordkeeping requirements of a similar immigration bill in 1985. The difference between SBA's and INS' cost estimates is due to different assumptions about the hourly cost to complete a form. SBA used \$40 per hour versus INS' \$10 per hour.

¹Six countries and Hong Kong reported that if they had not enacted employer sanction laws, the problem of aliens working illegally would be greater than it was. <u>Illegal Aliens: Information on Selected Countries' Employment Prohibition Laws (GAO/GGD-86-17BR, Oct. 28, 1985)</u>.

²The unauthorized alien population indicator in our first report has been deleted because there was insufficient data to measure changes after IRCA.

Table 5.1 shows the time employers, who were aware of the law and had employees, estimated to complete an I-9.

Table 5.1: Time Employers Took to Complete I-9

Minutes	Percent of employers	
Less than 10	51	
At least 10 but less than 20	31	
At least 20 but less than 30	6	
At least 30 but less than 40	1	
40 or more	2	
Do not know	9	
Total	100	

Note: Percent based on an estimated 1.5 million employers responding to the survey question.

Source: GAO Employer Survey, Spring 1988

INS estimated that employers would take an average of 15 minutes to complete an 1-9. If INS had used our response data to estimate the cost to complete the I-9, the costs would have been about the same-\$152 million using our response data compared to \$150 million using INS' estimate—for 89 percent of the employers who could estimate the time to complete the 1-9 and who took less than 40 minutes. To calculate our estimate we used (1) the high end of the time range rounded to the nearest 10 (e.g., 10 minutes for those employers who estimated their time to complete the I-9 at from 1 to less than 10 minutes) and (2) the estimated new hires to be 67.5 million who are required to have 1-9s. Also, we assumed that the employers hired the 67.5 million people in the same distribution as the time it took employers to complete the 1-9 (e.g., 51 percent of the employers who took less than 10 minutes to complete the 1-9 also hired 51 percent of the 67.5 million people). We multiplied the time to complete the I-9s by the number of new employees for each interval. We used \$10 per hour to calculate the total cost for preparing the I-9s for 89 percent of the 67.5 million new employees. Eleven percent did not respond or took more than 40 minutes to complete the 1-9, and therefore we could not estimate the time.

Table 5.2 shows the number of 1-9s employers prepared to comply with IRCA for those employers who were aware of the law and had employees.

Table 5.2: Number of I-9s Prepared

Number of I-9s prepared	Percent of employers ^a
5 or less	46
6 - 10	19
11 - 20	14
21 - 50	14
51 or more	8
Total	100

Note:Percent based on an estimated 1.4 million employers responding to this survey question. ^aTotal exceeds 100 percent due to rounding.

Source: GAO Employer Survey, Spring 1988.

On the basis of our survey, we estimated that 82 percent of the 3.1 million employers had no start-up costs. However, table 5.3 shows the start-up costs of those who incurred them.

Table 5.3: Start-Up Costs		
	Dollars	Percent of employers
	less than 50	24
	51 to 100	16
	101 to 200	16
	201 to 500	22
	more than 500	22
	Total	100
	Note:Percent based on an estimated 300,000 employers responding	to this survey question.
	Source: GAO Employee Survey, Spring 1988.	
Employers Complain About Regulatory Burden	pared less than six I-95. As shown in table 5.3, 50 ers who had start-up costs said their start-up co Start-up costs include paying overtime, purchas filing cabinets, and hiring consultants.	osts were less than \$201.
	On the basis of our survey, 44 percent of the est employers said it was easy to find authorized we passed, while 4 percent said it was difficult. Sor expressed concern that compliance with the law law has affected the labor supply. The following employer views provided in their survey respon	orkers since the law was ne of the employers v is a burden and/or the g are examples of

Chapter 5 Employer Sanctions' Burden on Employers

"Most employers are struggling to find new employees to replace the illegal employees that they had fired or laid off."

"Compliance [with the law] is no big thing, but when added to all the other requirements an employer has to adhere to, the burden is getting heavy!"

"I resent being forced to be an unpaid immigration agent of the U.S. Government."

"This law is illogical and very burdensome. It seems to me that the employer requirements of having every new hire fill out an I-9 is stupid. If the government cannot do its job, to keep illegal aliens out of the country, why force business to do its job?"

"Employers are far too overloaded with government reports, etc. to be Immigration Agents as well."

"Industry as a whole and this company . . . has been adversely influenced since the labor pool has shrunk due to the restrictions imposed under this law. Thus, capacity utilization of plant is only some 75% and wages demanded by qualified personnel have increased some 15%. Unfortunately, the consumer has to pay for these added costs."

"While we understand that the laws' intent is to protect authorized workers and avoid discrimination toward authorized workers, we seldom even have an applicant that is questionable. This law, in our area, is just another thorn in the side to small business. If you keep this up we'll all have to work for the government."

"I think it is unrealistic for this law to require the employer to have I-9 forms filled out and then expect the employer to pay to get the forms. If you want the information then you should make the forms available at no charge."

"If I, as an employer, am required to have forms completed, it should be easy for me to get forms. It isn't."

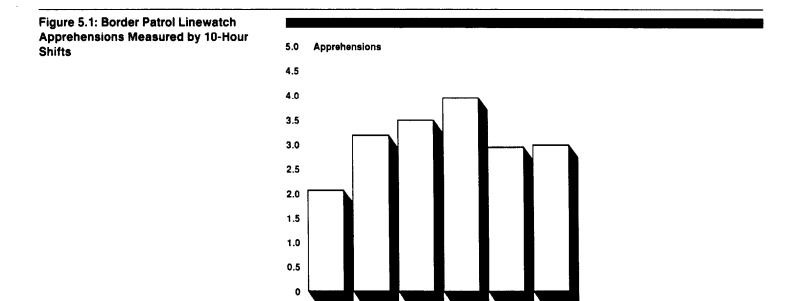
"I have one major problem with the law and that is the nature of the documentation required. We are a small city in a rural area. . . Many of our potential employees do not drive. Therefore, they do not have driver's license[s]. Most are women, therefore few have military cards. . . I'm turning away 50% of applicants because of this and terminating another 10% within 24 hours because they fail to produce it as promised. . . Something else has to be made available to citizens-you're penalizing them."

In contrast to these employer complaints, INS finds the I-9 form requirement can be a valuable enforcement tool in locating unauthorized aliens and their employers. For example, according to an INS official in Los Angeles, information about aliens gained during an I-9 inspection can be

	used in court to prove probable cause for a judge to issue a search war- rant. Once the warrant is issued, INS can examine the employers' payroll records and interview the suspected unauthorized workers.
Effectiveness	It is too soon to tell whether the requirement in IRCA for employers to complete the I-9 form will reduce unauthorized alien employment or migration. As discussed in chapter 3, 22 percent of the Nation's employ- ers surveyed in late 1987 and early 1988 did not know the law was passed in 1986. Of those employers who did know, about 50 percent were not completing all required I-9 forms. In addition, for those employ- ers in our review who INS visited in five high alien population cities, 61 percent of the unauthorized alien employees hired after IRCA did not complete I-9 forms. The remaining 39 percent of unauthorized aliens hired after IRCA provided, or were suspected of providing, counterfeit or fraudulent documents to complete I-9 forms.
	We cannot determine from INS' records the number of unauthorized aliens who were not hired as a result of the I-9 requirement. However, if the I-9 form does deter unauthorized aliens from finding work or enter- ing the country illegally, our two indicators of employer sanctions' effec- tiveness should show (1) a decrease in INS' alien apprehension rate and (2) a decrease in employers' reliance on unauthorized workers. However, as discussed below, so far the indicators are inconclusive. Even if more employers begin complying with the I-9 requirement in 1989, it is unlikely that we will be able to determine the impact on illegal immigra- tion and employment in our third and final report to Congress.
Potential Indicators of Employer Sanctions Effectiveness	As part of our analysis of regulatory burden, we are monitoring the extent to which employer sanctions appear to be achieving Congress' objective of reducing unauthorized alien employment and migration to the United States. We selected two indicators of the law's effectiveness in addressing this objective:
	 the rate that INS apprehends unauthorized aliens per work hour and employers' reliance on legal labor sources rather than unauthorized alien labor.⁴
	⁴ In our first report we used data on employers' use of public employment agencies as an indicator of authorized employment. It has been deleted from this report because not all states are opting to prepare I-9s for employers.

	Caution should be exercised in using these indicators because measuring them is difficult, and changes may be influenced by factors other than employer sanctions. As a result, it may not be possible to attribute changes solely to IRCA. For example, economic or political conditions in other countries could affect the flow of aliens into the United States. Accordingly, changes in the indicators can only be used as a rough gauge of employer sanctions' effectiveness.
INS Apprehensions	This year, we continued measuring changes related to INS' apprehensions in two ways.
	1. If employer sanctions are effective in reducing job opportunities for unauthorized aliens, fewer aliens will attempt to enter the country ille- gally to search for work. One measure of the flow of aliens attempting to enter the country is Border Patrol "linewatch" alien apprehensions mea- sured by 10-hour shifts. Linewatch is an INS Border Patrol operation in which its agents set up surveillance on major crossing points at or near the border to apprehend aliens who illegally enter the country.
	Figure 5.1 shows INS Border Patrol linewatch apprehensions measured by 10-hour shifts for the fiscal years 1983 to 1988. The data show that alien apprehensions per 10-hour shift decreased after the passage of IRCA.
	2. If employer sanctions are effective in reducing the number of aliens employed illegally, then the number of aliens INS arrests who are work- ing illegally should decrease. INS data indicate the number of aliens arrested, who were employed illegally, has decreased per investigator hour since the passage of IRCA in November 1986.
	In our survey, most employers (69 percent) said they had no basis to judge whether or not employer sanctions have been effective. However, about 8 percent of the employers surveyed who were aware of the law said employer sanctions have been effective to a great or very great extent in reducing the number of working unauthorized aliens. After we survey employers again in 1989, we plan to determine whether this per- centage increased and include the results in our third annual report.
Reliance on Authorized Workers	We measured changes in employers' reliance on authorized workers in three ways.

Chapter 5 Employer Sanctions' Burden on Employers



Note: FY 1988 represents 9 months of data.

1985

1986

1987

1988

1984

Source: INS.

1983

Fiscal Year

1. If employer sanctions are effective in reducing the number of aliens employed illegally, then the percent of nonimmigrants (visitors) who receive visas to enter the country each year but subsequently become illegally employed might decrease. For example, if employers verify the employment eligibility for all new employees, fewer visitors should find illegal employment and overstay (violate) their visas.

Table 5.4 represents estimated visa violation rates for October through March during the years 1984 to 1987 for five countries.⁵ The countries were selected on the basis of having a high number of estimated visa violations.

⁵This 6-month period was selected because, according to an INS official, visa violations occur more frequently during the summer months and a 6-month period better reflects the changes in estimated violations.

Chapter 5 Employer Sanctions' Burden on Employers

Table 5.4: Nonimmigrant Visa ViolationRates (By Country)

Country	Years	Arrivals	Estimated visa violations	Percent
Canada	1984	29,302	5,559	19
	1985	31,538	5,130	16
	1986	26,867	3,329	12
	1987	25,594	3,197	13
Haiti	1984	31,919	3,938	12
	1985	32,061	4,480	14
	1986	33,647	5,884	18
	1987	35,478	5,554	16
Mexico	1984	292,301	20,766	7
	1985	384,407	9,022	2
	1986	347,769	14,661	4
	1987	340,434	15,381	5
Philippines	1984	42,239	6,015	14
	1985	46,408	5,769	12
	1986	49,175	7,118	15
	1987	52,091	6,398	12
Poland ^a	1984	13,114	4,261	33
	1985	22,721	9,438	42
	1986	25,917	10,649	41
	1987	27,757	8,836	32

^aNonimmigrants from Poland were permitted to remain in the country temporarily for humanitarian or other reasons. Source: INS.

2. SSA issues special nonwork Social Security cards to legal alien nonimmigrants who are not authorized to work but who need the number for other reasons (e.g., to open a bank account). If employer sanctions are effective, we believe the percentage of nonwork cards with wages reported to SSA by employers should decrease after IRCA. SSA data show that about half of the nonwork cards issued since 1974 had wages earned and reported to SSA for calendar years 1982 to 1986.

3. In our March 1988 report,⁶ we found that a large supply of unauthorized alien labor may depress wages for legal workers. If sanctions are effective and this downward wage pressure is relieved because employers hire only authorized workers, we believe wages for these jobs in high alien population states and industries could increase as employers attempt to recruit legal workers to fill the vacated jobs. This assumes

⁶Illegal Aliens: Influence of Illegal Workers on Wages and Working Conditions of Legal Workers (GAO/PEMD-88-13BR, Mar. 10, 1988).

	Chapter 5 Employer Sanctions' Burden on Employers
	that this effect is not offset by wage declines for grandfathered aliens or business declines.
	Our 1988 survey results indicate that since November 1986 about 180,000 of the 2.9 million employers (or 6 percent) increased wages to attract authorized workers. Of these, we estimate about 40,000 employers increased wages because of employer sanctions, and nearly all of these (97 percent) were in our five high alien population states.
	In our final report we will try to compare the percentage of employers surveyed in 1988 with those surveyed in 1989 who said IRCA's sanction provision caused them to increase wages to attract legal workers.
Conclusions	Two years after IRCA there is insufficient data for us to determine if the implementation of sanctions has created an unnecessary regulatory burden for employers. While our survey indicates the direct cost of the law to employers may be about the same as INS originally estimated, the impact of the law on reducing illegal immigration and employment, as measured by our indicators of sanctions' effectiveness, is uncertain.
	Even if more employers begin to comply with the I-9 requirements, unau- thorized aliens may continue to find jobs through use of counterfeit or fraudulent documents, as discussed in chapter 3. Aliens' use of such doc- uments is a development that could undermine the employer sanctions program and make the I-9 system in IRCA an "unnecessary" burden for employers.
	We believe that the ultimate answer to whether the burden imposed on employers is unnecessary is the extent to which the employer require- ments imposed by the law are accompanied by, and contribute to, a desired reduction in unauthorized alien employment and illegal immigra- tion. Unfortunately, it will be extremely difficult, if not impossible, to conclusively establish such a cause/effect relationship. Further, even if no progress is realized, the employer requirements may still be a neces- sary part of a revised strategy.

GAO/GGD-89-16 Employer Sanctions

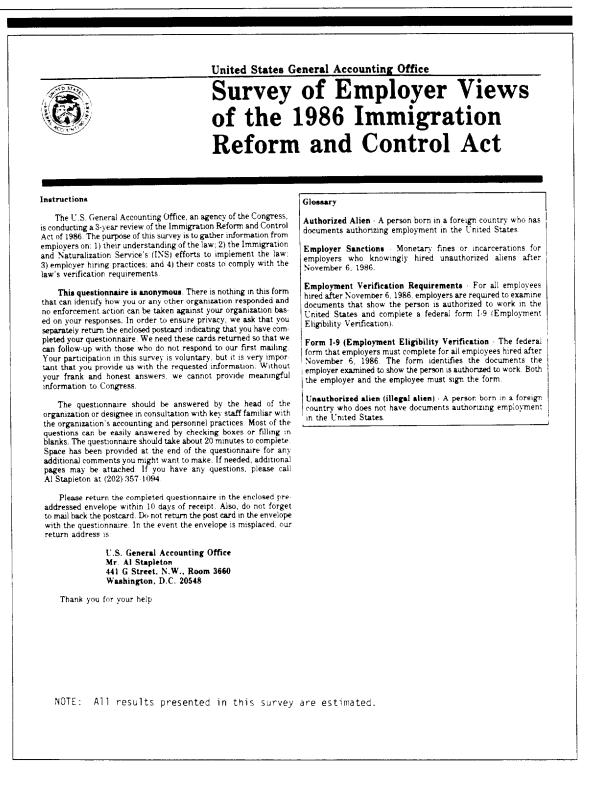
Fiscal Year 1987, 1988, and 1989 INS Budgets for Employer Sanctions

Dollars in thousands

	19	987	19	988	19	989
INS office	FTE*	Amount	FTE*	Amount	FTE*	Amount
Border Patrol	14	\$3,049	81	\$4,661	135	\$6,184
Investigations	50	15,325	450	20,142	500	19,721
Anti-Smuggling	4	773	34	1,805	38	1,970
Detention and Deportation	24	4,977	218	12,293	242	13,169
Training	1	330	7	391	8	428
Data and Communications	0	4,236	2	6,099	2	5,519
Information and Records	13	1,939	86	2,546	96	2,352
Intelligence	2	119	7	264	8	289
Construction and Engineering	0	196	0	3,012	0	3,012
Legal Proceedings	17	1,985	153	7,214	170	8,315
Executive Direction	3	240	6	378	7	413
Administrative Services	4	500	28	936	31	1,192
Totals	132	\$33,669	1,072	\$59,741	1,237	\$62,564

^aFull-time equivalent positions.

Source: INS.



-	Background	ate or territory	is your or	ganization	3.	 The number of persons your organization employs may vary during the year. However, in an average week, how many employees, both full-time and 				
	located?	ate or territory		ganizarion		part	, now many empt -time, does you it? (ENTER NUM	ir organiz		
	CA	621,000	155							
	FL	303,000	7 % 7 %	50\$		N=3,	914,000			employed 65%
	IL NY	297,000	10\$							amployed 27 %
	ni TX	419,000 445,000	115					ji∓pe	ersons e	employed 9\$
	Other	2,108,000	50\$		4.	ADDE	oximately how m	nany of vo		rentemplovee
	TOTAL	4,193,000				both	full-time and owing categorie	part-time	e, fall	into the
		e following best n this is? (CHE		what kind of		YOUR	ORGANIZATION'S	S TOTAL NU	IMBER OF	F EMPLOYEES.)
	[CATEGORIES	COLLAPSED (*) (NTO A NEW C	ATEGORY,		1.	Black (Non-His	spanic) _	24%	N=3,941,00
	1. [*] Com	munications and	utilities			2.	Hispanic	_	26\$	N=3,953,00
	2. 1 1 Con	struction	8	340,000		3.	Asian or Paci Islander	fic	12\$	N=3,926,00
	3. (*) Dur	able manufacturi	ng			4.	American India	an	5\$	N=3,906,00
	4. [] Far	ming (Agricultur	e) 1.5	63,000		5.	White (Non-His	spanic) _	92\$	N=4,038,00
	5. [*] Fin	ance, insurance,	or real es	state		6.	Other (specify	/) <u> </u>	3\$	N=3,850,00
	6.[]Foc	d Processing	• 3	12,000			TOTAL			
	7. (*) For	estry and fishin	9							
	8. () Gar	ment (Apparel)	•?	11,000	7.	reca	t how many new lis from layof from November	ts) did yo	our org	anization
	9. [] Hot	el or Restaurant	3.5	145,000			ER NUMBER. IF		-	
	0. (*) Mir	-						xer 1, 196 ar 31, 196		
1		-durable manufac ment	turing othe	ər than		N=4,	015,000	0 new er		
1	2. [*] Ref	ail trade other	than resta	rant				l-4 new en 5-9 new en		
				a				-20 new en		
1	3. (*) Ser	vices other than	hotel					l + new en	· ·	
		ansportation			6.	ever	the Immigration visited your o	organizati	ion to (determine if
		olesale trade ner (Please speci	fu)				organization (ok ONE+)	employed (unautho	rized aliens?
	THER		86\$	3,622,000		1. t] Yes	3\$		
т	OTAL			4,193,000		2. (91\$		
							1 Don't Know	61		
						N≈4,	160,000			

	During the next 12 mor expect to be the subje		your organization NS inspection t		Implementation
	determine if your orga			11.	Prior to receiving this questionnaire, was your
	unauthorized aliens?				organization aware that a new immigration law was
	1.[]Definitely y	es .	2 % N=4, 005,00	0	passed in November 1986 calling for penalties (sanctions) against employers who knowingly hire unauthorized aliens? (CHECK ONE.)
	2. [] Probably yes		25		1. [] Yes (CONTINUE TO QUESTION 12.) 785
	3. [] Uncertain		9\$		
	4. [] Probably no	3	0\$		2+ i 1 No (SKIP TO QUESTION 32+) 225
	5.1 Definitely n	o 2	8\$		N=4,153,000
	6. [] No basis to .	 judge 3	0\$	12.	Based on the information available to you at the present time, do you believe that your
8.	Prior to November 7,	1986, it wa	s not illegal t	0	organization can or cannot be penalized (sanctioned) by INS for hiring an employee without
	hire unauthorized ali 7, 1986, did your org	ens. Just anization s	prior to Novemb uspect that it	er was	completing a proper Employment Verification Form (1-9)? (CHECK ONE.)
	employing any persons aliens? (CHECK ONE.)		to be unauthoriz		1. [) My organization can (SkIP TO be sanctioned by INS QUESTION 14.)
31	1.[) Definitel	y yes	- (continue to	145	2. [] My organization cannot — (CONTINUE TO
	2. [] Probably	yes ———	QUESTION 9		be sanctioned by INS - QUESTION 13-)
2	25 3. [] Uncertain			271	3. [] Don't know (SKIP TO QUESTION 14.)
	- 4. [] Probably	no		N=3	,217,000
925	5. [] Definite	y na	- (SKIP TO QUESTION 10.3) 13.	Why do you believe that your organization cannot
					be sanctioned by INS? (PLEASE EXPLAIN.)
7.6		to indea			be addentioned by the to be deelede Exception
39		to judge			
	6. [] No besis	to judge⊣			
N=4	,152,000 Just prior to Novembe	er 7, 1986,		1	
N=4	,152,000 Just prior to Novembe what percentage of yo	ar 7, 1986, bur organiz	ation's total wo		
N=4	,152,000 Just prior to Novembe	ar 7, 1986, bur organiz persons yo	ation's total we u believed to be	e	which of the following sources of information
N=4	,152,000 Just prior to Novembe what percentage of yo force was made up of	er 7, 1986, our organiz persons yo (1F NONE,	ation's total wo u believed to be ENTER "0".)	e	
N=4	,152,000 Just prior to Novembe what percentage of yo force was made up of unauthorized aliens?	ar 7, 1986, bur organiz persons yo {if NONE, O % o	ation's total wo u believed to be ENTER "0"+) t worktorce	e 14.	Which of the following sources of information about the employer sanctions provisions of the
N=4	,152,000 Just prior to Novembe what percentage of yo force was made up of unauthorized aliens?	ar 7, 1986, pur organiz, persons yo (IF NONE, O% o 1~4% o	ation's total wo u believed to be ENTER "0"+) t worktorce	e 14. 14≴	which of the following sources of information about the employer sanctions provisions of the 1986 Immigration Reform and Control Act, if any,
N=4	,152,000 Just prior to Novembe what percentage of yo force was made up of unauthorized aliens?	ar 7, 1986, persons yo (IF NONE, 0% a 1~4% o 5~9% o	ation's total we u believed to be ENTER "0".) t worktorce f worktorce f worktorce f worktorce	e 14. 155 75 185	Which of the following sources of information about the employer sanctions provisions of the 1986 Immigration Reform and Control Act, if any, has your organization reviewed? (CHECK ALL THAT
N=4	,152,000 Just prior to Novembe what percentage of yo force was made up of unauthorized aliens?	er 7, 1986, bur organiz persons yo (IF NONE, 0% o 1~4% o 5~9% o 10-14% o	ation's total we u believed to be ENTER "0".) t worktorce f worktorce f worktorce f worktorce	e 14. 155 75 185	Which of the following sources of information about the employer sanctions provisions of the 1986 Immigration Reform and Control Act, if any, has your organization reviewed? (CHECK ALL THAT
N=4	,152,000 Just prior to Novembe what percentage of yo force was made up of unauthorized aliens?	er 7, 1986, persons yo (IF NONE, 0% o 1-4% o 5-9% o 10-14% o 15-19% o 20-25% o	ation's total we u believed to be ENTER "0"+) t workforce f workforce f workforce f workforce f workforce f workforce	e 14. 145 155 185 45 205 155	Which of the following sources of information about the employer sanctions provisions of the 1986 immigration Reform and Control Act, if any, has your organization reviewed? (CHECK ALL THAT APPLY.)
N=4	,152,000 Just prior to Novembe what percentage of yo force was made up of unauthorized aliens?	er 7, 1986, persons yo (IF NONE, 0% o 1-4% o 5-9% o 10-14% o 15-19% o 20-25% o	ation's total we u believed to be ENTER "0"+) t workforce f workforce f workforce f workforce f workforce f workforce	e 14. 145 155 75 185 45 205 155 285	Which of the following sources of information about the employer sanctions provisions of the 1986 Immigration Retorm and Control Act, if any, has your organization reviewed? (CHECK ALL THAT APPLY.) 1. [] Immigration Reform and Control Act
N=4	,152,000 Just prior to Novembe what percentage of yo force was made up of unauthorized aliens? percent N=105,000	ar 7, 1986, persons yo (IF NONE, 0% o 1~4% o 5~9% o 10-14% o 10-14% o 20-25% o 26% + of	ation's total wo u believed to be ENTER "0".) t worktorce f worktorce f worktorce f worktorce f worktorce f worktorce worktorce	e 14. 145 155 185 45 205 155 285 145	Which of the following sources of information about the employer sanctions provisions of the 1986 Immigration Reform and Control Act, if any, has your organization reviewed? (CHECK ALL THAT APPLY.) 1. [] Immigration Reform and Control Act 2. [] INS regulations on
N=4	,152,000 Just prior to Novembe what percentage of yo force was made up of unauthorized aliens? percent N=105,000 Since November 7, 199 any complaints filed	ar 7, 1986, bur organiz, persons vo (1F NONE, 0% o 1~4% o 5~9% o 10-14% o 15-19% o 20-25% o 26% + of 36, has you against it	ation's total we u believed to be ENTER "0"+) t workforce f workforce f workforce f workforce f workforce workforce r organization which allege	e 14. 145 155 185 45 285 145 145 had	Which of the following sources of information about the employer sanctions provisions of the 1986 immigration Reform and Control Act, if any, has your organization reviewed? (CHECK ALL THAT APPLY.) 1. [] Immigration Reform and
9.	,152,000 Just prior to Novembe what percentage of yo force was made up of unauthorized aliens? percent N=105,000 Since November 7, 198	ar 7, 1986, bur organiz, persons yo (1F NONE, 0% o 1~4% o 5~9% o 10-14% o 15-19% o 20-25% o 26% + of 36, has you against it ation on th	ation's total we u believed to be ENTER "0"+) t workforce f workforce f workforce f workforce f workforce workforce workforce r organization which allege e basis of	e 14. 145 155 185 45 285 145 145 had	Which of the following sources of information about the employer sanctions provisions of the 1986 Immigration Reform and Control Act, if any, has your organization reviewed? (CHECK ALL THAT APPLY.) 1. [] Immigration Reform and Control Act 2. [] INS regulations on
9.	,152,000 Just prior to Novembe what percentage of yo force was made up of unauthorized aliens? percent N=105,000 Since November 7, 198 any complaints filed employment discrimina	ar 7, 1986, bur organiz, persons yo (1F NONE, 0% o 1~4% o 5~9% o 10-14% o 15-19% o 20-25% o 26% + of 36, has you against it ation on th	ation's total we u believed to be ENTER "0".) t workforce f workforce f workforce f workforce f workforce f workforce workforce r organization which aliege e basis of (CHECK ONE.)	e 14. 145 155 75 185 45 205 155 285 145 had	<pre>which of the following sources of information about the employer sanctions provisions of the 1986 immigration Reform and Control Act, if any, has your organization reviewed? (CHECK ALL THAT AFPLY.) 1. [] immigration Reform and</pre>
9.	,152,000 Just prior to November what percentage of yo force was made up of unauthorized allens? percent N=105,000 Since November 7, 190 any complaints filed employment discriminal national origin or c	ar 7, 1986, persons yo (IF NONE, 0% o 1~4% o 5~9% o 10-14% o 10-14% o 10-14% o 20-25% o 26% + of 86, has you against it ation on th itizenship?	ation's total we u believed to be ENTER "0".) t workforce f workforce f workforce f workforce f workforce r organization which allege e basis of (CHECK ONE.) N=4,133,0	e 14. 145 155 75 185 45 205 155 285 145 had	Which of the following sources of information about the employer sanctions provisions of the 1986 Immigration Reform and Control Act, if any, has your organization reviewed? (CHECK ALL THAT AFPLY.) 1. [] Immigration Reform and Control Act 2. [] INS regulations on employer sanctions 3. [] INS' Handbook for Employers

						r	
	PROVISIONS	Very clear (1)	Generally clear (2)	Marginally clear (3)	Generally unclear (4)	Very unclear (5)	No basi to judg (6)
	The documents new employees must present as evidence of authorization to work N=1,719,0		6\$	6\$	4	\$	45
2.	Requirement to complete INS' Employment Eligibility Verification Form (I-9) N=1,713,0	-	4\$	6 \$	6	\$	45
3.	Range of penalties (sanctions) for violations by employers N=1,709,0	00 6	25	18\$	12	ĩ	7%
4.	Restrictions on employment of unauthorized allens N=1,687,0	00 7	6\$	11%	в	5	5\$
5.	Length of time employers must retain the I-9 Form N=1,693,0		8\$	11%	15	\$	6\$
6.	Exemptions for employees hired befor November 7, 1986 N=1,696,0		31	10\$	11	\$	65
7.	Penalties for employers (with four o more employees) who discriminate N=1,696,0	6	51 S	15\$	15	\$	9\$
8.	Authority to hire a U.S. citizen rather than an authorized alien when both are equally qualified N=1,695,0		11\$	18\$	20	\$	13\$
9.	Review of 1-9's by Department of Lab Inspectors during their standard on-site field visit to your organization N=1,700,0	5	i6 \$	13\$	14	\$	17\$

NOTE: Numbers differ due to MISSING DATA and NON-RESPONSE

SKIPPED = 1,448,000

	SOURCES		Very useful (1)	Generally useful (2)	Moderately useful (3)	Somewhat useful (4)	Of little or no usefuiness (5)	No basis to judge (6)	
۱.	Immigration and Naturalization Service N=2,899	,000	3	io s	7%	2	2\$	415	
2.	Newspaper or news magazine N=2,974	,000		i5 \$	15 %	3	2\$	19\$	
3.	Radio N=2,867	,000	2	20\$	135	4	15	26\$	
4.	Television N=2,919	,000	2	27 \$	13\$	3	9\$	21 \$	
5.	Business, trade association, or un meetings or publications N=2,857		2	25\$	9\$	3	15	36\$	
6.	Attorney retained by the company N=2,716	,000	1	12\$	3\$	2	41	60 %	
7.	Other (Please specify)			71\$	8\$	2	21 \$	0\$	

1980 incr act	s question addresses actions/activities your organization 5. For each action/activity, please indicate (a) whether reased that action/activity since November 7, 1986 and in ion/activity was started or increased primarily as a resp 5 immigration law. If you answered "no" in part A, there	or not you f yes, please conse to the	r organizati e indicate (employer sa	on has star b) whether nctions pro	ted or or not the
		(A	,	(6	3)
	ACTIONS/ACTIVITIES		increased ber 7, 1986 TO PART B	Primarily of emp	because
	RECRUITING	No (1)	Yes (2)	No (1)	Yes (2)
1.	Use of state employment services to find job applicants	91≴ 2,668,000	9\$ 273,000	84 \$ 214,000	16 ≴ 40,000
2.	Use of contractors to do work	93 \$ 2,713,000	7 \$ 211,000	86 \$ 144,000	14 \$ 23,000
3.	Increased wages, working conditions, and/or fringe benefits paid for new positions in order to attract U.S. citizens and/or authorized allens	94 % 2,747,000	6 % 178,000	74 \$ 115,000	26 \$ 40,000
4.	Use of newspapers and other public advertisements to recruit applicants	84 \$ 2,457,000	16 \$ 479,000	92 \$ 387,000	B ≴ 33,000
5.	Decreased wages of unauthorized alien workers to compensate for costs associated with employer sanctions, e.g., fines and paperwork	100 % 2,884,000	-	73 1 9,000	27 \$ 3,000
	HIRING				
6.	Asked only job applicants who looked and/or sounded foreign to prove they were authorized to work in the United States	93 % 2,656,000	7 % 214,000	17 \$ 30,000	83 \$ 146,000
7.	Examined documents of only those current workers who looked and/or sounded foreign to assure they were authorized to work in the United States	92 \$ 2,604,000	9 \$ 243,000	19 \$ 37,000	81 ≴ 161,000
8.	Copied documents provided by new employees as evidence of their authorization to work in the U.S.	69 % 1,971,000	31 % 880,000	12 \$ 95,000	88 % 667,000
9.	Contacted INS to verify that the person hired is authorized to work in the U.S.	98 \$ 2,783,000	2 \$ 63,000	23 \$ 12,000	77 \$ 39,000
10.	Began a new policy to hire only U.S. citizens	90 \$ 2,549,000	10 % 280,000	12 % 27,000	88 ≴ 191,000
	OTHER				
11.	Actively considered moving or have moved all or part of your organization to another country	100 \$ 2,850,000	-	42\$ 7,000	58 \$ 10,000
12.	Increased the price of your product/service to your customers	92 ≴ 2,613,000	8 \$ 221,000	80 \$ 156,000	20 % 38,000
13.	Other (Please specify)	94 \$ 327,000	6 ≴ 21,000	46 \$ 11,000	55 \$ 3,000

124	The say implemention incompleted and complete	20	Since the employer sanctions provisions took
	The new immigration law prohibits employment discrimination on the basis of national origin or	10.	effect, how easy or difficult has it been for your
	citizenship status for employers of 4 or more		organization to find enough U.S. citizens or
	persons. Which of the following actions, if any,		authorized aliens to fill job openings? (CHECK
	has your organization taken to avoid being sued		ONE.)
	under this new law? (CHECK ALL THAT APPLY.)		N=3,149,000
			1. I Very easy
	1. [] Does not applyorganization employs		44\$
	fewer than 4 persons.		2. [] Easy
	31\$ N=3,161,000		
			3.[] Neither easy nor difficult 17\$
	2 () list (and several to evelop details		4. [] Difficult
	2. [] Hired legal counsel to explain/clarify your organization's responsibilities		4. [] Difficult 4\$
	under the new immigration law.		5. [] Very difficult
	3% N=3,162,000		
	3. [] Trained personnel involved in recruiting		6.1 No basis to judge 35\$
	and interviewing job applicants on the		-
	provisions of the new immigration law.	21.	In your opinion, to what extent, if at all, have
	15\$ N=3,162,000		the employer sanctions provisions of the new
			immigration law been effective in reducing the
	4. [] Used state employment services to screen		number of aliens working without proper work
	job applicants.		authorization documents in your industry? (CHEOK
	6\$ N=3,162,000		ONE +) N=3,156,000
	5. [] Asked all job applicants to prove they		1. [] To a very great extent
	are authorized to work in the United		8\$
	States.		2. L) To a great extent
	38≸ N=3,162,000		-
			3. [] To a moderate extent 4\$
	6. [] Other (Please specify)		
			4. [] To some extent
	5\$ N=3,162,000		20%
	7. [] None of the above		5. [] To little or no extent
	7. [] None of the above 23\$ N=3,159,000		6. []No basis to judge 69≸
19.	The INS has conducted a campaign to educate		• Employment Practices
	employers about the employer sanctions provisions		
	of the 1986 immigration law. To do this, INS	22.	INS requires that its form 1-9 be completed by th
	held meetings in cities across the country and		employer for each new employee. Does your
	made announcements in the newspaper, on TV, and		organization have a supply of this form on hand?
	on the radio. To what extent, if any, has your		(CHECK ONE.)
	organization's familiarity with the immigration		1. [] Yes 53% N=3,138,000
	law increased due to INS education efforts? (CHECK ONE.)		······································
	N=3,113,000		2. []No 37≸
	,		- ···
	1. [] Very great extent		3. [] Don't know 10≸
	14\$		
	2. L) Great extent	23.	As of the date you are completing this
			questionnaire, approximately how many 1-9 forms
	3. [] Moderate extent 17\$		has your organization completed? (ENTER NUMBER.
			IF NONE, ENTER "O".)
	4. [] Some extent		
	5. [] Little or no extent 38\$		(IF "O", SKIP TO QUESTION 28.)
	5. [] Little or no extent		0 forms 55\$ 10-20 forms 9\$ N=2,984,00
	6. [] No knowledge of INS campaign 31%		1-4 forms 18% 21-50 forms 6%
	The showloage of the campaign of the		5-9 forms 9% 50 + forms 4%

24.	Does your organization have a completed 1-9 form for <u>every</u> employee still on the organization's payroll hired after November 6, 1986? (CHECK ONE.)	27.	Approximately how long does it take your organization to complete the I-9 form for a new hire? (CHECK THE MOST APPROPRIATE BOX.)
	N=1,474,000		N=1,471,00
	1. [] Yes (SKIP TO QUESTION 26.) 86\$		1. [] Less than 10 minutes 51
	2. [] No (CONTINUE TO QUESTION 25.) 10\$		2. [] At least 10 minutes but less than 20 minutes 31
25	3. 1] Don't know (SKIP TO QUESTION 26.) 45		3. [] At least 20 minutes but less than 30 minutes 6
23.	For which of the following types of employees does your organization <u>not</u> complete an 1-9 form? (CHECK ALL THAT APPLY.)		4. [] At least 30 minutes but less than
	1. [] Persons believed to be authorized to		40 minutes 1
	work 37\$ N=135,000		5. [] 40 minutes or more 2
	2. [] Persons believed to be unauthorized to work B\$ N=132,000		6. { } Don't know 9
	3. [] Organization does not examine documents nor complete an 1-9 form for anyone. 11\$ N=132,000	28.	Since November 7, 1986, has your organization fired or faid off any workers because they did no have proper work authorization documents? (CHECK ONE+)
	4. [] Other (Please specify)		N=3,150,00
	50\$ N=132,000		1. [] Yes (CONTINUE TO QUESTION 29.) 2
26.	Overall, how clear or unclear is the I-9 form? (CHECK ONE.) N=1,467,000		2. [] No (SkiP TO QUESTION 30.) 3. [] Don't know 2
	1. [] Very clear 83\$	29.	Were any of the workers who were fired or laid of employed by you before November 7, 1986? (CHECK ONE.)
	2. [] Generally clear		N=73,000
	3.[]Marginallyclear 9\$		2. [] No 70 \$
	4. () Generally unclear 4\$		3. [] Don't know 6≸
	5. [] Very unclear		
	6. [] No basis to judge 4%		

١٧.	Cost to Comply With Regulations
30.	Which of the following start-up costs were
	incurred by your organization to comply with the
	1986 immigration law's employment verification
	requirements? (CHECK ALL THAT APPLY.)
	1. [] Overtime 4\$ N=3,095,000
	2. [] Used outside consultants (CPAs, lawyers,
	accountants, computer firms, etc.)
	6\$ N≈3,095,000
	3. () Hired additional employees (clerks,
	lawyers, personnel officials, etc.)
	1 % N=3,095,000
	4. [] Purchased/revised computer software
	and/or hardware
	1\$ N=3,095,000
	5. [] Purchased filing cabinet(s) to store
	required forms 2% N=3,092,000
	20 1-2,032,000
	6. [] Other (Please specify)
	8≸ №=3,092,000
	7, [] No start-up costs (SKIP TO QUESTION 32,) 82\$ N=3,095,000
51.	Please estimate your organization's total 1987 start-up costs for complying with the 1986
	immigration law's employment verification
	requirements? (ENTER AMOUNT, IF NONE, ENTER
	"0".)
	N≈445,000 \$
	•
	\$0 26 \$
	\$1 - \$500 58 \$
	\$501 - \$5000 14\$
	\$5001 + 2\$

V. Comments 32. If you have additional comments concerning the immigration law, please provide those to us in the space below. Attach additional sheets, if necessary. PLEASE REMEMBER TO RETURN THE COMPLETED QUESTIONNAIRE IN THE ENCLOSED PRE-ADDRESSED ENVELOPE. ALSO, PLEASE RETURN YOUR POSTCARD. THANK YOU FOR YOUR HELP. GGD/WBH/11-87

As part of our review of the implementation of IRCA, we wanted to determine the perceived effects of the new law on U.S. employers. To accomplish this, we mailed a questionnaire to a stratified random sample of employers to gather information on their (1) understanding of the law, (2) employment practices, and (3) costs to comply with the I-9 form requirements. Our sample was selected from a private marketing service's database. We selected our sample from the database as it was constituted on September 15, 1987. On that date, the database contained over 6 million employers.

Several other databases exist that provide information about businesses in the United States, such as those compiled by the Internal Revenue Service, U.S. Census Bureau, and SBA. We chose the marketing service for the following reasons.

- The data were purported to be more frequently updated and therefore provided more current information than the other databases.
- The database identified each business location with an address, phone number, and the name of a business contact.
- The database could be accessed with minimal administrative effort compared to the other databases.

To draw our sample, we first stratified the universe of employers into a 36-cell matrix. The stratification was a mix of the high alien population states (California, Texas, Florida, New York, and Illinois contain approximately 80 percent of the alien population) and all other (low alien) states; and of high alien population industries (agriculture, restaurants and hotels, construction, garment, and food processing) and all other (low alien) industries. (See table III.1.)

			State	s			
Industries	CA	FL	ΤХ	NY	IL	Other	Total
Agriculture	137	135	136	133	136	139	816
Restaurant/hotel	137	137	137	151	137	123	822
Construction	133	136	136	137	135	137	814
Garment	134	130	128	136	126	135	789
Food processing	134	126	129	129	128	136	782
Other	137	137	135	137	135	1,294	1,975
Totals	812	801	801	823	797	1,964	5,998

Table III.1: Sampling Plan

Due to technical difficulties and related issues concerning their proprietary rights, we agreed to have the private marketing service draw the sample and certify that the sample selection procedure it used was a random one. We did not verify the procedure the private marketing service used.

We based our cell sample sizes on a confidence level of 95 percent ± 10 percent. Generally, this resulted in required sample sizes of between 90 and 100 employers per cell. We over-sampled in each cell by approximately 30 percent due to the fact that any mail survey will experience some degree of nonresponse and because we felt it important to maintain the 10-percent error level. The 30 percent represented our best judgment as to the percentage of nonrespondents we could expect for this type of mail instrument. The resulting cell sizes for our sample were generally between 126 and 137 employers. (See table III.2.) Because of the size of the universe for other industries and states, we deliberately oversampled (779) in this category in case a more detailed analysis of the responses from this group was necessary.

In addition to the sample employers drawn for the 36-cell matrix, we had the marketing service draw an additional random sample of 500 employers from the universe of approximately 6,000,000. We had originally intended this sample to be used for test purposes. However, we subsequently decided that the test was not necessary. Since the 500 employers had been randomly selected, we included them in our mailout to the sample of employers. The practical effect of including them was to raise the sample sizes in our matrix, especially in the other industries and states category.

We initially mailed our questionnaire to 5,998 employers across the country in November 1987. We did follow-up mailings in January 1988 and March 1988. Finally, we tried to telephone all nonrespondents in April of 1988.

Of the 5,998 questionnaires mailed, 3,230 completed questionnaires were returned. We dropped 1,956 questionnaires from our sample: 1,714 were returned to us because the addressee could not be located, and 242 were dropped because they said they had no employees. Our adjusted sample (subtracting the number whom we considered to be no longer in business and the number who indicated they had no employees from the original sample) was 4,042. Of the 3,230 questionnaires received, 61 were excluded because, when projected, the estimates for the number of employees in each respondent's company exceeded Census Bureau estimates of the number of employees in an industry in a given state, or 1 million. In these instances, we assumed that these employers provided the number of employees in the entire company rather than the number employed at that location. Given the number of completed and usable questionnaires returned (3,169), this provided us with a response rate of 78 percent. See table III.2 for details.

Table III.2: Employer Questionnaire Disposition by State

			States				
Industry	CA	FL	ТХ	NY	IL	Other	Total
Agriculture					· · · · · · · · · · · · · · · · · · ·		
Universe	17,000	7,000	11,000	6,000	6,000	114,000	162,000
Adjusted universe ^a	14,000	4,000	7,000	4,000	5,000	77,000	111,000
Projected universe ^b	6,000	2,000	3,000	2,000	2,000	49,000	63,000
Sample	137	135	136	133	136	139	816
Out of business	23	50	47	36	29	33	218
No employees	2	4	8	8	6	12	40
Adjusted sample	112	81	81	89	101	94	558
Total questionnaires	49	34	34	38	35	60	250
Unusable questionnaires	0	0	0	0	0	0	0
Total usable questionnaires ^c	49	34	34	38	35	60	250
Response rate ^d	44%	42%	42%	43%	35%	64%	459
Restaurant and hotel							
Universe	41,000	19,000	20,000	28,000	17,000	234,000	359,000
Adjusted universe	27,000	11,000	12,000	17,000	11,000	150,000	224,000
Projected universe	15,000	8,000	7,000	10,000	7,000	99,000	145,000
Sample	137	137	137	151	137	123	822
Out of business	45	53	55	57	47	41	298
No employees	3	2	1	2	1	3	12
						N	(continued)

(continued)

	107		States				
Industry	CA	FL	ТХ	NY	IL	Other	Total
Adjusted sample	89	82	81	92	89	79	512
Total questionnaires	49	56	48	55	52	53	313
Unusable questionnaires	0	0	0	0	0	1	1
Total usable questionnaires	49	56	48	55	52	52	312
Response rate	55%	68%	59%	60%	57%	66%	61%
Construction							
Universe	66,000	41,000	50,000	39,000	31,000	461,000	687,000
Adjusted universe	38,000	25,000	31,000	25,000	19,000	273,000	423,000
Projected universe	32,000	14,000	15,000	17,000	13,000	249,000	340,000
Sample	133	136	136	137	135	137	814
Out of business	42	50	49	40	46	49	276
No employees	13	3	2	8	4	7	37
Adjusted sample	78	83	85	89	85	81	501
Total questionnaires	65	48	40	62	55	74	344
Unusable questionnaires	0	0	0	0	0	0	0
Total usable questionnaires	65	48	40	62	55	74	344
Response rate	83%	58%	47%	70%	65%	91%	69%
Garment*							
Universe	5,600	1,800	1,500	8,600	1,100	20,100	39,000
Adjusted universe	3,385	1,205	1,043	5.375	821	13,996	26,000
Projected universe	1,470	560	288	2.205	180	6,258	11,000
Sample	134	130	128	136	126	135	789
Out of business	50	42	39	48	30	39	248
No employees	3	1	0	3	2	2	
		·····					(continued)

(continued)

			States				
Industry	CA	FL	ТХ	NY	IL	Other	Total
Adjusted sample	81	87	89	85	94	94	530
Total questionnaires	35	40	24	35	20	42	196
Unusable questionnaires	0	0	0	0	0	0	0
Total usable questionnaires	35	40	24	35	20	42	196
Response rate	43%	46%	27%	41%	21%	45%	379
Food processing*							·
Universe	3,500	1,100	1,900	1,900	1,400	17,900	28,000
Adjusted universe	2,821	882	1,340	1,443	1,225	14,346	22,000
Projected universe	1,196	432	810	660	770	7,656	12,000
Sample	134	126	129	129	128	136	782
Out of business	24	24	37	31	16	26	158
No employees	2	1	1	0	0	1	5
Adjusted sample	108	101	91	98	112	109	619
Total questionnaires	46	48	54	44	71	59	322
Unusable questionnaires	0	0	0	0	1	1	2
Total usable questionnaires	46	48	54	44	70	58	320
Response rate	43%	48%	59%	45%	63%	53%	52%
Low Alien Industries							
Universe	554,000	240,000	351,000	376,000	218,000	3,045,000	4,784,000
Adjusted universe	344,000	158,000	208,000	233,000	118,000	2,205,000	3,270,000
Projected universe	566,000	279,000	419,000	386,000	275,000	3,697,000	3,622,000
Sample	137	137	135	137	135	1,294	1,975
Out of business	40	41	40	40	47	308	516
No employees	12	6	15	12	15	49	109

(continued)

.

			States				
Industry	CA	FL	ТХ	NY	IL	Other	Total
Adjusted sample	85	90	80	85	73	937	1,350
Total questionnaires	150	160	165	145	173	756	1,549
Unusable questionnaires	10	1	4	4	2	35	56
Total usable guestionnaires	140	159	161	141	171	721	1,493
Response rate	165%	177%	201%	166%	234%	77%	111%
Totals		·					
Universe	686,000	310,000	437,000	459,000	274,000	3,893,000	6,059,000
Adjusted universe	467,000	203,000	276,000	300,000	191,000	2,763,000	4,083,000
Projected universe			445,000	419,000	297,000	2,108,000	4,193,000
Sample	812	801	801	823	797	1,964	5,998
Out of business	224	260	267	252	215	496	1,714
No employees	35	17	27	33	28	74	214
Unidentified with no employees ^t	•	•	•	•	•	•	28'
Total number deleted	259	277	294	285	243	570	1,956
Adjusted sample	553	524	507	538	554	1,394	4,042
Questionnaires received	res 394 386		365	379	406	1,044	2,974
Unidentified questionnaires	•	•	•	•	•	•	256 ^t
Total received	394	386	365	379	406	1,044	3,230
Unadjusted							
Response rate	49%	48%	46%	46%	51%	53%	54%
Unusable questionnaires	10	1	4	4	3	37	59

States								
Industry	CA	FL	ТХ	NY	11	Other	Total	
Unidentified and unusable	•	•	•	•	•	•	21	
Total unusable	10	1	4	4	3	37	61	
Total usable questionnaires	384	384 385		375	403	1,007	3,169	
Response rate	69%	73%	71%	70%	73%	72%	789	

^aThe adjusted universe reflects the adjustment made to the universe on the basis of the proportion of employers in the sample who are either out of business or have no employees. Adjusted Sample/Sample x Universe = Adjusted Universe.

^bThe projected universe is based on the weighted data.

^cThe total usable questionnaires are those employers who are still in business, have at least one employee, and have provided the number of employees at work in their specific location. We excluded respondents who we believe provided information based on their entire (nationwide) company rather than on the single unit to which the questionnaire was addressed, since the sample was drawn on the basis of specific locations rather than nationwide companies.

^dThe Response Rate = Total Usable Questionnaires/Adjusted Sample.

eBecause of the size of the response rate, only the totals were rounded to the nearest thousand.

"Unidentified" respondents are those who did not indicate a state and/or industry on the questionnaire.

Sampling Errors

To interpret survey results, all sample surveys are subject to sample error, i.e., the extent to which the results may differ from what would be obtained if the whole population had received and returned the questionnaire. The size of the sampling errors depends largely on the number of respondents. Sampling errors for analyses done in this report are plus or minus 5 percent or less, except as presented in table III.3.

Table III.3: Sampling Errors Greater Than 5 Percent

5 Percent	Question/crosstabulation ^a	Maximum sampling error (percent)	Unweighted responses	Weighted responses
	Question 17.A ^b	7	475	528.000
	Question 17.B ^c	9	328	368.000
	Question 31	8	440	445,000
	^a For complete wording of each questic	n, refer to the Employer Su	irvey, appendix II.	
	^b This was a variable created to look at or 17.10A without duplication.	all those who had answere	d Questions 17.6A, a	nd/or 17.7A, and/
	^c This was a variable created to look at or 17.10B without duplication.	all those who had answere	d Questions 17.6B, ar	nd/or 17.7B, and/
Nonsampling Errors	In addition to sampling errange any survey may introduce			
	The questionnaires were an that employers would resp This was an issue of partic questions indicate they had There were, however, some	ond and that their ular importance be l engaged in practi	responses woul cause answers ces that might i	d be honest. to certain
	Potentially, the most seriou ity of the questionnaire wa data and, therefore, projec Specifically, respondents ic identification made by the dents "migrated" from one over 100-percent response industries. Consequently, t than they would have been strata.	s the threat posed t the results to the lentified their indu marketing firm. In strata to another. rates in the catego hese responses we	to our ability to universe of em stry differently other words, so The result was ry non-alien, or re weighted mo	o weight the ployers. y from the ome respon- that we had "other" re heavily
	As a result, we generally resix, for each dimension. The whole; for states with high nois, New York, and Texas tions. We made the same dis population industries (agri	at is, we either rep alien populations); or all other state stinctions by indus	ort for the Nat (California, Flo s with low alien stries: high alien	ion as a rida, Illi- 1 popula- 1

 $^{^{1}}$ Employers were requested to separately return a post card acknowledging that they responded to our questionnaire. While this enabled us to determine the nonrespondents, we have no way to associate employers with their questionnaires.

garment, and food processing) and all other (low alien) industries. A comparison of our survey estimates of those populations and those of the marketing service and Bureau of Census can be found in table III.4.

Table III.4: Comparison of Numbers of Employers in High/Low Alien Population States and High/Low Alien Population Industries by Data Source

	Dat	a Source			GAO	survey
	Marketing Se	erviceª	1985 C	ensus ^b		imates
States						
High alien population states	2,185,900	(35%)	2,069,672	(36%)	2,086,000	(50%)
Low alien population states	3,892,600	(65%)	3,631,813	(64%)	2,108,000	(50%)
Totals	6,058,500	(100%)	5,701,485	(100%)	4,194,000	(100%)
Industries						
High alien population industries	1,274,900	(21%)	990,284	(17%)	571,000	(14%)
Low alien population Industries	4,783,600	(79%)	4,711,201	(83%)	3,622,000	(86%)
Totals	6,058,500	(100%)	5,701,485	(100%)	4,193,000	(100%)

Note: "High alien population states" are the five states identified by the INS as having the largest population of aliens: California, Florida, Texas, New York, and Illinois. All other states have been defined as "low alien population states." "High alien population industries" are those classified by INS as those employing the largest number of aliens: agriculture, restaurant/hotel, construction, garment, and food processing. All other industries have been classified as "Low alien population industries." ^aMarketing services database, September 15, 1987.

^bCounty Business Patterns—United States, 1985. Washington, DC: Bureau of the Census, November 1987, pp. 1-2.

These numbers are quite close across the strata. However, if you compare the universe of employers by industry, from the marketing service, the 1985 Census, and our survey, a clearly observable difference in the estimates exists. (See table III.5.) This reinforces our decision to report by high/low alien population industry, rather than by the original six strata.

Table III.5: Comparison of the Universe of Employers by Industry

	Data Source						
Industry	Marketing Service ^a	1985 Census ^b	GAO survey estimates				
Agriculture	161,900	63,700	63,000				
Restaurant/ hotel	359,400	399,340	145,000				
Construction	687,200	476,217	340,000				
Garment	38,700	29,458	11,000				
Food processing	27,700	21,569	12,000				
Low alien population Industries	4,783,600	4,711,201	3,622,000				
Totals	6,058,500	5,701,485	4,193,000				

^aMarketing service database, September 15, 1987.

^bCounty Business Patterns—United States, 1985. Washington, DC: Bureau of the Census, November 1987, pp. 1-2.

In order to help determine the seriousness of the migration problem, we compared both weighted and unweighted data to see if there were differences in response patterns in those strata that appeared to be most vulnerable. Overall, we found that there were generally differences of less than 5 percent in weighted and unweighted response differences on both frequencies and cross tabulations. Response differences appeared to be most sensitive to differences caused by the weights for questions with a very small number of respondents. In these instances, the differences only ranged from 3 to 12 percent. Thus, we have reported the findings numerically for instances where the migration differences apparently had relatively little effect and qualitatively in other instances, but we are not able to "reconstitute" the original sample. In any event, the combination of low to moderate item response rates and migration means the precision actually achieved, while we cannot estimate it exactly, could be notably lower than the 95-percent confidence with a 10-percent error we had planned for.

Projected Responses for
Selected FiguresTable III.6
listed.

Table III.6 provides the projected employer universes used in the figures listed.

Table III.6: Employer Universe for Selected Figures

Figure number	Column	Estimated number
3.1	1-9 Employees/Are Aware of Sanctions	2,500,000
	1-9 Employees/Understand They Can be Sanctioned	1,800,000
	10-50 Employees/Are Aware of Sanctions	1,000,000
	10-50 Employees/Understand They Can be Sanctioned	890,000
	51+ Employees/Are Aware of Sanctions	345,000
	51+ Employees/Understand They Can be Sanctioned	325,000
3.2	Employers visited by INS	76,000
	Employers not visited by INS	1,700,000
4.2	Screen Applicants Selectively: Employers unclear about verification requirements	86,000
	Employers clear about verification requirements	1,400,000
	Screen Current Workers Selectively:	
	Employers unclear about verification requirements	86,000
	Employers clear about verification requirements	1,300,000
4.3	Screen Applicants Selectively:	
	INS had visited	87,000
	INS had not visited	2,600,000
	Screen Current Workers Selectively:	
	INS had visited	87,000
	INS had not visited	2,600,000



INTRODUCTION

The U.S. General Accounting Office (GAO), an agency of Congress responsible for evaluating federal programs, is conducting a review of the Immigration Reform and Control Act (IRCA). The purpose of this survey is to gather information from human rights agencies on their awareness of employment-related discrimination coverage under the federal law and to identify whether there are other laws at their levels of government which provide similar coverage.

Part 1 asks questions pertaining to your organization's awareness of IRCA. Part 11 asks questions pertaining to your agency's discrimination laws which deal with national origin employment discrimination, or discrimination based solely on a person's nationality. Part 111 asks questions pertaining to your agency's discrimination laws that address employment discrimination related to a person's citizenship status, separate from national origin. (PLEASE BE SURE TO NOTE THE DISTINCTION BETWEEN QUESTIONS IN PARTS 11 AND 111.) Part IV concerns IRCA and your jurisdiction's law. Part V asks about your organization. Space is provided in Part VI for any comments you may have.

The questionnaire should be answered by the head of the organization or designee in consultation with key staff familiar with your organization's processing of discrimination charges. Your responses will be treated <u>confidentially</u>. They will be combined with others and used only in summary form in our report. Most of the questions can be easily answered by checking boxes or filling in blanks. The questionnaire should take about 10 minutes to complete. Space has been provided at the end of the questionnaire for any additional pages may be attached. If you have questions, please call Ms. Linda Watson at (202) 357-1019.

Please return the completed questionnaire in the enclosed pre-addressed envelope within 10 days of receipt. In the event the envelope is misplaced, our return address is:

U-S- General Accounting Office General Government Division Ms- Linda Watson 441 G Street, NW Room 3660 Washington, D-C- 20548

Thank you for your help.

U.S. GENERAL ACCOUNTING OFFICE

SURVEY OF STATE/LOCAL HUMAN RIGHTS AGENCIES ON UNFAIR IMMIGRATION-RELATED EMPLOYMENT PRACTICES

> PART 1. THE IMMIGRATION REFORM AND CONTROL ACT (IRCA)

BACKGROUND

In November 1986, a federal immigration taw was passed, the Immigration Reform and Control Act (IRCA). It includes specific provisions to protect individuals against employment discrimination in hiring and firing based on national origin and citizenship status. The Office of Special Counsel for Immigration-Related Unfair Employment Practices (OSC) in the Department of Justice handles IRCA employment discrimination charges.

- Prior to receiving this questionnaire, how familiar, if at all, were you with IRCA's employment discrimination provisions? (CHECK ONE+)
 - (5) 1. [31] Very greatly familiar 2. [39] Greatly familiar CONTINUE TO
 - 3. [32] Moderately familiar QUESTION 2.)
 - 4. [12] Somewhat familiar -----
 - 5. [7] Little or no familiarity (SKIP TO PART 11, PAGE 2.)

N=81

	RCA's discrimination prov 10 FOR EACH SOURCE.)			(CHECK ONE.) N=75 (19) 1. [6] Yes
	SOURCE	(1)	No (2)	2. [66] No
	Office of Special Counsel for Immigration-Related Unfair Employment Practic (OSC), Department of Just	ice [19]	[45] (6)	3. [3] Don't know
2.	Immigration and Naturaliz Service (INS)		[28] (7)	PARTS II AND III ASK FOR INFORMATION ABOUT YOUR AGENCY'S DISCRIMINATION LAWS WHICH ARE APPLICABLE TO YOUR ORGANIZATION.
5.	Equal Employment Opportun Commission (EEOC)	ity	[13] (8)	PART II. YOUR AGENCY'S NATIONAL ORIGIN EMPLOYMENT DISCRIMINATION LAWS
4.	State office (specify)		[39] (9)	National origin discrimination refers to
5.	City office (specify)		[43] (10)	discriminatory actions taken by an employer as a result of one's national origin. (FOR CITIZENSHIP STATUS EMPLOYMENT DISCRIMINATION, SEE PART 111,
5.	County office (specify)	N=50	L 491 (11)	PAGE 3.) 5. Does the jurisdiction (state, county, or city)
7.	Radio, TV announcements	N=51 I 291 N=59	[30] (12)	under which your organization operates have a law which prohibits national origin employment discrimination? (CHECK ONE.)
~	Other (specify)		· · · · •	(20)
8.	·	_N=28 [28] _	[-] (13)	1. [81] Yes (CONTINUE TO QUESTION 6.)
•	Which of the following ty assistance, if any, has yo received regarding IRCA's provisions? (CHECK YES Of	- bes of inform bur organiza discriminat	mation/ tion ion	1. [81] Yes (CONTINUE TO QUESTION 6.) 2. [-] No(SKIP TO PART 111, 3. [-] Don't know PAGE 3.) N=81
•	assistance, if any, has yo received regarding IRCA's	- bes of inform bur organiza discriminat	mation/ tion ion H ITEM.)	2. [-] No(SKIP TO PART []], 3. [-] Don't knowPAGE 3.) N=B1
•	assistance, if any, has yo received regarding IRCA's provisions? (CHECK YES OF INFORMATION/ASSISTANCE OSC's toll-free (800)	- bes of inform our organiza discriminat R NO FOR EAC 	mation/ tion H ITEM.) - <u>No</u> (2)	2. [-] NO(SKIP TO PART []], 3. [-] Don't knowPAGE 3.)
	assistance, if any, has yo received regarding IRCA's provisions? (CHECK YES Of INFORMATION/ASSISTANCE	- bes of inform our organiza discriminat R NO FOR EAC <u>Yes</u> (1) N=64 1 22]	mation/ tion ion H ITEM.)	<pre>2. [-] No(SKIP TO PART III, 3. [-] Don't know PAGE 3.) N=B1 6. Is this law a state, county, or city law? (CHECK ONE.)</pre>
· 1. 2.	assistance, if any, has yo received regarding IRCA's provisions? (CHECK YES OF INFORMATION/ASSISTANCE OSC's toli-free (800) telephone number	- bes of inform our organiza discriminat R NO FOR EAC <u>Yes</u> (1) N=64 1 22]	mation/ tion ion H ITEM•) - <u>No</u> (2) (42) (14)	2. [-] No 3. [-] Don't know (SKIP TO PART III, 3. [-] Don't know PAGE 3.) N=B1 6. Is this law a state, county, or city law? (CHEOK ONE.) N=74 (21)
· 1. 2.	assistance, if any, has yo received regarding IRCA's provisions? (CHECK YES OF INFORMATION/ASSISTANCE OSC's toll-free (800) telephone number OSC's address	- bes of inform our organiza discriminat R NO FOR EAC <u>Yes</u> (1) N=64 [22] N=65 [28]	mation/ tion ion H ITEM•) - <u>No</u> (2) (42) (14)	2. [-] No 3. [-] Don't know → (SKIP TO PART III, 3. [-] Don't know → PAGE 3.) N=81 6. Is this law a state, county, or city law? (CHECK ONE.) N=74 (21) 1. [40] State law
· 1. 2.	assistance, if any, has yo received regarding IRCA's provisions? (CHECK YES OF INFORMATION/ASSISTANCE OSC's toll-free (800) telephone number OSC's address OSC's address	- pes of inform pur organiza discriminat RNO FOR EAC <u>Yes</u> (1) N=64 [22] N=65 [28] N=66 [22] tions	mation/ tion H ITEM.) - <u>No</u> (42] (14) [37] (15)	<pre>2. [-] No(SKIP TO PART III, 3. [-] Don't knowPAGE 3.) N=B1 6. Is this law a state, county, or city law? (CHECK ONE.)N=74 (21) 1. [40] State law 2. [7] County law 3. [27] City law 7. Does your organization have responsibility for investigating national origin employment discrimination charges? (CHECK ONE.)</pre>
1. 2. 3.	assistance, if any, has yo received regarding IRCA's provisions? (CHECK YES OF INFORMATION/ASSISTANCE OSC's toll-free (800) telephone number OSC's address OSC charge forms QRT-37 (Jul. 87) Training to counsel individuals about protec	- bes of inform pur organiza discriminat R NO FOR EAC <u>Yes</u> (1) N=64 [22] N=65 [28] N=66 [22] tions N=67 [14]	<pre>mation/ tion ion H TEM.) - No (42) (14) [37] (15) [44] (16) [53] (17)</pre>	<pre>2. [-] No(SKIP TO PART III, 3. [-] Don't knowPAGE 3.) N=B1 6. Is this law a state, county, or city law? (CHECK ONE.)N=74 (21) 1. [40] State law 2. [7] County law 3. [27] City law 7. Does your organization have responsibility for investigating national origin employment</pre>
1. 2. 3.	assistance, if any, has yo received regarding IRCA's provisions? (CHECK YES OF INFORMATION/ASSISTANCE OSC's tol:-free (800) telephone number OSC's address OSC charge forms ORT-37 (Jul. 87) Training to counsel individuals about protect under IRCA	- bes of inform pur organiza discriminat R NO FOR EAC <u>Yes</u> (1) N=64 [22] N=65 [28] N=66 [22] tions N=67 [14]	mation/ tion ion H TEM.) - <u>No</u> (42] (14) [37] (15) [44] (16)	<pre>2. [-] No(SKIP TO PART III, 3. [-] Don't knowPAGE 3.) N=B1 6. Is this law a state, county, or city law? (CHECK ONE.)N=74 (21) 1. [40] State law 2. [7] County law 3. [27] City law 7. Does your organization have responsibility for investigating national origin employment discrimination charges? (CHECK ONE.) (22)</pre>

0.	In order for this law to be applicable under	PART III. YOUR AGENCY'S CITIZENSHIP STATUS
	your organization's jurisdiction, what is the	EMPLOYMENT DISCRIMINATION LAWS
	minimum number of employees the employer must	
	have? (ENTER NUMBER. IF NONE, ENTER "0.")	We are defining employment discrimination due to
	(23-24)	citizenship status as discriminatory actions taken by
		an employer based solely on an individual's
	Number of employees for law to apply: 0 - 15	immigration status. An example of citizenship status
	(minimum)	emptoyment discrimination is when an employer has a
		policy to hire only applicants who are U.S. citizens
9.	Does your organization generally investigate and	regardless of the individual's national origin,
	process national origin employment discrimina-	having the effect of discrimination against
	tion charges received or do you generally	non-citizens. (FOR NATIONAL ORIGIN DISCRIMINATION,
	forward, without investigation, some or all of	SEE PART 11, PAGE 2.)
	these cases to another agency? (CHECK ONE.)	
	(25)	13. Does the jurisdiction under which your
	1. [77] Keep most or N≖80	organization operates (the state, county, and/or
	all the cases	city) have a law prohibiting citizenship status
	→(SKIP TO	employment discrimination when national origin
	2. [3] Keep about half QUESTION 11.)	is not a factor? (CHECK ONE.)
	the cases/refer	(41)
	about half	1. [7] Yes (CONTINUE TO QUESTION 14.)
	 [0] Forward, without Investigation, 	2. [7]] No
	most or all the cases (CONTINUE	SKIP TO PART IV.
	TO QUESTION 10.)	3. [3] Don't know - PAGE 4)
		N≖81
10.	If you forward, without investigation, most or	
	all of your cases, to what organization do you	14. Does your organization have responsibility for
	forward them? (ENTER NAME OF ORGANIZATION AND	investigating citizenship status employment
	ADDRESS+) (26)	discrimination charges? (CHECK ONE.)
		discrimination charges? (CHECK ONE.) (42)
		discrimination charges? (CHECK ONE.)
		discrimination charges? (CHECK ONE.) (42) 1. L 7) Yes (CONTINUE TO QUESTION 15.)
		discrimination charges? (CHECK ONE.) (42) 1. L 7) Yes (CONTINUE TO QUESTION 15.) 2. L 0) No (SKIP TO PART IV, p.4)
		discrimination charges? (CHECK ONE.) (42) 1. L 7) Yes (CONTINUE TO QUESTION 15.)
11.	ADDRESS.) (26)	discrimination charges? (CHECK ONE.) (42) 1. L 7) Yes (CONTINUE TO QUESTION 15.) 2. L 0) No (SKIP TO PART IV, p.4) N=7
11.	ADDRESS.) (26)	discrimination charges? (CHECK ONE.) (42) 1. L 7) Yes (CONTINUE TO QUESTION 15.) 2. L 0) No (SKIP TO PART IV, p.4) N=7 15. In order for this law to be applicable under
11.	ADDRESS.) (26)	discrimination charges? (CHECK ONE.) (42) 1. L 7) Yes (CONTINUE TO QUESTION 15.) 2. L 0) No (SKIP TO PART 1V, p.4) N=7 15. In order for this law to be applicable under your organization's jurisdiction, what is the
11.	ADDRESS.) (26) Approximately how many national origin employment discrimination charges were filed	 discrimination charges? (CHECK ONE.) (42) 1. L 7) Yes (CONTINUE TO QUESTION 15.) 2. L 0) No (SKIP TO PART 1V, p.4) N=7 15. In order for this law to be applicable under your organization's jurisdiction, what is the minimum number of employees the employer must
11.	ADDRESS.) (26) Approximately how many national origin employment discrimination charges were filed directly with your organization in fiscal year	discrimination charges? (CHECK ONE.) (42) 1. L 7) Yes (CONTINUE TO QUESTION 15.) 2. L 0) No (SKIP TO PART 1V, p.4) N=7 15. In order for this law to be applicable under your organization's jurisdiction, what is the
11.	ADDRESS.) (26) Approximately how many national origin employment discrimination charges were filed directly with your organization in fiscal year 1987? (ENTER NUMBER. IF NONE, ENTER "0" AND	 discrimination charges? (CHECK ONE.) (42) 1. [7] Yes (CONTINUE TO QUESTION 15.) 2. [0] No (SKIP TO PART 17, p.4) N=7 15. In order for this law to be applicable under your organization's jurisdiction, what is the minimum number of employees the employer must have? (ENTER NUMBER. IF NONE, ENTER "0.")
11.	ADDRESS.) (26) Approximately how many national origin employment discrimination charges were filed directly with your organization in fiscal year 1987? (ENTER NUMBER. IF NONE, ENTER "0" AND SKIP TO PART III.) (27-30)	 discrimination charges? (CHECK ONE.) (42) 1. [7] Yes (CONTINUE TO QUESTION 15.) 2. [0] No (SKIP TO PART IV, p.4) N=7 15. In order for this law to be applicable under your organization's jurisdiction, what is the minimum number of employees the employer must have? (ENTER NUMBER. IF NONE, ENTER "0.") (43-44)
11.	ADDRESS.) (26) Approximately how many national origin employment discrimination charges were filed directly with your organization in fiscal year 1987? (ENTER NUMBER. IF NONE, ENTER "0" AND SKIP TO PART III.) (27-30)	 discrimination charges? (CHECK ONE.) (42) 1. L 7) Yes (CONTINUE TO QUESTION 15.) 2. L 0) No (SKIP TO PART IV, p.4) N=7 15. In order for this law to be applicable under your organization's jurisdiction, what is the minimum number of employees the employer must have? (ENTER NUMBER. IF NONE, ENTER "0.") (43-44) N=7
11.	ADDRESS.) (26) Approximately how many national origin employment discrimination charges were filed directly with your organization in fiscal year 1987? (ENTER NUMBER. IF NONE, ENTER "0" AND SKIP TO PART III.) (27-30) Charges filed: Average = 67	 discrimination charges? (CHECK ONE.) (42) 1. L 7) Yes (CONTINUE TO QUESTION 15.) 2. L 0) No (SKIP TO PART IV, p.4) N=7 15. In order for this law to be applicable under your organization's jurisdiction, what is the minimum number of employees the employer must have? (ENTER NUMBER. IF NONE, ENTER "0.") (43-44) N=7 Number of employees for law to apply: 0 - 15
11.	ADDRESS.) (26) Approximately how many national origin employment discrimination charges were filed directly with your organization in fiscal year 1987? (ENTER NUMBER. IF NONE, ENTER "O" AND SKIP TO PART III.) (27-30) Charges filed: Average = 67 Median = 13	 discrimination charges? (CHECK ONE.) (42) 1. L 7) Yes (CONTINUE TO QUESTION 15.) 2. L 0) No (SKIP TO PART IV, p.4) N=7 15. In order for this law to be applicable under your organization's jurisdiction, what is the minimum number of employees the employer must have? (ENTER NUMBER. IF NONE, ENTER "0.") (43-44) N=7
	ADDRESS.) (26) Approximately how many national origin employment discrimination charges were filed directly with your organization in fiscal year 1987? (ENTER NUMBER. IF NONE, ENTER "0" AND SKIP TO PART III.) (27-30) Charges filed: Average = 67 Median = 13 N=77	discrimination charges? (CHECK ONE.) (42) 1. [7] Yes (CONTINUE TO QUESTION 15.) 2. [0] No (SKIP TO PART IV, p.4) N=7 15. In order for this law to be applicable under your organization's jurisdiction, what is the minimum number of employees the employer must have? (ENTER NUMBER. IF NONE, ENTER "0.") (43-44) N=7 Number of employees for law to apply: 0 - 15 (minimum)
	ADDRESS.) (26) Approximately how many national origin employment discrimination charges were filed directly with your organization in fiscal year 1987? (ENTER NUMBER. IF NONE, ENTER "0" AND SKIP TO PART III.) (27-30) Charges filed: Average = 67 Median = 13 N=77 Of those charges (in Question 11), about how	 discrimination charges? (CHECK ONE.) (42) 1. [7] Yes (CONTINUE TO QUESTION 15.) 2. [0] No (SKIP TO PART IV, p.4) N=7 15. In order for this law to be applicable under your organization's jurisdiction, what is the minimum number of employees the employer must have? (ENTER NUMBER. IF NONE, ENTER "0.") (43-44) N=7 Number of employees for law to apply: 0 - 15 (minimum) 16. Does your organization generally investigate and
	ADDRESS.) (26) Approximately how many national origin employment discrimination charges were filed directly with your organization in fiscal year 1987? (ENTER NUMBER. IF NONE, ENTER "0" AND SKIP TO PART III.) (27-30) Charges filed: Average = 67 Median = 13 N=77 Of those charges (in Question 11), about how many were related to employers' biring or firing	 discrimination charges? (CHECK ONE.) (42) 1. [7] Yes (CONTINUE TO QUESTION 15.) 2. [0] No (SKIP TO PART IV, p.4) N=7 15. In order for this law to be applicable under your organization's jurisdiction, what is the minimum number of employees the employer must have? (ENTER NUMBER. IF NONE, ENTER "0.") (43-44) N=7 Number of employees for law to apply: 0 - 15 (minimum) 16. Does your organization generally investigate and process citizen status employment discrimination
	ADDRESS.) (26) Approximately how many national origin employment discrimination charges were filed directly with your organization in fiscal year 1987? (ENTER NUMBER. IF NONE, ENTER "0" AND SKIP TO PART III.) (27-30) Charges filed: Average = 67 Median = 13 N=77 Of those charges (in Question 11), about how many were related to employers' biring or firing practices? (ENTER NUMBERS. IF NONE, ENTER "0."	 discrimination charges? (CHECK ONE.) (42) 1. L 7) Yes (CONTINUE TO QUESTION 15.) 2. L 0) No (SKIP TO PART IV, p.4) N=7 15. In order for this law to be applicable under your organization's jurisdiction, what is the minimum number of employees the employer must have? (ENTER NUMBER. IF NONE, ENTER "0.") (43-44) N=7 Number of employees for law to apply: 0 - 15 (minimum) 16. Does your organization generally investigate and process citizen status employment discrimination charges received or do you generally forward,
	ADDRESS.) (26) Approximately how many national origin employment discrimination charges were filed directly with your organization in fiscal year 1987? (ENTER NUMBER. IF NONE, ENTER "0" AND SKIP TO PART III.) (27-30) Charges filed: Average = 67 Median = 13 N=77 Of those charges (in Question 11), about how many were related to employers' biring or firing practices? (ENTER NUMBERS. IF NONE, ENTER "0." IF YOU DON'T KEEP RECORDS IN THIS FORMAT, CHECK	 discrimination charges? (CHECK ONE.) (42) 1. L 7) Yes (CONTINUE TO QUESTION 15.) 2. L 0) No (SKIP TO PART IV, p.4) N=7 15. In order for this law to be applicable under your organization's jurisdiction, what is the minimum number of employees the employer must have? (ENTER NUMBER. IF NONE, ENTER "0.") (43-44) N=7 Number of employees for law to apply: 0 - 15 (minimum) 16. Does your organization generally investigate and process citizen status employment discrimination charges received or do you generally forward, without investigation, some or all of these
	ADDRESS.) (26) Approximately how many national origin employment discrimination charges were filed directly with your organization in fiscal year 1987? (ENTER NUMBER. IF NONE, ENTER "0" AND SKIP TO PART III.) (27-30) Charges filed: Average = 67 Median = 13 N=77 Of those charges (in Question 11), about how many were related to employers' biring or firing proctices? (ENTER NUMBERS. IF NONE, ENTER "0." IF YOU DON'T KEEP RECORDS IN THIS FORMAT, CHECK "N/A.")	 discrimination charges? (CHECK ONE.) (42) 1. [7] Yes (CONTINUE TO QUESTION 15.) 2. [0] No (SKIP TO PART IV, p.4) N=7 15. In order for this law to be applicable under your organization's jurisdiction, what is the minimum number of employees the employer must have? (ENTER NUMBER. IF NONE, ENTER "0.") (43-44) N=7 Number of employees for law to apply: 0 - 15 (minimum) 16. Does your organization generally investigate and process citizen status employment discrimination charges received or do you generally forward, without investigation, some or all of these cases to another agency? (CHECK ONE.)
	ADDRESS.) (26) Approximately how many national origin employment discrimination charges were filed directly with your organization in fiscal year 19872 (ENTER NUMBER. IF NONE, ENTER "O" AND SKIP TO PART III.) (27-30) Charges filed: Average = 67 Median = 13 N=77 Of those charges (in Question 11), about how many were related to employers' hiring or firing practices? (ENTER NUMBERS. IF NONE, ENTER "O." IF YOU DON'T KEEP RECORDS IN THIS FORMAT, CHECK "N/A.") N/A	 discrimination charges? (CHECK ONE.) (42) 1. [7] Yes (CONTINUE TO QUESTION 15.) 2. [0] No (SKIP TO PART IV, p.4) N=7 15. In order for this law to be applicable under your organization's jurisdiction, what is the minimum number of employees the employer must have? (ENTER NUMBER. IF NONE, ENTER "0.") (43-44) N=7 Number of employees for law to apply: 0 - 15 (minimum) 16. Does your organization generally investigate and process citizen status employment discrimination charges received or do you generally forward, without investigation, some or all of these cases to another agency? (CHECK ONE.) (45)
	ADDRESS.) (26) Approximately how many national origin employment discrimination charges were filed directly with your organization in fiscal year 1987? (ENTER NUMBER. IF NONE, ENTER "0" AND SKIP TO PART III.) (27-30) Charges filed: Average = 67 Median = 13 N=77 Of those charges (in Question 11), about how many were related to employers' biring or firing practices? (ENTER NUMBERS. IF NONE, ENTER "0." IF YOU DON'T KEEP RECORDS IN THIS FORMAT, CHECK "N/A.") N/A Number of (CHECK	 discrimination charges? (CHECK ONE.) (42) 1. [7] Yes (CONTINUE TO QUESTION 15.) 2. [0] No (SKIP TO PART IV, p.4) N=7 15. In order for this law to be applicable under your organization's jurisdiction, what is the minimum number of employees the employer must have? (ENTER NUMBER. IF NONE, ENTER "0.") (43-44) N=7 Number of employees for law to apply: 0 - 15 (minimum) 16. Does your organization generally investigate and process citizen status employment discrimination charges received or do you generally forward, without investigation, some or all of these cases to another agency? (CHECK ONE.) (45) 1. [6] Keep most or
	ADDRESS.) (26) Approximately how many national origin employment discrimination charges were filed directly with your organization in fiscal year 19872 (ENTER NUMBER. IF NONE, ENTER "O" AND SKIP TO PART III.) (27-30) Charges filed: Average = 67 Median = 13 N=77 Of those charges (in Question 11), about how many were related to employers' hiring or firing practices? (ENTER NUMBERS. IF NONE, ENTER "O." IF YOU DON'T KEEP RECORDS IN THIS FORMAT, CHECK "N/A.") N/A	 discrimination charges? (CHECK ONE.) (42) (42) (42) (42) (42) (42) (42) (42) (42) (42) (42) (42) (42) (42) (42) (42) (42) (42) (42) (42) (42) (42) 15. In order for this law to QUESTION 15.) (42) (42) (42) (42) 15. In order for this law to QUESTION 15.) (42) (42) (42) (42) 15. In order for this law to PART IV, p.4) (8) (9) (9) (41) (43) (43) 16. Does your organization generally investigate and process citizen status employment discrimination charges received or do you generally forward, without investigation, some or all of these cases to another agency? (CHECK ONE.) (45) (45) (46) (46) (46)
	ADDRESS.) (26) Approximately how many national origin employment discrimination charges were filed directly with your organization in fiscal year 1987? (ENTER NUMBER. IF NONE, ENTER "O" AND SKIP TO PART III.) (27-30) Charges filed: Average = 67 Median = 13 N=77 Of those charges (in Question 11), about how many were related to employers' biring or firing prectices? (ENTER NUMBERS. IF NONE, ENTER "O." IF YOU DON'T KEEP RECORDS IN THIS FORMAT, CHECK "N/A.") N/A Number of (CHECK charges OR BOX)	 discrimination charges? (CHECK ONE.) (42) (42) (42) (42) (42) (43) (43) (45)
	ADDRESS.) (26) Approximately how many national origin employment discrimination charges were filed directly with your organization in fiscal year 1987? (ENTER NUMBER. IF NONE, ENTER "0" AND SKIP TO PART III.) (27-30) Charges filed: Average = 67 Median = 13 N=77 Of those charges (in Question 11), about how many were related to employers' biring or firing practices? (ENTER NUMBERS. IF NONE, ENTER "0." IF YOU DON'T KEEP RECORDS IN THIS FORMAT, CHECK "N/A.") N/A Number of (CHECX charges OR BOX) Average=9	<pre>discrimination charges? (CHECK ONE.)</pre>
	ADDRESS.) (26) Approximately how many national origin employment discrimination charges were filed directly with your organization in fiscal year 19872 (ENTER NUMBER. IF NONE, ENTER "O" AND SKIP TO PART III.) (27-30) Charges filed: Average = 67 Median = 13 N=77 Of those charges (in Question 11), about how many were related to employers' hiring or firing practices? (ENTER NUMBERS. IF NONE, ENTER "O." IF YOU DON'T KEEP RECORDS IN THIS FORMAT, CHECK "N/A.") N/A Number of (CHECK charges OR BOX) Average=9 1. Hiring Median=2 () (31-35)	<pre>discrimination charges? (CHECK ONE.)</pre>
	ADDRESS.) (26) Approximately how many national origin employment discrimination charges were filed directly with your organization in fiscal year 1987? (ENTER NUMBER. IF NONE, ENTER "0" AND SKIP TO PART III.) (27-30) Charges filed: Average = 67 Median = 13 N=77 Of those charges (in Question 11), about how many were related to employers' biring or firing practices? (ENTER NUMBERS. IF NONE, ENTER "0." IF YOU DON'T KEEP RECORDS IN THIS FORMAT, CHECK "N/A.") N/A Number of (CHECK <u>charges</u> OR <u>BOX</u>) Average=9 I. Hiring Median=2 (1 (31-35) N=49	<pre>discrimination charges? (CHECK ONE.)</pre>
	ADDRESS.) (26) Approximately how many national origin employment discrimination charges were filed directly with your organization in fiscal year 19872 (ENTER NUMBER. IF NONE, ENTER "0" AND SKIP TO PART III.) (27-30) Charges filed: Average = 67 Median = 13 N=77 Of those charges (in Question 11), about how many were related to employers' biring or firing practices? (ENTER NUMBERS. IF NONE, ENTER "0." IF YOU DON'T KEEP RECORDS IN THIS FORMAT, CHECK "N/A.") N/A Number of (CHECK charges OR BOX) Average=9 1. Hiring Median=2 () (31-35) N=49 Average=30	<pre>discrimination charges? (CHECK ONE.)</pre>
	ADDRESS.) (26) Approximately how many national origin employment discrimination charges were filed directly with your organization in fiscal year 19872 (ENTER NUMBER. IF NONE, ENTER "0" AND SKIP TO PART III.) (27-30) Charges filed: Average = 67 Median = 13 N=77 Of those charges (in Question 11), about how many were related to employers' biring or firing practices? (ENTER NUMBERS. IF NONE, ENTER "0." IF YOU DON'T KEEP RECORDS IN THIS FORMAT, CHECK "N/A.") N/A Number of (CHECX Charges OR BOX) Average=9 1. Hiring Median=2 [] (31-35) N=49 Average=30 2. Firing Median=5 [] (36-40)	<pre>discrimination charges? (CHECK ONE.)</pre>
	ADDRESS.) (26) Approximately how many national origin employment discrimination charges were filed directly with your organization in fiscal year 19872 (ENTER NUMBER. IF NONE, ENTER "0" AND SKIP TO PART III.) (27-30) Charges filed: Average = 67 Median = 13 N=77 Of those charges (in Question 11), about how many were related to employers' biring or firing practices? (ENTER NUMBERS. IF NONE, ENTER "0." IF YOU DON'T KEEP RECORDS IN THIS FORMAT, CHECK "N/A.") N/A Number of (CHECK charges OR BOX) Average=9 1. Hiring Median=2 () (31-35) N=49 Average=30	<pre>discrimination charges? (CHECK ONE.)</pre>

	all of your cases, to what organization do you forward them? (ENTER NAME OF ORGANIZATION AND	this would consti- law.				,	
	ADDRESS.) (46)						(62)
18.	Approximately how many citizenship status employment discrimination charges were filed directly with your organization in fiscal year						
	1987? (ENTER NUMBER. IF NONE, ENTER "O" AND SKIP TO PART IV.)						
	(47-50)						
	Charges filed:						
	N=7						
19.	Of those charges (in Question 18), about how many were related to employers' hiring or firing practices? (ENTER NUMBERS. IF NONE, ENTER "0." IF YOU DON'T KEEP RECORDS IN THIS FORMAT, CHECK "N/A.")						
	N/A Number of (CHECK						
	charges OR BOX)						
	l. Hiring <u>Totai=1</u> [] (51-54) N=1						
	2. Firing <u>Total=1</u> () (56-59) N=1						
PART	IV. IRCA AND YOUR JURISDICTION'S LAW						
	We are interested in finding out how your laws						
comp	bare with IRCA.	22. Are aliens who ar	e not a	uthor i	zed to	work	in th
20.	Under IRCA, if an employer is trying to decide	U.S. covered by y	our jur	isdict	tion's	law ag	
	between two individuals to fill a specific job, and both are equally qualified for the job, the	an employer's dis practices? (CHEC					F YOU
	employer may give preference in hiring to the U.S. citizen.	JURISDICTION DOES CITIZENSHIP STATU APPLICABLE.")	NOT HA	VE A N	ATIONA	LORIG	IN OR
	if, in this situation the employer hired the U-S- citizen, could this constitute a violation			<u> </u>			1
	of any law which your organization investigates	YOUR JURISDICTION'S	Yes	No	Don't know	N/A	
	or enforces? (CHECK ONE.) N=77 (62)	LAWS	0	(2)	(3)	(4)	
	1. [9] Definitely yes	1. National origin					(63
	2. [25] Probably yes QUESTION 21.)	N=79	47	17	13	2	
	3. [21] Uncertain	2. Citizenship status N=79		3	2	71	(64
				ļ	<u> </u>		ļ
	4. [18] Probably no	Į					
	5. [4] Definitely no ———	4					

PART V. YOUR ORGANIZATION	PART VI. COMMENTS
Finally, we would like to find out something about the approximate size of your organization and the person who filled out this questionnaire.	25. If you have any comments regarding any previous questions, please use the space provided below. If necessary, additional sheets may be attached (70)
23. <u>Approximately</u> , how many charges of discrimination were filed directly with your organization in fiscal year 1987? (ENTER NUMBER. INCLUDE ALL CHARGES, SUCH AS SEX, AGE, EMPLOYMENT ETC.)	
(65-69) Total charges: Average=810 Median=277 N=78	
24. Please provide the following information in case we need to contact you for any follow-up questons. Please remember that you responses will be confidential.	
Name:	
Title:	
Organization:	
	PLEASE REMEMBER TO RETURN YOUR QUESTIONNAIRE IN THE ENCLOSED, PRE-ADDRESSED ENVELOPE.
QCD /MS / 7-88	
GGD/MS/7-88	THANK YOU FOR YOUR HELP.

General Government Division, Washington, D.C.	Arnold P. Jones, Senior Associate Director, (202) 275-8389 James M. Blume, Group Director Alan M. Stapleton, Project Director C. Jay Jennings, Deputy Project Manager Linda R. Watson, Deputy Project Manager Eleanor L. Johnson, Social Science Analyst
Atlanta Regional Office	Mario L. Artesiano, Regional Manager Representative
Dallas Regional Office	Arthur L. Nisle, Regional Manager Representative
Chicago Regional Office	Harriet Drummings, Regional Manager Representative
Los Angeles Regional Office	Michael P. Dino, Regional Manager Representative
New York Regional Office	John D. Carrera, Regional Manager Representative

Requests for copies of GAO reports should be sent to:

U.S. General Accounting Office Post Office Box 6015 Gaithersburg, Maryland 20877

Telephone 202-275-6241

The first five copies of each report are free. Additional copies are \$2.00 each.

There is a 25% discount on orders for 100 or more copies mailed to a single address.

Orders must be prepaid by cash or by check or money order made out to the Superintendent of Documents. United States General Accounting Office Washington, D.C. 20548

Official Business Penalty for Private Use \$300 First-Class Mail Postage & Fees Paid GAO Permit No. G100

. .

٠