

October 2023

FEDERAL REAL PROPERTY

Agencies Need New Benchmarks to Measure and Shed Underutilized Space

GAO Highlights

Highlights of GAO-24-107006, a report to congressional committees

Why GAO Did This Study

The federal government owns over 460 million square feet of office space that costs billions annually to operate and maintain. The pandemic changed how people work providing the federal government with a unique opportunity to reconsider how much and what type of office space it needs.

GAO was asked to review agency use of federal buildings. This report 1) assesses the extent to which agencies utilized their headquarters buildings in selected weeks of early 2023, and 2) discusses challenges agency officials identified to increasing the utilization of their headquarters buildings, among other objectives.

GAO collected building size and attendance data from the 24 agencies in the Federal Real Property Council for 1 week each in January, February, and March of 2023. GAO calculated the utilization of each headquarters building by dividing its in-office attendance for the sample period by the building's capacity. Capacity was calculated by dividing usable square footage by a per-person benchmark used by the General Services Administration. GAO interviewed agency officials and gathered information at Federal Real Property Council meetings in 2023.

What GAO Recommends

GAO is recommending that the Office of Management and Budget, as the Chair of the Federal Real Property Council, leads the development and use of benchmarks for measuring building utilization that account for greater levels of telework. The Office of Management and Budget agreed with this recommendation.

View GAO-24-107006. For more information, contact David Marroni at (202) 512-2834 or MarroniD@gao.gov.

FEDERAL REAL PROPERTY

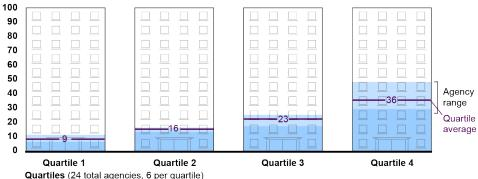
Agencies Need New Benchmarks to Measure and Shed Underutilized Space

What GAO Found

Federal agencies have long struggled to determine how much office space they need to fulfill their missions. Retaining excess and underutilized space is one of the main reasons that federal real property management has remained on GAO's High-Risk List since 2003. Seventeen of the 24 federal agencies in the Federal Real Property Council used an estimated average 25 percent or less of their headquarters building's capacity for 1 week in each of January, February, and March of 2023. Agencies at the higher end of the range, used an estimated 40 to 49 percent of the capacity of their headquarters on average during these weeks.

Estimated Weekly Averages of Utilization of Federal Headquarters Buildings across Three-Week Sample (1 week in each of January, February, and March 2023), by Quartile

Building utilization percentage



Source: GAO analysis of data from 24 federal agencies; GAO (illustrations). | GAO-24-107006

Agency officials identified challenges to increasing utilization, including a lack of benchmarks for:

- how agencies measure utilization, and
 - full utilization that accounts for increased telework.

In 2021, the Office of Management and Budget instructed agencies to consider using evidence of building utilization to support space planning and allowed each agency to establish utilization measures and benchmarks. Agency officials GAO spoke with said that they had not developed utilization benchmarks that account for increased telework. At a Federal Real Property Council meeting held in July 2023, most agency officials agreed that the Office of Management and Budget and the Council were best positioned to develop measures and benchmarks. Differences in agencies' measures, calculations, and benchmarks can contribute to differences in capacity and utilization measures across the government. A standard for measuring utilization and a benchmark that accounts for higher levels of telework could help the federal government more consistently identify underutilized space within and across agencies. This information could support better alignment of the federal real property portfolio with future needs and cost reductions from releasing unneeded space.

Contents

Letter		1
	Background Most Agencies Used on Average an Estimated 25 Percent or Less of Their Headquarters' Capacity during Selected Weeks in 2023	5 7
	Underutilized Federal Office Space Has Various Costs Agencies Face Challenges Increasing Utilization, Including a Lack	10
	of Government-Wide Benchmarks Conclusions	11 16
	Recommendation for Executive Action	17
	Agency Comments	17
Appendix I	The Headquarters Buildings of the 24 Agencies in the Federal Real Property Council	19
Appendix II	Comments from the Nuclear Regulatory Commission	21
Appendix III	Comments from the Social Security Administration	22
Appendix IV	Comments from the U.S. Agency for International Development	23
Appendix V	GAO Contact and Staff Acknowledgments	25
Table		
	Table 1: Agency Headquarters Buildings	20
Figures		
	Figure 1: Headquarters Buildings for the Departments of Energy, Labor, Treasury (top row), Commerce, Housing and Urban Development, and Agriculture (bottom row) Figure 2: Estimated Weekly Averages of Utilization of Federal Headquarters Buildings across a 3-Week Sample (One	6

Week in Each of January, February, and March 2023), by Quartile	8
Figure 3: Top Challenges to Increasing Headquarters Utilization	
as Identified by Federal Real Property Council Members	
in April 2023	12
Figure 4: Office Space at the Headquarters of the Department of Housing and Urban Development — Before Update (left),	
and Updated (right)	13
Figure 5: Shared Workspaces within the Department of Agriculture	15
Figure 6: Location of Federal Real Property Council Agency	
Headquarters Buildings	19

Abbreviations

Chief Financial Officers
General Services Administration
Federal Real Property Council
Office of Management and Budget

This is a work of the U.S. government and is not subject to copyright protection in the United States. The published product may be reproduced and distributed in its entirety without further permission from GAO. However, because this work may contain copyrighted images or other material, permission from the copyright holder may be necessary if you wish to reproduce this material separately.

U.S. GOVERNMENT ACCOUNTABILITY OFFICE

441 G St. N.W. Washington, DC 20548

October 26, 2023

The Honorable Tom Carper Chairman The Honorable Shelley Moore Capito Ranking Member Committee on Environment and Public Works United States Senate

The Honorable Sam Graves Chairman The Honorable Rick Larsen Ranking Member Committee on Transportation and Infrastructure House of Representatives

The federal government owns 460 million square feet of office space, costing billions annually to operate and maintain based on 2022 data. During the pandemic, federal agencies operated under a maximum telework posture, with many employees working away from the office. As the country emerges from the pandemic and agencies continue to offer telework as an option, the federal government has a unique opportunity to reconsider how much and what type of office space it needs.

Even before the pandemic, federal agencies struggled to determine how much office space they needed to fulfill their missions efficiently. Retaining excess and underutilized space is one of the main reasons that federal real property management has remained on GAO's High-Risk List since 2003.¹ In 2015, the Office of Management and Budget (OMB) issued its *National Strategy for the Efficient Use of Real Property*, which included the *Reduce the Footprint* policy. This policy required a number of agencies to set annual targets for reducing domestic office and

¹GAO. *High-Risk Series: Efforts Made to Achieve Progress Need to Be Maintained and Expanded to Fully Address All Areas,* GAO-23-106203 (Washington D.C.: Apr. 20, 2023). Excess property is any federal agency property the agency determines it no longer needs to carry out its responsibilities. Underutilized property is property (a portion or in its entirety) that an agency uses irregularly or infrequently for program purposes, or property where agency purposes can be accomplished with only a portion of the property.

warehouse space.² The Federal Property Management Reform Act of 2016 codified the Federal Real Property Council (FRPC)—a group that includes the 24 federal agencies that occupy 98 percent of all federal real property.³ The FRPC is chaired by the Deputy Director of OMB, and aims, in part, to reduce the costs of managing property. Although these efforts have improved the focus on real property management, federal agencies continue to have unneeded space.

You asked us to review office space use in federal buildings. This report:

- 1. assesses the extent to which FRPC-member agencies utilized their headquarters buildings in selected weeks of early 2023;
- describes the different types of costs of underutilized federal office space; and
- 3. discusses challenges that agency officials identified to increasing the utilization of their headquarters buildings.

²Off. of Mgm't and Budget, *National Strategy for the Efficient Use of Real Property 2015-2020: Reducing the Federal Portfolio through Improved Space Utilization, Consolidation, and Disposal* (Mar. 25, 2015). Subsequently, OMB published the *Addendum to the National Strategy*. Off. of Mgm't and Budget, OMB Memo No. 20-10, "Issuance of an Addendum to the National Strategy for Efficient Use of Real Property," (Mar. 6, 2020).

³The Federal Real Property Council (FRPC) is a statutorily-authorized group that includes the 24 Chief Financial Officer (CFO) Act federal agencies chaired by the Deputy Director for the Office of Management and Budget that occupy most of the federal government's buildings. See 40 U.S.C. 623 (codifying the FRPC, which was originally created pursuant to Exec. Order No. 13327, 69 Fed. Reg. 5897 (Feb. 4, 2004). Members include Senior Real Property Officers of the 24 CFO agencies, the Controller of the Office of Management and Budget (OMB), the General Services Administration (GSA) Administrator, and any other officials OMB's Deputy Director for Management, determines are necessary. 40 U.S.C. § 623(c)(1). The CFO Act of 1990, as amended, established Chief Financial Officers to oversee financial management activities at 24 agencies, which are often referred to collectively as CFO Act agencies. The 24 federal agencies are the Departments of Agriculture, Commerce, Defense, Education, Energy, Health and Human Services, Homeland Security, Housing and Urban Development, Interior, Justice, Labor, State, Transportation, Treasury, and Veterans Affairs, along with the National Aeronautics and Space Administration, Environmental Protection Agency, U.S. Agency for International Development, General Services Administration, National Science Foundation, Nuclear Regulatory Commission, Office of Personnel Management, Small Business Administration, and Social Security Administration. 31 U.S.C. § 901(b).

This report presents the final results of our review; we had previously reported on our preliminary results of this work in a July 13, 2023, and September 27, 2023, testimony statements.⁴

We collected information from all 24 FRPC member agencies related to the utilization of their headquarters buildings (see app. I for a map and listing of the buildings). While there are not standardized methods, we calculated utilization as a ratio of a building's capacity based on usable square feet to the daily attendance for that building. Utilization is a ratio of a building's capacity and the extent to which an agency uses that capacity. Utilization differs from attendance because a building's capacity is based on the size of the building, not the number of people assigned to it. All assigned staff could go to a building, and it could still be underutilized if the building has more space than needed.

To determine the capacity of each headquarters building, we collected data from each agency on the number of usable square feet in each building—the portion of a building that is available for occupants, which includes offices, team rooms, and conference rooms.⁵ We verified that information by comparing it with data from the General Services Administration (GSA), which has ultimate control and custody of some of the buildings. We then calculated the capacity of each building by dividing the number of usable square feet by the GSA benchmark of 180 usable square feet per staff person.⁶

To determine the extent to which agencies are using the buildings, we collected daily attendance data at the headquarters buildings of all 24 FRPC-member agencies for three nonconsecutive weeks in January, February, and March 2023.⁷ Agency officials said these represented normal weeks at that time, without any obvious reason why there would

⁵Definition of usable square feet from American National Standards Institute Building Owners and Managers Association Standard Methods of Measurement ANSI/BOMA Z65.1-2017.

⁶We used the 180 usable square feet benchmark suggested by GSA and OMB. We used a single benchmark consistently across agencies for our analysis. Agencies may use a different benchmark.

⁷We did not collect data on the number of staff assigned to each headquarters building or calculate the percentage of those assigned staff who came into the office during our sample period because the focus of our review was on building utilization, not attendance.

⁴GAO, Federal Real Property: Preliminary Results Show Federal Buildings Remain Underutilized Due to Longstanding Challenges and Increased Telework, GAO-23-106200. (Washington, D.C.: July 13, 2023) and Federal Real Property: Preliminary Results Show that Increased Telework and Longstanding Challenges Led to Underutilized Federal Buildings, GAO-23-107060. (Washington, D.C.: Sept. 27, 2023).

be a significantly higher or lower number of staff in the headquarters building than any other week.⁸

We chose to measure attendance in 1-week intervals because agency officials told us that their in-office presence had stabilized week-to-week for that time.⁹ We focused on federal agency office space in headquarters buildings because of the availability of attendance data and because they represent office buildings with relatively consistent types of uses.¹⁰ We calculated the utilization of a building by comparing its capacity in usable square feet to the actual in-office attendance for the sample period.

We collected usable square footage data from and interviewed agency officials in late 2022 and early 2023. We included in our analysis any updated usable square footage data provided by agencies in response to data reliability questions sent in June 2023. For example, the Nuclear Regulatory Commission reduced space in its headquarters building in January 2023 by 59,060 usable square feet. The Department of Transportation and the Department of Treasury provided updated usable square footage amounts for their headquarters buildings that decreased their reported square footage by 456 feet and 15,470 feet, respectively.

The 24 agencies varied in the type and quality of the attendance data they collected and were able to provide to us. Agencies provided us aggregate summaries or raw data files of badging, guard tracking, or computer network login data.¹¹ We sent agencies questions to ensure the reliability of collected data. Based on our discussions with agency officials, responses to our data reliability questions, and where possible, a review of the data for omissions and errors, we determined that the data

⁹One agency official said that in-office attendance has since increased.

¹¹According to GSA officials, agencies are not required to collect attendance data. If they choose to collect it, they are not required to use any specific format.

⁸We requested data from January 23-27, 2023; however, the Department of Homeland Security provided us data from January 30 to February 3 because of a network issue affecting computer login data. Also, Department of Housing and Urban Development officials noted they had ongoing renovation projects that increased telework during the time we requested data. Department of Defense officials said they had not completely returned to the office as of January, February, and March 2023.

¹⁰We previously found that few agencies track in-office attendance at non-headquarters facilities. GAO, *Federal Real Property: GSA Could Further Support Agencies' Post-Pandemic Planning for Office Space Use,* GAO-22-105105, (Washington, D.C.: Sept. 7, 2022). The Department of Defense provided us data on attendance at the Mark Center in Alexandria, Virginia, rather than the Pentagon because they said the Mark Center has administrative functions more like those at a civilian agency headquarters building.

were sufficiently reliable for the purposes of calculating buildings' space utilization.

We conducted site visits to six agency headquarters buildings to observe current building utilization, conditions, and agency efforts to adapt their office space. We selected these headquarters buildings to obtain a variety in size and age of the buildings. We interviewed federal and private sector officials to understand the costs of underutilized space and the challenges to increasing the utilization of agency headquarters buildings. We also gathered information at FRPC meetings in January, April, and July 2023.

We conducted this performance audit from August 2022 to October 2023 in accordance with generally accepted government auditing standards. Those standards require that we plan and perform the audit to obtain sufficient, appropriate evidence to provide a reasonable basis for our findings and conclusions based on our audit objectives. We believe that the evidence obtained provides a reasonable basis for our findings and conclusions based on our audit objectives.

Background

The federal government owns about 460 million square feet of office space, according to the Federal Real Property Profile—the government wide real property database maintained by GSA. GSA manages approximately 1,500 federally owned buildings, which are used by various federal agencies (see fig. 1 for examples). GSA also leases space for tenant agencies from private-sector owners. As of April 2023, GSA managed 7,685 leases, totaling nearly 180 million square feet of space. The 24 headquarters buildings in our review encompass 21.4 million usable square feet.

Figure 1: Headquarters Buildings for the Departments of Energy, Labor, Treasury (top row), Commerce, Housing and Urban Development, and Agriculture (bottom row)

	<image/> <image/> <image/> <image/> <image/> <image/> <image/>
	benchmark. These benchmarks and agency efforts generally assume that assigned employees would work at the office most days during the week.
Maximum Telework During the Pandemic	The use of federal real property was greatly impacted by the March 13, 2020, national emergency declaration related to COVID-19 and the release of subsequent guidance aimed at slowing the transmission of COVID-19. ¹³ Federal agencies responded by adopting a maximum telework posture, allowing many employees to work remotely for necessary agency operations. As a result, many federal employees
	¹² Usable square footage represents the portion of a building that is available for occupants, which includes offices, team rooms, and conference rooms. Gross square footage is a more inclusive measure of all areas on all floors of a building, which includes additional spaces like restrooms, lobbies, and mechanical rooms. See GAO, <i>Federal Real Property: Measuring Actual Office Space Costs Would Provide More Accurate Information</i> , GAO-20-130 (Washington, D.C.: Dec. 10, 2019).
	¹³ Proclamation No. 9994, 85 Fed. Reg. 15,337 (Mar. 13, 2020). Off of Mgm't and Budget, OMB Memo No 20-16, "Federal Agency Operational Alignment to Slow the Spread of Coronavirus COVID-19", (Mar. 17, 2020). This guidance followed preliminary guidance from the Office of Personnel Management, which required agencies to review continuity of operations plans to ensure telework was fully incorporated. Off. of Personnel Mgm't, CPM 2020-04 "Preliminary Guidance to Agencies during Coronavirus Disease 2019 (COVID- 19)" (March 3, 2020).

	shifted to telework, including employees who had not historically done so. In June 2021, OMB issued a memo directing agencies to create plans for bringing staff back to their agency offices to perform their work. ¹⁴ All 24 FRPC member agencies said they completed their initial return to the office transitions at some point during 2022. The national emergency declaration related to the pandemic was terminated on April 10, 2023.
OMB Guidance on Space Planning and Telework	In July 2022, OMB asked the FRPC agencies to collect evidence-based data to estimate their space needs. ¹⁵ The OMB memo stated that when determining future physical space requirements, agencies should consider the agency's mission and customer needs, its current and future workforce, and how any decisions might affect local communities. In April 2023, the Administration released additional guidance directing agencies to describe their telework plans, monitor organizational health and performance issues, and identify indicators that support decision-making related to the work environment. ¹⁶
Most Agencies Used on Average an Estimated 25 Percent or Less of Their Headquarters' Capacity during Selected Weeks in 2023	Our review of three selected weeks during January, February, and March 2023 found that 17 of the 24 federal agencies used on average an estimated 25 percent or less of the capacity of their headquarters buildings. On the higher end of the range, agencies used an estimated 40 to 49 percent of the capacity of their headquarters on average. The percentages are estimates of utilization, a ratio of a building's capacity and the extent to which an agency uses that capacity. We calculated utilization based on the size of a building in terms of usable square feet

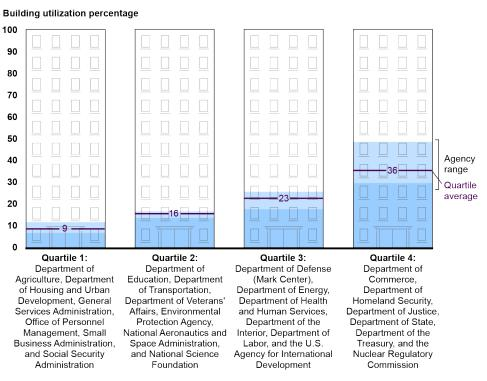
¹⁴Off. of Mgm't and Budget, OMB Memo No. 21-25, "Integrating Planning for A Safe Increased Return of Federal Employees and Contractors to Physical Workplaces with Post-Reentry Personnel Policies and Work Environment" (June 10, 2021).

¹⁵Off. of Mgm't and Budget, OMB Memo No. 22-14, "Fiscal Year 2024 Agency-wide Capital Planning to Support the Future of Work", (July 20, 2022).

¹⁶Off. of Mgm't and Budget, OMB Memo No 23-15, "Measuring, Monitoring, and Improving Organizational Health and Organizational Performance in the Context of Evolving Agency Work Environments" (April 13, 2023). The memo stated that there was an expectation that agencies would continue to substantially increase meaningful in-person work at federal offices, particularly at headquarters, while still using flexible operational policies as an important tool in talent recruitment and retention.

compared to how many people entered the building per day.¹⁷ Figure 2 divides the 24 agencies into four distinct groups (quartiles) based on the agencies' average utilization of their headquarters buildings.





Source: GAO analysis of data from 24 federal agencies; GAO (illustrations). | GAO-24-107006

Note: Utilization is a ratio of a building's capacity and the extent to which an agency uses that capacity. Utilization differs from attendance because a building's capacity is based on the size of the building, not the number of people assigned to it. All assigned staff could go to a building, and it could still be underutilized if the building has more space than it needs. The quartile percentage represents a weekly average, but percentage ranges of space utilization vary by federal agency. In addition, daily in-person attendance rates generally varied throughout the work week. The Department of Defense provided us data on attendance in a government facility (Mark Center) located in Alexandria, Virginia, which we had identified as its administrative headquarters. The Office of Personnel Management indicated that additional non-agency staff occupy space in its headquarters building, and

¹⁷Utilization differs from attendance because a building's capacity is based on the size of the building, not the number of people assigned to it.

its numbers include those workspaces and attendance. Department of Housing and Urban Development and Small Business Administration officials noted that their headquarters buildings were undergoing renovation during the data collection period, contributing to a decrease in attendance. The Department of Energy headquarters includes the Forrestal, Germantown, and Portals locations.

Some agencies disagreed with how we calculated office capacity or with the areas we included as usable space. For example, the National Aeronautics and Space Administration stated that our calculation included common areas, conference rooms, and other spaces that it does not consider in its space planning methodology, thus overstating its capacity. We found that agencies use different methodologies to measure space utilization in federal buildings. We applied the GSA and OMB benchmark based on discussions with GSA, OMB, and the FRPC.

We identified three primary causes for the low space utilization in federal headquarters buildings.

- Excess space is a long-standing challenge. Federal real property management has been on GAO's High-Risk List since 2003 in large part because the federal government retains more space than it needs.¹⁸ We also found in 2023 that recent efforts to reduce unneeded federal space have faced challenges.¹⁹ At a meeting of the FRPC in January 2023, more than half of the agency officials acknowledged that their headquarters buildings had excess space prior to the pandemic. For example, we calculated—for one of the headquarters in the lowest use quartile—that if all assigned staff entered the building on a single day, the agency would still only use 67 percent of the building's capacity based on its usable square feet.
- Building configurations do not support a modern workplace. The headquarters buildings we visited were built decades ago. They were configured to support a workplace model that included numerous areas no longer needed in the modern workplace, such as some administrative and storage spaces. In some cases, agencies configured their spaces with larger office spaces than are currently needed. Multiple agencies indicated that the historic nature of their headquarters buildings limits their ability to maximize utilization. For example, Environmental Protection Agency officials said their headquarters is historic and the agency does not have the authority to

¹⁸GAO-23-106203.

¹⁹GAO. *Lessons Learned from Setbacks in New Sale and Transfer Process Could Benefit Future Disposal Efforts,* GAO-23-106848 (Washington, D.C.: June 8, 2023).

	move walls and expand space to accommodate additional staff seating or offices. In addition, officials from several agencies thought portions of their headquarters building could not be easily transformed to office space. For example, Department of Veterans Affairs officials said the agency's basement (89,000 usable square feet) housed its cafeteria, mail, and other operations with little availability for office space as currently configured.
	• Agencies have increased telework. All 24 agencies said that their in-office workforce has not returned to pre-pandemic levels due to increased use of telework and remote work. Some agencies said that these workplace flexibilities, such as telework and remote work, existed before the pandemic but are used much more frequently now. The amount of telework varies by agency because mission needs vary. For instance, agency officials noted that classified work requires staff to work in the office.
Underutilized Federal Office Space Has Various Costs	Maintaining unneeded space has financial, environmental, and opportunity costs.
Financial Costs	Office buildings are expensive to operate, maintain, and lease, and reductions in office space would reduce these costs. The Federal Real Property Profile data for 2021 indicates that the 24 FRPC agencies spend about \$2 billion a year to operate and maintain owned federal office buildings. In addition, agencies may postpone maintenance and repairs to assets in their portfolios for various reasons, which over time can create a backlog of costly deferred maintenance and repairs. ²⁰ Disposing of underutilized buildings in need of repair would reduce these costs. Further, allowing unneeded leases to expire would directly reduce costs. Federal agencies spend about \$5 billion annually to lease office space from the private sector and from the federal government. As of April 2023, more than half of GSA's leases (4,108 out of 7,685), have expiration dates scheduled for calendar years 2023 to 2027. The leases account for more than 83 million square feet of space.
	²⁰ 0.0.0 and attack have been and a law in the second size of the sec

²⁰GAO and others have reported on issues with managing repairs and maintenance in federally owned facilities, which are costly to the federal government. Federal agencies' financial reports listed a total of \$76 billion in deferred maintenance and repair costs in 2021, an increase of about 50 percent since 2017. See GAO. *Federal Real Property: Agencies Attribute Substantial Increases in Reported Deferred Maintenance to Multiple Factors* GAO-23-106124 (Washington, D.C.: Oct. 28, 2022).

Environmental Costs	Office buildings also have environmental costs, and reduction in office space could reduce those costs. For example, according to a GSA presentation, GSA's renovation and reduction of its real estate footprint, reduced its energy consumption by 50 percent, saving \$6.5 million annually. Emissions—and their associated monetary costs—are still generated with underutilized space because agencies continue to operate buildings even when staff are not in the office. While it is difficult to estimate the environmental impact of any individual building, commercial buildings in the country overall are responsible for 35 percent of the electricity consumed in the U.S. and generate 16 percent of all U.S. carbon dioxide emissions, according to the Department of Energy. ²¹
Opportunity Costs	Underutilized federal office space involves opportunity costs—the loss of potential gain from alternative uses of the resources involved—to both the federal government and the local economy. The federal government could apply the resources for an unneeded building to other priorities, such as reducing the deferred maintenance on remaining buildings. In the local economy, unneeded properties and land could be put to productive use. For example, the private sector successfully converted an unneeded post office in Washington, D.C., into a hotel. Selling a federal building to the private sector also can increase the local tax base, as federal buildings are generally exempt from local taxes.
Agencies Face Challenges Increasing Utilization, Including a Lack of Government-Wide Benchmarks	During our interviews and site visits, agency officials described some challenges to increasing the utilization of their headquarters buildings. During the April 2023 Federal Real Property Council meeting, 40 federal agency officials that were in attendance ranked their challenges. Most of these federal agency officials ranked the budget resources needed to reconfigure space and concerns about future in-office attendance policies as the top challenges (see fig. 3).

²¹U.S. Department of Energy. Office of Energy Efficiency and Renewable Energy. *About the Commercial Buildings Integration Program*. (Washington, D.C.).

	Challenges	Description
	Budget resources to reconfigure space	Resources are needed to transform traditional office configurations so they better support office sharing as a part of efforts to reduce space.
	Concerns about the future of in-office attendance policies	Uncertainty exists about changes to workplace policies that affect the number of personnel who regularly need access to permanent office space.
	Reluctance to share headquarters space with other agencies	Maximizing utilization could involve agencies either sharing their headquarters with other agencies or moving their headquarters functions into another shared space.
	No benchmarks for utilization or target for full utilization	There is a lack of consistent benchmarks for how agencies should measure utilization or what is considered full utilization for federal office space.
	Source: GAO analysis of agency comments; GAO	(icons). GAO-24-107006
Reconfigure Space	Agency officials ranked the need for additional budget resources to reconfigure their spaces to support a hybrid office environment—one with a mix of in-office and remote staff—as the top challenge to increasing utilization of their headquarters building. Specifically, they said they would need to transform traditional office configurations into hybrid offices, allowing for more efficient use and better support of office sharing. For example, U.S. Department of Agriculture officials said that updating their two-building headquarters to support higher density and office sharing would require millions of dollars of investments. Some headquarters buildings have been partially updated. For example, Department of Housing and Urban Development officials said the agency made capital investments to update one wing to support modern, hybrid work (see fig. 4). However, the rest of the building has a hallway and office configuration that does not support collaboration and shared spaces.	

Figure 3: Top Challenges to Increasing Headquarters Utilization as Identified by Federal Real Property Council Members in April 2023

Figure 4: Office Space at the Headquarters of the Department of Housing and Urban Development — Before Update (left), and Updated (right)



Source: GAO (photos). | GAO-24-107006

Concerns about the Future of In-Office Attendance Policies

Agency officials ranked their second top challenge as concern about the future of in-office attendance policies. Although agency officials said their in-office attendance remained stable during the time of our review, many worried that policies or habits could change. They expressed concern that if they consolidated to meet current demand, the agency might no longer be able to provide space for all headquarters personnel if policies change or more staff decide to return to the office. Agency officials also said media reports about back-to-the-office mandates could make such consolidations seem premature. We issued a report in September 2022 that reflected similar concerns, with agencies stating at that time that they were uncertain of the number of people who would regularly need access to permanent office space.²² Recent proposed legislation and OMB memos suggest that there could be additional policy changes.²³ For example, in April 2023, OMB released a memo stating that there was an expectation that agencies would continue to substantially increase

²²GAO-22-105105.

²³SHOW UP Act, H.R. 139, 118th Cong. (2023).

meaningful in-person work at federal offices and that they would reassess and update in-office policies.24 Challenges to Sharing While only two agency officials ranked a reluctance to share headquarters Headquarters Space with space with other agencies as the top challenge to increasing utilization, most listed it as a challenge. GSA officials said that maximizing utilization Other Agencies or could require some agencies to either share their headquarters with other Internally agencies or move their headquarters functions into another shared space. One official said their leadership is reluctant to share headquarters space with other agencies because it could lower their perceived standing as a cabinet-level agency. Eight agency officials also ranked agency silos as the first or second top challenge to increasing headquarters utilization. For example, the Department of Energy noted that groups of seats in its headquarters are assigned to departmental elements based on their funding, customers, and workspace needs. Some agency officials said that leadership within individual bureaus are protective of space assigned to them, including offices, conference rooms, and specialized spaces like secure rooms. They said no current mechanism exists to share those spaces more broadly throughout their agencies. During our site visits, we observed building spaces subdivided into smaller bureau-level divisions, which can lead to inefficient utilization. For example, U.S. Department of Agriculture officials showed us a segment of their headquarters used for agency-wide workspace sharing, while the workspaces in the rest of the two buildings were assigned to individual bureaus (see fig. 5).

²⁴Off. of Mgm't and Budget, OMB Memo No 23-15, "Measuring, Monitoring, and Improving Organizational Health and Organizational Performance in the Context of Evolving Agency Work Environments" (April 13, 2023).



Figure 5: Shared Workspaces within the Department of Agriculture

Source: GAO (photo). | GAO-24-107006

Another challenge to increasing building utilization and sharing space raised by agencies includes classified work and security considerations. For example, Department of Transportation officials noted the agency provides separate workstations for classified and unclassified work for federal employees. Furthermore, Department of Justice officials said sharing space may not work if agencies have incompatible missions or security needs.

Lack of Consistent Benchmarks for Utilization that Account for Increased Telework

Agency officials also indicated that there are no consistent benchmarks for how agencies should measure utilization or what is considered full utilization for federal office space, and that this made maximizing space challenging. For example, one agency official said the biggest challenge to improving utilization was uncertainty about how to measure utilization in a high telework environment. While OMB directed agencies to consider collecting utilization data to support future space planning in June 2021, it did not specify benchmarks for agencies to use. Agency officials said that they have not yet developed utilization benchmarks that account for increased telework. Not all agencies agreed with our approach to measuring utilization because they use different metrics for office space planning. For example, some agencies use a certain square footage per staff person, while others count physical workspaces. Furthermore, we found that agencies use a mix of badge swipes, network logins, self-reporting, or guard tracking to measure attendance at their headquarters and generally did not track attendance in the field. These differences feed into additional differences in how agencies measure building capacity. Department of Homeland Security officials noted that capacity is relative to how each agency calculates utilization and each federal agency may measure utilization differently. Consequently, capacity could vary even for agencies with the same amount of space. One agency official said that a lack of consistent methods and measurements can contribute to agencies remaining in a wait-and-see mode until there is consensus on how to proceed.

Agency officials questioned if pursuing 100 percent utilization based on attendance made sense due to likely fluctuations in daily attendance. Besides telework, agencies noted that there are other reasons why an employee may not be occupying office space on any given day, including off-site training, official travel, temporary duty, flexible work schedules, annual leave, and sick leave. Some agency officials stated that in these cases, the employee's seat may be empty but unavailable for other employees to occupy. For this reason, multiple agency officials suggested that calculating utilization based on peak attendance better represents their space needs.

At an FRPC meeting held in July 2023, 24 of 33 agency officials voted that the council would be best positioned to develop benchmarks and targets for federal office building utilization. Some agency officials cautioned that a single benchmark may not be appropriate for all agencies based on their differing missions. However, without new benchmarks for how to measure utilization that account for increased telework, federal agencies will remain unsure of their space needs in an environment of increased telework. This uncertainty could lead agencies to continue to retain more office space than they need.

Conclusions

This moment presents a unique opportunity to reconsider the federal government's real property portfolio. The pandemic has lowered the utilization of headquarters office space and has increased the amount of underutilized federal office space. While all agencies have resumed inperson operations, it is clear that the federal workplace has evolved as agencies have embraced telework. OMB directed agencies to use utilization data to determine their space needs but did not say how, and

	agencies have not reached consensus on new benchmarks on their own. Currently agencies use a variety of metrics, benchmarks, and calculations in their space planning which can contribute to differences in capacity and utilization even for the same building square footage. A standard method to measure utilization and benchmarks that account for higher levels of telework could help the federal government more consistently identify underutilized space within and across agencies. Having this information could support better aligning the federal real property portfolio with future needs and reducing costs by releasing unneeded space. Without new benchmarks that account for higher levels of telework, agencies may continue to hold on to more office space than they need, with significant costs for agencies, the environment, and local communities.
Recommendation for Executive Action	The Director of OMB should ensure that the Deputy Director of OMB, as Chair of the Federal Real Property Council, leads the development and use of benchmarks for measuring building utilization that account for greater levels of telework. (Recommendation 1)
Agency Comments	We provided a draft of this report to OMB and the 24 FRPC agencies for review and comment. OMB agreed with our recommendation. The Nuclear Regulatory Commission, Social Security Administration, and the U.S. Agency for International Development provided comments, which are reprinted in appendixes II, III, and IV, respectively. The Departments of Defense, Energy, Health and Human Services, Housing and Urban Development, Justice, Labor, and Veterans Affairs, OMB, and the Office of Personnel Management provided technical comments, which we incorporated as appropriate. The remaining agencies informed us that they had no comments. We are sending copies of this report to the appropriate congressional committees, the Office of Management and Budget, and other interested parties. The report is also available at no charge on the GAO website at https://www.gao.gov.

If you or your staff have any questions about this report, please contact me at (202) 512-2834 or MarroniD@gao.gov. Contact points for our Offices of Congressional Relations and Public Affairs may be found on the last page of this report. GAO staff who made key contributions to this report are listed in appendix V.

M_____.

David Marroni Acting Director, Physical Infrastructure Team

Appendix I: The Headquarters Buildings of the 24 Agencies in the Federal Real Property Council

The headquarters buildings of the agencies in our review are in or near Washington, D.C. (see fig. 6 and table 1).

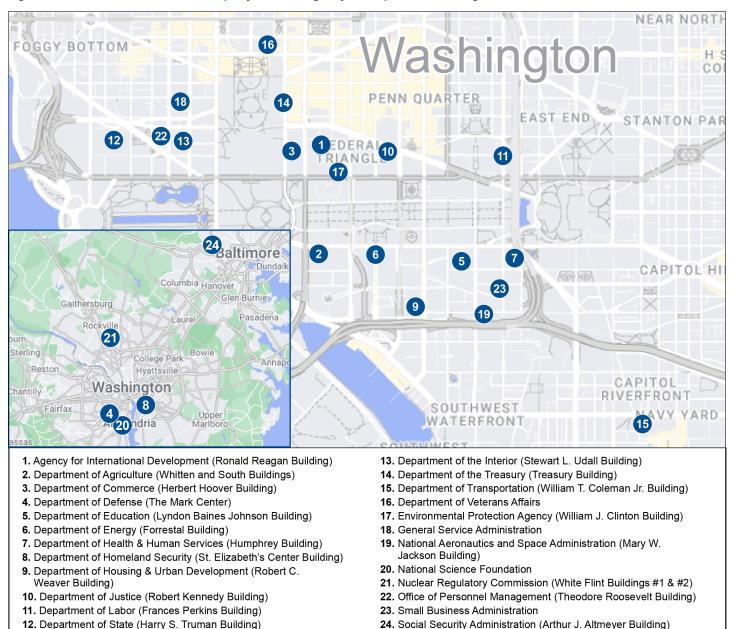


Figure 6: Location of Federal Real Property Council Agency Headquarters Buildings

Sources: GAO summary of agency data; Google Maps (map). | GAO-24-107006

Table 1: Agency Headquarters Buildings

Agency	Main Headquarters Building Name	Address
Agency for International Development	Ronald Reagan Building	1300 Pennsylvania Ave NW
Department of Agriculture	Whitten and South Buildings	1400 Independence Ave SW
Department of Commerce	Herbert Hoover Building	1401 Constitution Ave NW
Department of Defense	The Mark Center	4800 Mark Center Drive, Alexandria, VA
Department of Education	Lyndon Baines Johnson Building	400 Maryland Ave SW
Department of Energy	Forrestal Building	1000 Independence Ave SW
Department of Health and Human Services	Humphrey Building	200 Independence Ave SW
Department of Homeland Security	St. Elizabeth Center Building	1790 Ash St. SE
Department of Housing and Urban Development	Robert C. Weaver Building	451 7th Street SW
Department of Justice	Robert Kennedy Building	950 Pennsylvania Ave NW
Department of Labor	Frances Perkins Building	200 Constitution Ave NW
Department of State	Harry S. Truman Building	2201 C Street NW
Department of the Interior	Stewart L. Udall Building	1849 C Street NW
Department of the Treasury	Treasury Building	1500 Pennsylvania Ave NW
Department of Transportation	William T. Coleman Jr. Building	1200 New Jersey Ave SE
Department of Veterans Affairs		810 Vermont Ave, NW
Environmental Protection Agency	William J. Clinton Building	1200 Pennsylvania Ave NW
General Service Administration		1800 F St. NW
National Aeronautics and Space Administration	Mary W. Jackson Building	300 E Street SW
National Science Foundation		2415 Eisenhower Ave
Nuclear Regulatory Commission	White Flint Buildings #1 & #2	11555 Rockville Pike, Rockville, MD
Office of Personnel Management	Theodore Roosevelt Building	1900 E Street NW
Small Business Administration		409 3rd St. SW
Social Security Administration	Arthur J. Altmeyer Building	1500 Woodlawn Dr, Baltimore, MD

Source: GAO summary of information from 24 federal agencies. | GAO-24-107006

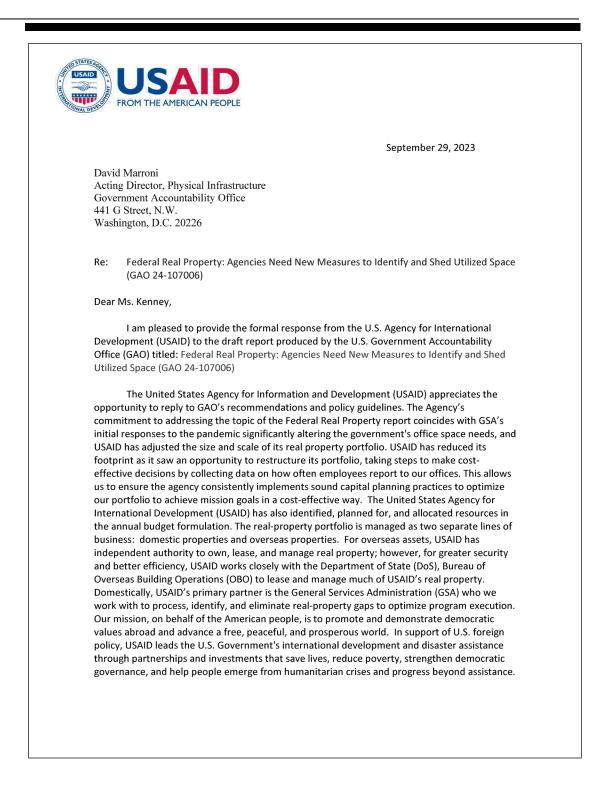
Appendix II: Comments from the Nuclear Regulatory Commission

(e.)		
	UNITED STATES	
	WASHINGTON, D.C. 20555-0001	
	· · · · · · · · · · · · · · · · · · ·	
	October 10, 2023	
34°		
	David Marroni, Acting Director Physical Infrastructure	
	U.S. Government Accountability Office	
	441 G Street N.W. Washington, DC 20548	
	SUBJECT: DAVID MARRONI, ACTING DIRECTOR, RE: REQUEST FOR COMMENTS ON	
×.	THE U.S. GOVERNMENT ACCOUNTABILITY OFFICE (GAO) DRAFT REPORT	
	FEDERAL REAL PROPERTY: AGENCIES NEED MEASURES TO IDENTIFY AND SHED UTILIZED SPACE (GAO-24-107006)	
C.	Dear Mr. Marroni:	
	On behalf of the U.S. Nuclear Regulatory Commission (NRC), I am responding to your request for comments on the U.S. Government Accountability Office draft report GAO-24-107006,	
· · · · ·	"Federal Real Property: Agencies Need New Measures to Identify and Shed Utilized Space." As requested, the NRC has reviewed the draft report and has no comment.	
	If you have any questions regarding this response, please contact John Jolicoeur. Mr. Jolicoeur can be reached at 301-415-1642 or by via e-mail to <u>John.Jolicoeur@nrc.gov</u> .	
	Sinceroly	
le .	Sincerely,	
	Catheine Laney	
	Catherine Haney	
	Acting Executive Director for Operations	
б. 1		

Appendix III: Comments from the Social Security Administration

SOCIAL SECURITY Office of the Commissioner	
October 3, 2023	
David Marroni Acting Director, Physical Infrastructure United States Government Accountability Office 441 G Street, NW Washington, DC 20548 Dear Director Marroni, Thank you for the opportunity to review the draft report "FEDERAL REAL PROPERTY:	
Agencies Need New Measures to Identify and Shed Utilized Space" (107006). We have no comments. Please contact me at (410) 965-2611 if I can be of further assistance. Your staff may contact Trae Sommer, Director of the Audit Liaison Staff, at (410) 965-9102.	
Sincerely, Scott Frey Chief of Staff	

Appendix IV: Comments from the U.S. Agency for International Development



GAO had no recommendations upon review of USAID Federal Property at this time. We will continue to work with GAO to provide the utmost quality in work relations. I am transmitting this letter from USAID for inclusion in the GAO's final report. Thank you for the opportunity to respond, and for the courtesies extended by your staff while conducting this engagement. We appreciate the opportunity to participate in the complete and thorough evaluation of our "Federal Real Property: Agencies Need New Measures to Identify and Shed Utilized Space". Sincerely, Colleen R. Allen Colleen Allen Assistant Administrator **Bureau for Management**

Appendix V: GAO Contact and Staff Acknowledgments

GAO Contact	David Marroni, (202) 512-2834 or marronid@gao.gov.
Staff Acknowledgments	In addition to the contact named above, GAO staff who made key contributions to this report are Keith Cunningham (Assistant Director); Nelsie Alcoser (Analyst in Charge); Viktoria Beck; Melissa Bodeau; Emily Crofford; Georgeann Higgins; Scott Hiromoto; Terence Lam; Jodi Lewis; Josh Ormond; Asia Thomas; Zachary Wagner; and Elizabeth Wood.

GAO's Mission	The Government Accountability Office, the audit, evaluation, and investigative arm of Congress, exists to support Congress in meeting its constitutional responsibilities and to help improve the performance and accountability of the federal government for the American people. GAO examines the use of public funds; evaluates federal programs and policies; and provides analyses, recommendations, and other assistance to help Congress make informed oversight, policy, and funding decisions. GAO's commitment to good government is reflected in its core values of accountability, integrity, and reliability.
Obtaining Copies of GAO Reports and Testimony	The fastest and easiest way to obtain copies of GAO documents at no cost is through our website. Each weekday afternoon, GAO posts on its website newly released reports, testimony, and correspondence. You can also subscribe to GAO's email updates to receive notification of newly posted products.
Order by Phone	The price of each GAO publication reflects GAO's actual cost of production and distribution and depends on the number of pages in the publication and whether the publication is printed in color or black and white. Pricing and ordering information is posted on GAO's website, https://www.gao.gov/ordering.htm.
	Place orders by calling (202) 512-6000, toll free (866) 801-7077, or TDD (202) 512-2537.
	Orders may be paid for using American Express, Discover Card, MasterCard, Visa, check, or money order. Call for additional information.
Connect with GAO	Connect with GAO on Facebook, Flickr, Twitter, and YouTube. Subscribe to our RSS Feeds or Email Updates. Listen to our Podcasts. Visit GAO on the web at https://www.gao.gov.
To Report Fraud, Waste, and Abuse in Federal Programs	Contact FraudNet:
	Website: https://www.gao.gov/about/what-gao-does/fraudnet
	Automated answering system: (800) 424-5454 or (202) 512-7700
Congressional Relations	A. Nicole Clowers, Managing Director, ClowersA@gao.gov, (202) 512-4400, U.S. Government Accountability Office, 441 G Street NW, Room 7125, Washington, DC 20548
Public Affairs	Chuck Young, Managing Director, youngc1@gao.gov, (202) 512-4800 U.S. Government Accountability Office, 441 G Street NW, Room 7149 Washington, DC 20548
Strategic Planning and External Liaison	Stephen J. Sanford, Managing Director, spel@gao.gov, (202) 512-4707 U.S. Government Accountability Office, 441 G Street NW, Room 7814, Washington, DC 20548