

Report to Congressional Requesters

February 2019

NUCLEAR WASTE CLEANUP

DOE Could Improve Program and Project Management by Better Classifying Work and Following Leading Practices

GAO Highlights

Highlights of GAO-19-223, a report to congressional requesters

Why GAO Did This Study

EM's mission is to complete the cleanup of nuclear waste at 16 DOE sites and to work to reduce risks and costs within its established regulatory framework. In December 2018, DOE reported that it faced an estimated \$494 billion in future environmental cleanup costs—a liability that roughly tripled during the previous 20 years.

GAO was asked to examine EM's operations activities. This report examines, among other objectives, (1) how EM manages its cleanup work and (2) the extent to which EM's cleanup policy follows selected leading practices for program and project management.

To do this work, GAO reviewed agency documents and interviewed DOE project management experts and EM officials. GAO compared EM's policy with selected leading practices endorsed by the Project Management Institute for program and project management related to scope, cost, schedule, and independent review.

What GAO Recommends

GAO is making seven recommendations, including that EM (1) establish cleanup work classification requirements and (2) revise its cleanup policy to follow program and project management leading practices. DOE generally agreed with GAO's recommendations.

View GAO-19-223. For more information, contact David C. Trimble at (202) 512-3841 or trimbled@gao.gov.

February 2019

NUCLEAR WASTE CLEANUP

DOE Could Improve Program and Project Management by Better Classifying Work and **Following Leading Practices**

What GAO Found

The Department of Energy's (DOE) Office of Environmental Management (EM) manages most of its cleanup of nuclear waste (77 percent of its fiscal year 2019 budget) under a category that EM refers to as operations activities, using less stringent requirements than a category of work, known as capital asset projects. (See figure) Capital asset projects—which involve the acquisition of land and other assets, including through environmental remediation—must undergo a series of reviews by independent experts and DOE's senior leadership. In contrast, operations activities are not reviewed outside of EM. EM's policy defines operations activities as reoccurring facility or environmental operations, as well as activities that are project-like, with defined start and end dates. EM cleanup site managers have discretion on how to classify cleanup work because DOE and EM have not established classification requirements. Since 2015, experts in DOE's Office of Project Management have raised concerns that some operations activities should be classified as capital asset projects, and that managing them under less stringent requirements poses cost and schedule risks. For example, the experts stated the cleanup of tanks of radioactive liquid waste should be designated as capital asset projects. However, these experts also stated that EM did not respond to their concerns, even though the office has department-wide responsibilities for overseeing project management. Until EM works with DOE's Office of Project Management to establish requirements for classifying cleanup work, the department may incur more cost and schedule risks than it should.

Examples of Requirements for Operations Activities and Capital Asset Projects

Office of Environmental Management's 2017 **Cleanup Policy**

Contains requirements for

- operations activities
- Review and approval within EM
- Original cost and scope baselines can change and project would still be considered successful
- No requirement for a root cause analysis
- No requirement for contingency funding

EM = Department of Energy's Office of **Environmental Management**

Source: GAO analysis of Department of Energy information. | GAO-19-223

of EM's FY 2019 budget

Department of Energy's **Order 413.3B**

Contains requirements for capital asset projects



- Review by independent expert organizations and approval by Department of Energy senior leadership
- Project must be completed within 110% of the original scope and cost baseline to be considered successful
- Root cause analysis is required if project can no longer meet baseline
- Contingency funding must be included in the total project cost estimate

EM's cleanup policy does not follow any of 9 selected program management leading practices or 9 of 12 selected project management leading practices. For example, EM's 2017 cleanup policy does not follow the program management leading practice of conducting risk management throughout the life of a program or the project management leading practice of requiring independent reviews of operations activities. These leading practices help ensure that a program optimizes scope, cost, and schedule performance and that it achieves its goals and intended benefits. Until EM revises its cleanup policy to follow leading practices, EM's operations activities are at risk of uncontrolled changes to scope, exceeding initial budget and schedule, and failing to meet their original goals.

United States Government Accountability Office

Contents

	Background DOE's EM Program Manages Most of Its Multibillion-Dollar Cleanup Work as Operations Activities, Posing Cost and Schedule Risks	8
		16
	EM's Cleanup Policy Does Not Follow Most Selected Program	
	and Project Management Leading Practices EM's Performance Measures for Operations Activities Do Not	23
	Provide a Clear Picture of Overall Performance	33
	Conclusions	43
	Recommendations for Executive Action Agency Comments and Our Evaluation	45 45
Appendix I	Objectives, Scope, and Methodology	49
Appendix II	EM's Program-wide Performance Metrics Presented to	
	Congress, as of the end of Fiscal Year 2017	55
Appendix III	GAO Assessment of How Earned Value Management Systems	
	Used for EM's Operations Activities Met Best Practices	56
Appendix IV	EM's Earned Value Management Systems	
	Used by Contracts Containing Operations Activities	59
Appendix V	Comments from the Department of Energy	61
Appendix VI	GAO Contact and Staff Acknowledgments	65
Tables		
	Table 1: DOE Office of Environmental Management's Program- wide Performance Metrics Presented to Congress, as of the end of Fiscal Year 2017	55

	Table 2: GAO Assessment of How Earned Value Management (EVM) Systems Used for EM's Operations Activities Met Best Practices Table 3: DOE Office of Environmental Management's (EM) Earned Value Management (EVM) Systems Used by	56
	Contracts Containing Operations Activities Compared with EVM Best Practices	59
Figures		
	Figure 1: DOE Office of Environmental Management Sites Where Cleanup Remains	8
	Figure 2: Relationship between a Program and a Project Figure 3: DOE Office of Environmental Management's Budget,	11
	Fiscal Year 2019 Figure 4: Examples of Requirements for Operations Activities and	17
	Capital Asset Projects Figure 5: Percentage of Selected Leading Practices Followed by	20
	DOE's Office of Environmental Management's 2017	24
	Cleanup Policy Figure 6: Summary of Findings on EM's Three Performance	
	Measures Figure 7: Percentage of Level-of-Effort Work—That Cannot Be	33
	Measured Discretely—for 14 Contracts Covering Operations Activities	40

Abbreviations

ANSI American National Standards Institute

DOE Department of Energy

EM Office of Environmental Management

EVM earned value management

OMB Office of Management and Budget PMI Project Management Institute

Recovery Act American Recovery and Reinvestment Act of 2009

UMTRA Uranium Mill Tailings Remedial Action

This is a work of the U.S. government and is not subject to copyright protection in the United States. The published product may be reproduced and distributed in its entirety without further permission from GAO. However, because this work may contain copyrighted images or other material, permission from the copyright holder may be necessary if you wish to reproduce this material separately.

February 19, 2019

Congressional Requesters

Fifty years of federal nuclear weapons production and energy research during the Cold War generated millions of gallons of liquid radioactive waste, millions of cubic meters of solid radioactive waste, thousands of tons of spent nuclear fuel and special nuclear material, and large quantities of contaminated soil and water. In 1989, the Department of Energy (DOE) established its nuclear waste cleanup program by creating the Office of Environmental Management (EM). The EM program's mission is to complete the safe cleanup of this Cold War legacy and to work to reduce associated risks and costs within the established regulatory framework.

The EM program faces substantial future cleanup costs and has decades of additional work remaining at contaminated DOE sites. EM has spent more than \$164 billion since it began its cleanup work in 1989.²
Additionally, DOE faces an estimated \$494 billion in future costs over a period of more than 70 years, a liability that has roughly tripled over the past 20 years, according to DOE's fiscal year 2018 financial statement.³ This liability may grow, even though DOE has spent roughly \$6 billion annually on its cleanup work in recent years. Because of the substantial and increasing estimated cleanup costs to the federal government, in 2017 we added the federal government's environmental liability to our high-risk list of agencies and program areas that are vulnerable to fraud, waste, and mismanagement or that are most in need of transformation.⁴ According to DOE's fiscal year 2018 financial statement, the EM program's portion of DOE's total environmental liability is \$377 billion, the largest share of the federal government's environmental liability.⁵ From

¹Spent nuclear fuel is fuel that has been withdrawn from a nuclear reactor following irradiation. Special nuclear material includes plutonium and uranium enriched in uranium-233 or uranium-235.

²GAO, *High-Risk Series: Progress on Many High-Risk Areas, While Substantial Efforts Needed on Others*, GAO-17-317 (Washington, D.C.: Feb. 15, 2017).

³DOE, *Fiscal Year 2018 Agency Financial Report*, DOE/CF-0149 (Washington, D.C.: Dec. 14, 2018).

⁴GAO-17-317.

fiscal years 2011 to 2018, EM's environmental liability increased by about \$214 billion. The new Assistant Secretary for the Office of Environmental Management, who assumed office in March 2018, has acknowledged the importance of improving EM's performance in addressing EM's large and growing environmental liabilities.

Effective program and project management are important to the success of efforts such as the EM program, according to the Project Management Institute (PMI). The Program Management Improvement Accountability Act of December 2016 requires the Office of Management and Budget (OMB) to adopt and oversee implementation of government-wide standards, policies, and guidelines for program and project management in executive branch agencies. In June 2018, OMB issued a memorandum on the implementation of this law that included initial implementation guidance and called for agencies to set their own program management standards. The memorandum stated that the act aims to improve program and project management practices within the federal government. The OMB memorandum also stated that agencies may use program management leading practices developed by us, other agencies, and external voluntary consensus standards bodies, such as PMI.

EM divides its cleanup work into capital asset projects and operations activities. According to DOE's order governing the management of capital asset projects—DOE Order 413.3B—a capital asset project is a project with defined start and end points required in the acquisition of capital assets;⁸ capital asset projects can also include the environmental

⁵EM's estimate of the probable costs for the future cleanup of legacy defense waste is known as its "environmental liability." The federal government is financially liable for cleaning up areas where federal activities have contaminated the environment.

⁶PMI is a not-for-profit organization that has established standards for program and project management that are generally recognized as leading practices for most programs and projects. These standards are used worldwide and provide guidance on how to manage various aspects of projects, programs, and portfolios. When we use the standalone term "project" in this report, we are referring to the PMI definition of a project. PMI defines a project as a temporary endeavor intended to create a unique product, service, or result.

⁷Pub. L. No. 114-264, 130 Stat. 1371 (Dec. 14, 2016) codified at 31 U.S.C. § 503(c)(1)(B). The act also requires us to review the effectiveness of key efforts under the act to improve federal program management.

⁸DOE, *Program and Project Management for the Acquisition of Capital Assets*, DOE Order 413.3B (Change 5) (Washington, D.C.: Nov. 29, 2010).

remediation of land to make it useful.⁹ According to OMB, capital assets are land (including park lands); structures; equipment (including motor and aircraft fleets); and intellectual property (including software), which are used by the federal government and which have an estimated useful life of 2 years or more.¹⁰ Operations activities are reoccurring facility or environmental operations as well as activities that are project-like, with defined start and end dates, according to EM policy.¹¹ According to EM officials, EM manages its operations activities based on requirements listed in a cleanup policy that it issued in July 2017.¹²

Over the years, we have found many problems with DOE's management of its major capital asset projects—those with a total project cost over \$750 million—including uncontrolled changes to scope, exceeding budgets and schedules, and failing to meet the original mission. Examples of EM's capital asset projects that encountered problems include the Waste Treatment and Immobilization Plant at the Hanford site and the Salt Waste Processing Facility at the Savannah River site, facilities that EM is building to process liquid radioactive waste stored in tanks at these sites. ¹³ In recent years, DOE has improved its requirements for the management of capital asset projects by significantly changing Order 413.3B. We recognized these DOE efforts to improve its project management in our 2017 high-risk update. ¹⁴ However, our 2017

⁹Office of Management and Budget, *Capital Programming Guide V 3.0: Supplement to Circular A-11, Planning, Budgeting, and Acquisition of Capital Assets* (Washington, D.C.: Executive Office of the President, 2018).

¹⁰OMB, Capital Programming Guide V 3.0.

¹¹Department of Energy, Office of Environmental Management, *Policy and Protocol for Office of Environmental Management Operations Activities Protocol* (Washington, D.C.: Feb. 28, 2012).

¹²Department of Energy, Office of Environment Management, *Requirements for Management of the Office of Environmental Management's Cleanup Program* (Washington, D.C.: July 20, 2017). EM also uses additional guidance listed in standard operating policies and procedures associated with this policy that provide more detail on how EM should implement the requirements outlined in the 2017 cleanup policy.

¹³See, for example, GAO, Hanford Waste Treatment Plant: DOE Needs to Take Further Actions to Address Weaknesses in Its Quality Assurance Program, GAO-18-241 (Washington, D.C.: Apr. 24, 2018) and Nuclear Waste: Actions Needed to Address Persistent Concerns with Efforts to Close Underground Radioactive Waste Tanks at DOE's Savannah River Site, GAO-10-816 (Washington, D.C.: Sept. 14, 2010).

¹⁴GAO-17-317.

high-risk update also expressed concern that EM's operations activities are not subject to the same oversight as capital asset projects.

You asked us to review the EM program, particularly its management of operations activities. This report examines

- how the EM program manages its cleanup work,
- the extent to which EM's cleanup policy follows selected program and project management leading practices, and
- how EM measures the overall performance of its operations activities.

To examine how the EM program manages its cleanup work, we reviewed various DOE documents, including DOE's Order 413.3B, EM's 2012 operations activities protocol, EM's 2017 cleanup policy, and documents received from cleanup sites. We also interviewed DOE and EM officials from headquarters and 5 of EM's 16 cleanup sites. (We contacted all sites and interviewed five sites that responded to our request for an interview over the phone.)¹⁵ We then decided to conduct site visits. We visited two of these sites—Savannah River and Idaho because they are among the sites with the highest number of operations activities and the most diverse types of and highest cost cleanup work remaining. Our findings from these 5 sites are not generalizable to all EM sites, but they help explain the delineation of roles between the site managers and EM headquarters in managing and classifying cleanup work. We also reviewed the role of DOE's Office of Project Management in EM's cleanup work. More specifically, we examined whether this office played a role in the development of EM's 2017 cleanup policy and classification of EM's cleanup work, consistent with the Office of Project Management's designation as DOE's enterprise project management organization. 16

To examine the extent to which EM's cleanup policy follows selected program and project management leading practices, we selected two sets of criteria for program and project management leading practices. To

¹⁵We interviewed EM officials from the following sites: Idaho, Los Alamos, Oak Ridge, Office of River Protection at Hanford, and Savannah River.

¹⁶DOE states that this office—as an enterprise project management organization—is responsible for providing leadership and assistance in developing and implementing DOE-wide policies, procedures, programs, and management systems pertaining to project management, as well as for independently monitoring, assessing, and reporting on project execution performance.

select program management leading practices, we first reviewed PMI's The Standard for Program Management —Third Edition. 17 We identified 9 program management leading practices based on PMI's standards related to a program's management of scope, cost, schedule performance, and to independent review of performance. To select project management leading practices, we first identified 12 project management leading practices listed in DOE's Order 413.3B related to management of scope, cost, schedule performance, and to independent review of performance for projects. 18 We then compared these 12 project management leading practices to PMI's A Guide to the Project Management Body of Knowledge-Fifth Edition, which includes PMI's standards for project management, to make sure these leading practices align with PMI's standards for project management. 19 To validate our selection of program and project management leading practices, we shared these selected leading practices with PMI representatives and incorporated their feedback, as appropriate. PMI representatives agreed with the program and project management leading practices that we selected.

We then compared EM's 2017 cleanup policy and the 11 associated standard operating policies and procedures developed by EM by the time of our analysis (by May 2018) with the 9 program management and 12 project management leading practices we selected, and we analyzed the extent to which the policy and associated guidance follows these leading practices. We also interviewed EM officials to learn more about the 2017 cleanup policy. We used a 5-point scoring system to determine the extent to which EM's cleanup policy follows program and project

¹⁷PMI, *The Standard for Program Management*®, Third Edition (Newtown Square, PA: 2013). We used the third edition because that was the most recent edition at the time we identified program management leading practices. PMI's most recent program management standards are listed in *The Standard for Program Management*®, Fourth Edition (Newtown Square, PA: 2018). PMI officials agreed that the criteria we selected are consistent with program management practices set forth in the Fourth Edition.

¹⁸We selected leading practices listed in DOE's Order 413.3B because EM's 2012 operations activities protocol, EM's 2017 cleanup policy, and EM officials stated that EM uses the project management principles included in this order for operations activities.

¹⁹Project Management Institute Inc., *A Guide to the Project Management Body of Knowledge: PMBOK® Guide* – Fifth Edition (Newton Square, PA: 2013).

²⁰Henceforth, when we refer to EM's 2017 cleanup policy, we include the 11 standard operating policies and procedures associated with this policy as of May 2018.

management leading practices.²¹ If the score for a leading practice was "fully met" or "substantially met," we concluded that EM's policy followed that leading practice.²²

To examine how EM measures the performance of its operations activities, we analyzed EM's use of the three measures of performance that EM policy identified as being used for this purpose: earned value management (EVM),²³ performance metrics, and cleanup milestones.²⁴ To evaluate EM's EVM systems, we compared EM's use of EVM with 8 of the 10 best practices for earned value management found in our Cost Estimating and Assessment Guide, which draws best practices from federal cost-estimating organizations and industry. 25 Specifically, we reviewed the use of EVM systems in the 21 contracts EM uses to execute its operations activities, and we compared this with EVM best practices. To gather this information, we submitted a data collection instrument to all 16 sites to ascertain whether or not they follow these best practices for each contract containing operations activities. We also requested documentation, such as EVM system certification information or surveillance reports, supporting the sites' answers. We relied mainly on their responses but, when available, also reviewed the documentation we received to check the sites' answers for accuracy and completeness.

²¹The 5-point scoring system was as follows: "fully met" means that EM's policy completely met the leading practice; "substantially met" means that EM's policy met a large portion of the leading practice; "partially met" means that EM's policy met about half of the leading practice; "minimally met" means that EM's policy met a small portion of the leading practice; and "not met" means that EM's policy did not meet the leading practice at all.

²²In contrast, if the score was "partially met," "minimally met," or "not met," we concluded that EM's policy did not follow leading practices.

²³EVM measures the value of work accomplished in a given period and compares it with the planned value of work scheduled for the period and with the actual cost of the work accomplished. EVM is an industry standard and is considered a best practice for conducting cost and schedule performance analysis for projects.

²⁴We reported on EM's use of cleanup milestones in GAO-19-207. GAO, *Nuclear Waste: DOE Should Take Actions to Improve Oversight of Cleanup Milestones*, GAO-19-207 (Washington, D.C.: Feb. 14, 2019).

²⁵GAO, *GAO Cost Estimating and Assessment Guide: Best Practices for Developing and Managing Capital Program Costs*, GAO-09-3SP (Washington, D.C.: March 2009). We did not evaluate two best practices: (1) the schedule reflects the work breakdown structure, the logical sequencing of activities, and the necessary resources and (2) EVM data are consistent among various reporting formats. We excluded these best practices because we examined the use of EVM by contractors at a higher program level and did not conduct in-depth analysis of each contractor's EVM system.

In addition, as part of our analysis, we analyzed EM headquarters' EVM data on operations activities from October 2016 through September 2017 (the most recent data available at the time of our review) to determine whether or not the EVM data were reliable. We checked for anomalies such as missing or negative values for each of those months. We also reviewed DOE and EM documents—such as monthly progress reports submitted by the 16 sites to EM headquarters for review and the monthly reviews prepared by an EM headquarters office for senior management—to see what EVM data senior management used for decision-making.

To provide a score for our analysis, we used a 5-point scoring system to score the answers for each contract against each best practice.²⁶ After scoring each best practice individually, we then used these scores to develop an average score for the three EVM characteristics: whether EM has ensured that these EVM systems are (1) comprehensive; (2) provide reliable data; and (3) are used by EM leadership for decision-making.

To examine EM's use of performance metrics data, we reviewed annual performance metrics collected by EM headquarters for every operations activity from 2010 to 2017 (representing the period during which EM managed cleanup work as operations activities); reviewed relevant documentation; and interviewed agency officials knowledgeable about those data, among other things. Specifically, we interviewed DOE and EM officials at headquarters and from the five cleanup sites (including inperson interviews at the Savannah River and Idaho sites). We also reviewed our prior work in GAO-19-207 related to EM's cleanup agreements and milestones. Appendix I presents a more detailed description of our scope and methodology.

We conducted this performance audit from April 2017 to February 2019, in accordance with generally accepted government auditing standards. Those standards require that we plan and perform the audit to obtain sufficient, appropriate evidence to provide a reasonable basis for our findings and conclusions based on our audit objectives. We believe that the evidence obtained provides a reasonable basis for our findings and conclusions based on our audit objectives.

²⁶We used the following 5-point scoring system to score the answer for each contract for each best practice: "fully met" means that complete evidence was provided that satisfied the best practice; "substantially met" means that evidence was provided that satisfied a large portion of the best practice; "partially met" means that evidence was provided that satisfied about half of the best practice; "minimally met" means that evidence was provided that satisfied a small portion of the best practice; and, "did not meet" means that no evidence was provided that satisfied the best practice.

Background

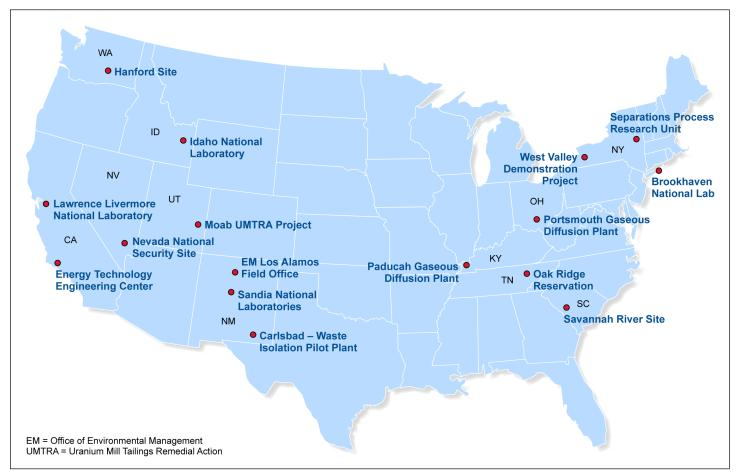
This section describes

- EM's cleanup sites and areas of cleanup work,
- EM's status as a program,
- the history of EM's requirements for operations activities, and
- key EM offices and DOE oversight bodies for EM's cleanup work.

EM Cleanup Sites and Areas of Cleanup Work

EM has a headquarters office and 16 sites at which the agency oversees cleanup work. Figure 1 shows the EM sites where cleanup work remains.

Figure 1: DOE Office of Environmental Management Sites Where Cleanup Remains



Sources: GAO analysis of Department of Energy information; Map Resources (map). | GAO-19-223

EM divides its cleanup work into six work areas. These areas, described below, sometimes include both operations activities and capital asset projects:²⁷

- spent nuclear fuel stabilization and disposition, including safe shipping, receipt, storage, and disposition of spent nuclear fuel and heavy water;²⁸
- 2. nuclear materials stabilization and disposition, including the management, disposition, safe surveillance, and maintenance of nuclear materials;²⁹
- 3. radioactive liquid waste stabilization and disposition, including treatment, management, and permanent disposal of radioactive liquid waste stored in storage tanks;
- 4. nuclear facility decontamination and decommissioning, including the deactivation, decontamination, and decommissioning of EM-owned nuclear, radioactive, and industrial buildings and structures;
- solid waste stabilization and disposition, including receipt, treatment, storage, and disposal of legacy and newly generated³⁰ low-level waste, mixed low-level waste, transuranic waste, hazardous waste, and sanitary waste;³¹ and
- 6. soil and water remediation, including cleanup of waste regulated under the Resource Conservation and Recovery Act and the

²⁷EM has another work area—safeguards and security—that it has categorized as operations activities, but it does not track its performance. This area includes protective forces, physical security systems, information and personnel security, cybersecurity, and law enforcement. EM also has additional support work areas, such as technology development, community and regulatory support, mission support and program direction.

²⁸Heavy water contains deuterium, an isotope of hydrogen, and is used as a moderator and to cool certain commercial nuclear reactors.

²⁹Nuclear materials include uranium and plutonium.

³⁰In this report, we use the term legacy waste to mean waste generated in the course of nuclear weapons production and energy research, and newly generated waste to mean waste generated primarily in the course of environmental cleanup.

³¹Low-level waste is contaminated with relatively small amounts of radioactivity. Mixed low-level waste contains both radioactive and hazardous waste. Transuranic waste is contaminated by nuclear elements heavier than uranium, such as diluted plutonium.

Comprehensive Environmental Response, Compensation, and Liability Act. 32

EM's Status as a Program

EM refers to itself as a program, and EM's organization and mission fit PMI's definition of a program. According to PMI, programs include multiple program components, such as sub-programs (in EM's case, each cleanup site is a sub-program) and projects (in EM's case, the cleanup work at each site), which are interrelated and managed in a coordinated way to obtain benefits not available from managing them individually. According to PMI officials, organizations often use the terms "program" and "project" interchangeably, but the two terms have different meanings and apply to different levels of management. Programs are a means of executing a strategy and achieving organizational goals and objectives. A program may continue indefinitely. In contrast, a project is a temporary endeavor undertaken to create a unique product, service, or result. Projects are executed to improve the efficient implementation of a program. The relationship between a program and a project is illustrated in figure 2 below.

³²Congress passed the Comprehensive Environmental Response, Compensation, and Liability Act of 1980, which established the Superfund program to clean up the most seriously contaminated of these sites. In addition, in 1984, Congress amended the Resource Conservation and Recovery Act to add a corrective action program to clean up contamination at facilities that treat, store, and dispose of hazardous waste.

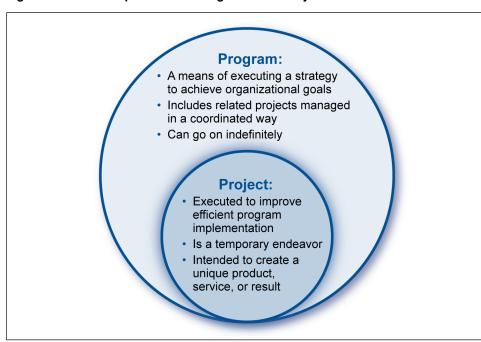


Figure 2: Relationship between a Program and a Project

Source: GAO analysis of Project Management Institute information. | GAO-19-223

History of EM's Requirements for Operations Activities

In June 2009, EM developed the category of work that EM calls operations activities to differentiate this work from capital asset projects. Until then, EM managed all of its cleanup work as projects under Order 413.3B. ³³ EM documentation from that time explained that EM decided to differentiate its cleanup work so that it could quickly make use of an infusion of \$6 billion for EM under the American Recovery and Reinvestment Act of 2009 (Recovery Act). ³⁴ EM officials stated that EM could not use the funds quickly at that time if the work had to follow the project management requirements in Order 413.3B.

³³EM memo from the EM Assistant Secretary for Environmental Management to the Director of DOE's Office of Management titled *Restructuring Office of Environmental Management Projects,* June 5, 2009; and DOE, *EM Recovery Act Program: Portfolio Management Framework*, Project Document No. RAPD-EM-09004, Rev. 0 (Washington, D.C.: July 10, 2009).

³⁴Pub. L. No. 111-5, 123 Stat. 139-140 (2009). EM received \$6 billion to spend under the Recovery Act as part of its fiscal year 2009 annual appropriation.

In 2010, shortly after the initiation of the Recovery Act work, EM decided to make the approach of managing part of its work as operations activities permanent. EM officials could not provide any documentation from the time supporting this decision, which was not consistent with EM findings from 2009. In particular, according to EM documentation from 2009, executing all cleanup work under Order 413.3B had served EM well in defining and controlling the technical scope, project and life-cycle costs, completion dates, and risks of its cleanup work, and had helped EM improve its overall performance and become more efficient.³⁵ EM began managing operations activities based on a memorandum developed by EM leadership.³⁶

In 2012, EM developed the operations activities protocol, which superseded the 2010 memorandum for managing operations activities.³⁷ This protocol stated that although operations activities are not subject to DOE's Order 413.3B requirements, EM will apply the appropriate project management principles from this order using a "graded approach." We reviewed the 2012 operations activities protocol in October 2012 and found that it contained less stringent requirements for operation activities than Order 413.3B for capital asset projects.³⁸ We also found that EM did not have a clear classification policy that set out under what conditions EM should consider particular cleanup work to be an operations activity or a capital asset project. In the absence of such a policy, EM classified as operations activities certain cleanup work that DOE's Office of Project Management considered to be capital asset projects.³⁹ We recommended that EM provide DOE's Office of Project Management with information on EM's classification decisions. In 2012, DOE agreed with our

³⁵EM memorandum from the EM Assistant Secretary for Environmental Management to the Director of DOE's Office of Management titled *Restructuring Office of Environmental Management Projects,* June 5, 2009; and DOE, *EM Recovery Act Program: Portfolio Management Framework*, Project Document No. RAPD-EM-09004, Rev. 0 (Washington, D.C.: July 10, 2009).

³⁶EM memorandum from the EM Principal Deputy Assistant Secretary titled *Office of Environmental Management's Operations Program Protocol* (Apr. 20, 2010).

³⁷Department of Energy, Office of Environmental Management, *Operations Activities Protocol* (Washington, D.C.: Feb. 28, 2012).

³⁸GAO, Recovery Act: Most DOE Cleanup Projects Are Complete, but Project Management Guidance Could Be Strengthened, GAO-13-23 (Washington, D.C.: Oct. 15, 2012).

³⁹GAO-13-23.

recommendation, and EM officials stated in August 2018 that they are developing guidance.

In July 2017, EM developed a cleanup policy that applies to both operations activities and capital asset projects. ⁴⁰ For managing capital asset projects, this policy supplements Order 413.3B. For managing operations activities, this policy supersedes the 2012 operations activities protocol. ⁴¹ The 2017 cleanup policy states that EM will apply DOE's project management principles described in Order 413.3B to its operations activities in a tailored way.

At the time of our review, EM had developed 11 standard operating policies and procedures that are associated with the 2017 cleanup policy and that provide guidance on areas such as program performance reporting, assessing contractors' performance against contract requirements, and what officials have approval authority at major steps in the contract process. However, according to EM officials, the standard operating policies and procedures are not requirements.

Key EM Offices and DOE Oversight Bodies for EM's Cleanup Work

The EM program is executed by two main components: EM headquarters, which serves as the program manager for the EM program, and 16 cleanup sites, which serve as sub-programs. The following EM headquarters and site officials are key to managing and overseeing EM's operations activities, according to the 2017 cleanup policy:

• The Assistant Secretary for Environmental Management serves as the head of EM and is responsible for the execution of EM's mission. In December 2017, the Assistant Secretary for EM began reporting to the DOE Undersecretary of Science, who in turn reports to the DOE Deputy Secretary of Energy. 42 The Assistant Secretary for Environmental Management, among other things, provides leadership and develops mission strategies, policy, and guidance for the EM cleanup program.

⁴⁰Department of Energy, Office of Environment Management, *Requirements for Management of the Office of Environmental Management's Cleanup Program* (Washington, D.C.: July 20, 2017).

⁴¹EM officials stated, however, that EM still uses some components of the 2012 Operations Protocol, such as definitions.

⁴²Prior to December 2017, the Assistant Secretary for EM reported to the DOE Undersecretary for Management and Performance.

- The Principal Deputy Assistant Secretary for Environmental Management serves as the EM management official responsible for operations, including coordination, oversight, and leadership on scope, cost, and schedule elements. Under the 2017 cleanup policy, this official has approval authority for contracts equal to or greater than \$200 million. This official is also responsible for conducting periodic contract reviews for contracts with a total estimated cost equal to or greater than \$200 million.
- The Associate Principal Deputy Assistant Secretary for Field
 Operations provides leadership and develops mission strategies,
 policy, and guidance for site operations. This official is responsible for,
 among other things, meeting monthly with each site individually to
 discuss the status of cleanup work there.
- The EM Deputy Assistant Secretary for Acquisition and Project Management is responsible for providing independent oversight and reports to the Associate Principal Deputy Assistant Secretary for Corporate Services.⁴³ Under the 2017 cleanup policy, this official is responsible for programmatic peer reviews that review cleanup activities at each site.⁴⁴ This official is also responsible for the implementation of Order 413.3B and review of capital asset projects.
- At each of the 16 cleanup sites, the EM site manager is responsible
 and accountable for management and integration of all EM site-level
 activities. Under the 2017 cleanup policy, site managers have
 approval authority over contracts under \$200 million. The site
 manager is also required to conduct periodic contract reviews for
 contracts with a total estimated cost of less than \$200 million.

Outside of EM, two DOE bodies play a role in the oversight of EM's capital asset projects, but not of operations activities:

⁴³According to the 2017 cleanup policy, the EM Deputy Assistant Secretary for Acquisition and Project Management reported to the Principal Deputy Assistant Secretary for Environmental Management. Based on a reorganization in November 2018 that is not yet reflected in the cleanup policy, the EM Deputy Assistant Secretary for Acquisition and Project Management now reports to the Associate Principal Deputy Assistant Secretary for Corporate Services.

⁴⁴According EM officials, EM started conducting programmatic peer reviews at the beginning of fiscal year 2019. In addition, in October 2017, the EM Deputy Assistant Secretary for Acquisition and Project Management started sending monthly reviews of operations activities to EM management officials.

- DOE's Office of Project Management has served as DOE's enterprise project management organization⁴⁵ since July 2015, when the Secretary of Energy gave it this responsibility as part of an initiative to improve DOE's program and project management.⁴⁶ As such, DOE states that this office—as an enterprise project management organization—is responsible for providing leadership and assistance in developing and implementing DOE-wide policies, procedures, programs, and management systems pertaining to project management, as well as for independently monitoring, assessing, and reporting on project execution performance. Officials from this office are experts in project management, especially as it relates to capital asset projects, and oversee the implementation of DOE's Order 413.3B. This office also validates project performance baselines—scope, cost, and schedule—for the department's capital asset projects, including EM's.⁴⁷
- The Project Management Risk Committee reviews and provides advice on capital asset projects with a total project cost of \$100 million or more. The Risk Committee's purpose is to assess the risks associated with projects across DOE and advise DOE senior leaders on project management, including on cost, schedule, and technical issues. The committee includes nine senior DOE officials from across the department, including top project management officials from the National Nuclear Security Administration, the Office of Science, and EM.

⁴⁵According to PMI, an enterprise project management organization operates as the highest-level project management organization within an entity. Among other things, an enterprise project management organization is responsible for (1) aligning project and program work to the entity's strategy; (2) establishing and ensuring appropriate enterprise project, program, and portfolio governance; and (3) managing multiple stakeholders and ensuring continuous communication within an entity.

⁴⁶From 1999 through 2015, DOE's oversight activities related to project management were carried out by a number of different offices, including the Office of Field Management, the Office of Engineering and Construction Management, and the Office of Acquisition and Project Management. DOE's Office of Project Management was created in July 2015 after the DOE Undersecretary for Management and Performance reorganized and consolidated project and contract management oversight.

⁴⁷For purposes of this report, we use the term "baseline" to mean the established cost, schedule, and scope plan against which to measure and control the status of a program's or project's actual scope, cost, or schedule performance.

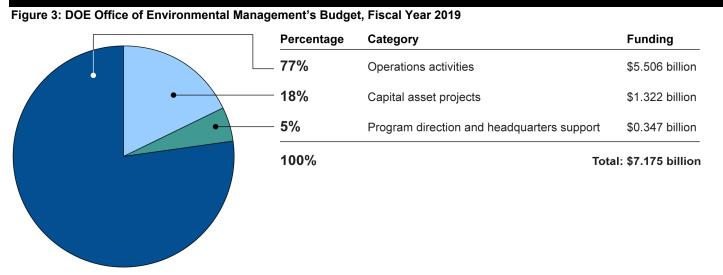
DOE's EM Program
Manages Most of Its
Multibillion-Dollar
Cleanup Work as
Operations Activities,
Posing Cost and
Schedule Risks

DOE's EM program manages most of its cleanup work as operations activities, posing cost and schedule risks. These risks stem from EM's management of such work using less stringent requirements than for capital asset projects even though EM spends billions of dollars annually on operations activities. Site managers have the discretion to classify cleanup work as operations activities, even if the work has characteristics of capital asset projects, because DOE and EM have not established requirements for classifying EM's cleanup work. In addition, EM has not addressed concerns raised by DOE project management experts that some operations activities should be classified as capital asset projects.

DOE's EM Program
Manages Most of Its
Cleanup Work as
Operations Activities,
under Less Stringent
Requirements Than
Capital Asset Projects

EM manages its cleanup work under different requirements, depending on whether it classifies the work as a capital asset project or an operations activity, with operations activities having less stringent requirements. EM currently manages most of its work as operations activities. EM's work is divided into 77 operations activities and 20 capital asset projects. In the fiscal year 2019 budget, operations activities accounted for 77 percent of EM's approximately \$7.2 billion budget—about \$5.5 billion—while capital asset projects accounted for 18 percent of EM's budget—about \$1.3 billion. Figure 3 illustrates how EM classified and funded its work during fiscal year 2019.

⁴⁸EM used the remaining \$347 million to fund its operations at headquarters for program direction and support.



Source: GAO analysis of Department of Energy (DOE) data. | GAO-19-223

For capital asset projects, EM manages the work in accordance with the requirements in DOE's Order 413.3B, which is DOE's project management order. This order contains numerous, detailed requirements that describe the steps and project management best practices to follow throughout the life of a project.⁴⁹ The DOE Secretary strengthened this order in May 2016 by adding more stringent requirements, based in part on our prior recommendations.⁵⁰ Examples of the requirements included in this order include:

 A capital asset project with a total project cost over \$50 million must undergo rigorous reviews outside the project's management line. Different types of reviews are to be conducted by an independent body within the program for capital asset projects over \$50 million, DOE's Office of Project Management and the Project Management Risk Committee for capital asset projects over \$100 million, and the Energy Systems Acquisition Advisory Board for capital asset projects over \$750 million. Review and approval are to be received from the

⁴⁹In addition, Order 413.3B has a number of associated guides that provide additional detail on how to implement these requirements. DOE states at the beginning of each of these guides that they include non-mandatory approaches for meeting requirements and that guides are not requirements documents.

⁵⁰DOE, *Program and Project Management for the Acquisition of Capital Assets*, DOE Order 413.3B (Change 2) (Washington, D.C.: Nov. 29, 2010).

Under Secretary for capital asset projects over \$100 million, and the Deputy Secretary for capital asset projects over \$750 million.

- A capital asset project must complete its original scope of work within 110 percent of the original cost baseline to be considered successful.⁵¹
- The program must conduct a root cause analysis⁵² to determine the
 underlying contributing causes of cost overruns, schedule delays, and
 performance shortcomings, if the program, the project manager or
 independent oversight offices realize a capital asset project can no
 longer meet its established scope, cost or schedule baseline.⁵³
- Contingency to cover potential risks that might appear during the life of a project must be included as part of the total project cost estimate included in the performance baseline.⁵⁴
- All cost and schedule estimates developed during the life of the project must follow GAO best practices.

For operations activities, EM follows the requirements in its 2017 cleanup policy, which has fewer, less detailed, and less stringent requirements

⁵¹As stated in Order 413.3B, its purpose is to provide DOE with program and project management direction for the acquisition of capital assets with the goal to deliver projects within the original performance baseline, cost and schedule. The Order implements, among other requirements, Office of Management and Budget (OMB) Circular A-11, and its supplement, Capital Programming Guide. As we previously reported, the Office of Management and Budget Circular A-11 part 7 requires that federal agencies monitor the performance of capital acquisitions and that agency heads review major acquisitions that exceed their cost, schedule, and performance goals by 10 percent or more.

⁵²As described by DOE in an April 2008 report on its department-wide effort to assess underlying causes for its project management challenges, a root cause analysis is a process involving the individuals knowledgeable of DOE contracts and projects and directly responsible for managing them answering a challenging series of questions as to why a situation, event, or condition existed. The process continues with the identification, prioritization, and implementation of recommended solutions or corrective measures.

⁵³This root cause analysis process DOE has implemented for capital asset projects is similar to the process the Department of Defense has implemented as part of addressing a breach of the critical cost growth threshold for a program (known as a Nunn-McCurdy breach), as provided under the Weapon System Acquisition Reform Act of 2009. Such a breach occurs when the program acquisition unit cost or the procurement unit cost increases by at least 25 percent over the current baseline estimate or at least 50 percent over the original baseline estimate.

⁵⁴Contingency is defined in DOE's Order 413.3B as the portion of the project budget that is available for risk uncertainty within the project scope and is included in the total project cost. It is held by the federal government outside the scope of the contract.

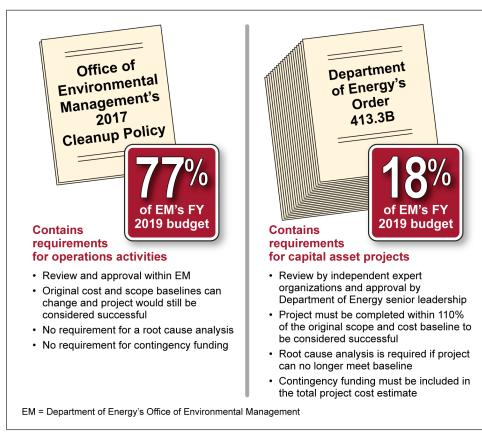
than Order 413.3B. For example, in contrast to the more stringent requirements in Order 413.3B, under EM's 2017 cleanup policy:

- The highest level of review an operations activity must receive is by EM's top management for contracts equal to or greater than \$200 million.⁵⁵
- For an operations activity to be considered successful, it must be completed within 110 percent of the current cost and scope baseline—not the original baseline established at the beginning of cleanup work.⁵⁶
- There is no requirement to conduct a root cause analysis for operations activities.
- EM does not fund contingency for operations activities.
- Cost and schedule estimates made before EM authorizes execution of a contract are to follow GAO best practices, but the policy does not include a requirement to follow best practices for cost estimates developed during contract execution. Figure 4 below illustrates how operations activities are managed under less stringent requirements than capital asset projects.

⁵⁵For contracts under \$200 million, the highest approving official is the EM site manager.

⁵⁶The current baseline is usually not the original baseline set at the beginning of the operations activity. The original scope, cost, or schedule baseline is modified through change requests to get to the current baseline. Changing the baseline can take place multiple times and at any time throughout the life of the operations activity.

Figure 4: Examples of Requirements for Operations Activities and Capital Asset Projects



Source: GAO analysis of Department of Energy information. | GAO-19-223

EM project management officials in charge of developing the 2017 cleanup policy stated that EM intentionally wrote this policy at a high level because EM planned to develop standard operating policies and procedures that would establish more detailed steps to implement the policy. As noted earlier, these standard operating policies and procedures provide guidance but are not requirements.

DOE and EM Have Not Established Requirements for Classifying EM's Cleanup Work or Addressed Concerns That Some Operations Activities Should Be Capital Asset Projects

Neither DOE nor EM has a policy on how to classify cleanup work as either operations activities or capital asset projects. According to DOE Office of Project Management officials, DOE does not have a department-wide policy on how to classify cleanup work. Instead, these officials stated that DOE's general management approach is to let its individual programs, such as EM, decide how to classify their work. EM officials explained that EM allows each site manager to determine independently how to classify cleanup work because according to EM's 2017 cleanup policy, the site manager is responsible and accountable for the planning and execution of all site-level activities.

DOE project management experts on the Project Management Risk Committee and in DOE's Office of Project Management have raised concerns related to EM's 2017 cleanup policy and the classification of cleanup work since 2015. These officials have stated that some current operations activities should be classified as capital asset projects. Specifically:

- In November 2015, EM approached DOE's Project Management Risk Committee with a proposal for a new cleanup policy, which later became EM's 2017 cleanup policy. In comments on the proposal, the committee's members expressed concerns that the proposed policy did not address how EM would classify cleanup work, noting that if programs or sites get to decide on what is a capital asset project and what is not—which in turn drives the level of DOE oversight—then this approach was not an appropriate governance model. The committee's members also questioned why EM chose not to use the already available requirements in Order 413.3B. EM did not respond to the committee's concerns. Instead, according to the committee's meeting minutes, the DOE Undersecretary for Management and Performance, who at the time oversaw EM, informed the committee in November 2015 that EM was proceeding with drafting its new cleanup policy.⁵⁷
- In late 2016, DOE's Office of Project Management officials drafted an appendix to Order 413.3B that sought to define operations activities and capital asset projects. Under the classification proposal in the draft appendix, some of the work now classified as operations activities would have become capital asset projects and subject to

⁵⁷At that time, the DOE Undersecretary for Management and Performance had authority over both EM and DOE's Office of Project Management. As of December 2017, EM is under the authority of the Undersecretary of Science.

more stringent requirements. For example, under the appendix, the cleanup of radioactive liquid waste tanks and solid waste exhumation and disposition would have been designated as capital asset projects. ⁵⁸ However, EM officials informed officials from the DOE Office of Project Management that EM would continue to develop its own policy, which it issued in July 2017. This 2017 cleanup policy did not reclassify any of the operations activities that, in the opinion of DOE's Office of Project Management, should be capital asset projects.

Officials from DOE's Office of Project Management we interviewed said that continuing to classify and manage most of EM's cleanup work as operations activities poses significant risks to DOE. According to these officials, managing the work this way poses cost and schedule risks for the following reasons, among others:

- Because the review of operations activities is conducted entirely within EM, DOE does not have information on how EM manages operations activities and cannot hold EM accountable for costeffective and timely completion of this cleanup work, which represents a \$5.5 billion investment by taxpayers in operations activities in fiscal year 2019 (see fig. 3).
- Operations activities are not required to go through a thorough upfront planning process to determine the scope of work to be completed. Therefore, these activities are more subject to scope creep, cost overruns, and schedule delays, which can detract from EM's credibility with Congress and other stakeholders.
- Because EM does not set aside contingency funds to cover risks for its operations activities—a project management best practice and requirement under Order 413.3B—if risks are realized, EM must either reduce or delay scope to later years, which increases costs, causes schedule delays, and undermines EM's ability to budget for activities across the EM program.

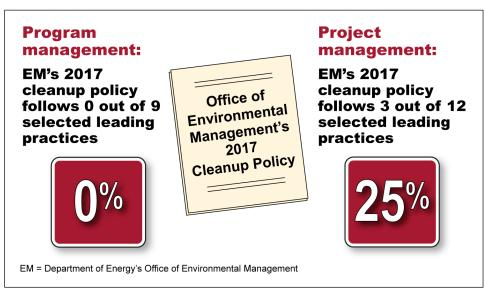
⁵⁸EM senior officials have in some instances considered these efforts to be projects even though EM has classified them as operations activities. For example, EM applied for and won PMI's 2017 International Project of the Year award for emptying a radioactive liquid waste tank—a short, relatively-inexpensive task of removing about 725,000 gallons of waste from one tank that was leaking at the Hanford site. According to EM officials, no waste escaped outside the tank. In praising this work, EM's Acting Assistant Secretary at that time recognized it as a project.

Officials from DOE's Office of Project Management stated that EM did not respond to their concerns that EM's approach to classification of cleanup work poses unwarranted cost and schedule risks. Officials in EM told us they view the role of DOE's Office of Project Management and the Project Management Risk Committee as limited to reviewing Order 413.3B requirements and overseeing capital asset projects. However, since July 2015, DOE's Office of Project Management has served as DOE's enterprise project management organization, with department-wide responsibilities for overseeing project management. As previously noted, DOE states that this office is responsible for, among other things, independently monitoring, assessing, and reporting on project execution performance. Therefore, review of classification of cleanup work that constitutes projects is within the scope of the office's responsibilities. Until EM works together with DOE's Office of Project management to (1) establish requirements for classifying cleanup work as capital asset projects or operations activities and (2) assess EM's ongoing operations activities to determine if they should be reclassified as capital asset projects based on the newly established requirements, the department may incur more project management risk of cost increases and schedule delays than it should for hundreds of billions of dollars of remaining work.

EM's Cleanup Policy Does Not Follow Most Selected Program and Project Management Leading Practices EM's 2017 cleanup policy, which governs the EM program and its operations activities, does not follow most selected leading practices for program and project management. ⁵⁹ More specifically, EM's 2017 cleanup policy does not follow any of 9 selected program management leading practices related to scope, cost, schedule performance, and independent reviews. Further, EM's 2017 cleanup policy follows 3 of 12 selected project management leading practices related to these areas; it does not follow the remaining 9. Figure 5 shows the percentage of selected program and project management leading practices that DOE's Office of Environmental Management's 2017 cleanup policy follows.

⁵⁹When we refer to EM's 2017 cleanup policy, we include the 11 standard operating policies and procedures associated with this policy as of May 2018. As previously noted, standard operating policies and procedures are not requirements.

Figure 5: Percentage of Selected Leading Practices Followed by DOE's Office of Environmental Management's 2017 Cleanup Policy



Source: GAO analysis of Department of Energy information. | GAO-19-223

Notes: We scored EM's policy for each of the program management leading practices on a five-point scale, from "fully met" to "did not meet." If the score for each leading practice was "fully met" or "substantially met," we concluded that EM's policy followed the leading practice. In contrast, if the score was "partially met," "minimally met," or "not met," we concluded that EM's policy did not follow the leading practice.

When we refer to EM's 2017 cleanup policy, we include the 11 standard operating policies and procedures associated with this policy as of May 2018. Standard operating policies and procedures are not requirements.

EM's Cleanup Policy Does Not Follow Any of Nine Selected Leading Program Management Practices

EM's 2017 cleanup policy does not follow (i.e., does not meet, minimally meets, or partially meets) the nine leading practices for program management related to scope, cost, schedule performance, and independent reviews that we selected based on PMI's standards. More specifically, the policy partially met two of the leading practices, minimally met four others, and did not meet three, as discussed below:

⁶⁰We scored EM's policy for each of the program management leading practices on a 5-point scale, from "fully met" to "did not meet." If the score for each leading practice was "fully met" or "substantially met," we concluded that EM's policy followed the leading practice. In contrast, if the score was "partially met," "minimally met," or "not met," we concluded that EM's policy did not follow the leading practice.

- Having a program management plan and a roadmap that are updated regularly.⁶¹ (Minimally meets.) EM's policy does not require an overarching program management plan or strategic plan that encompasses the work at all sites. The policy does require that each site maintain a life-cycle baseline based on the scope, cost, and schedule of work, which are components of a program management plan. However, the requirement is specific to each site and not the entire EM program.⁶²
- Having a reliable, integrated, comprehensive life-cycle cost estimate that is updated on a regular basis. 63 (Partially meets.) EM's policy requires an integrated life-cycle cost estimate for the entire EM program but does not state that the cost estimate must be reliable or updated on a regular basis.
- Having a reliable, integrated master schedule that is updated on a regular basis.⁶⁴ (Does not meet.) EM's policy does not require an integrated master schedule at the program level.

⁶¹The program management plan formally expresses the organization's concept, vision, mission, and expected benefits produced by the program; it also defines program-specific goals and objectives. The program roadmap is the chronological representation that depicts key dependencies between major milestones; communicates the linkage between the business strategy and the planned, prioritized work; reveals and explains the gaps; and provides a high-level view of key milestones and decision points.

⁶²In January 2019, we also found that the EM program does not have a strategic plan for completing its cleanup work. GAO, *Department of Energy: Program-wide Strategy and Better Reporting Needed to Address Growing Environmental Cleanup Liability*, GAO-19-28 (Washington, D.C.: Jan. 29, 2019).

⁶³A life-cycle cost estimate is reliable if it follows our best practices captured in GAO-09-3SP. A life-cycle cost estimate is integrated when an organization aligns the cost estimates from multiple program components, such as the cost estimates of its sub-programs and projects, to develop an overall program cost estimate. A life-cycle cost estimate is comprehensive when it includes all costs from development and implementation, execution, and also long-term environmental sustainment costs that may occur after the program is complete, regardless of which agency is responsible for covering the cost. For DOE, the Office of Legacy Management takes over the maintenance of the sites after EM finishes the cleanup work and manages sustainment costs.

⁶⁴A program's integrated master schedule is the top-level program document that defines the individual component schedules and dependencies between program components (individual project, site, and program level activities) required to achieve the program goal. An integrated master schedule is reliable if it follows our best practices captured in GAO-16-89G.

- Measuring performance against both a program's life-cycle cost and integrated master schedule baselines. (Does not meet.) EM's policy does not require that EM track and monitor all high-level program components against a program's life-cycle cost and integrated master schedule baselines for the entire EM program.
- Completing performance reporting and analysis in a way that provides a clear picture of program performance. (Minimally meets.) EM's policy requires performance reporting to the EM headquarters management level, but it does not require that performance information be analyzed to give a clear picture of program performance.
- Having a lessons learned database. (Partially meets.) EM's policy requires that EM collect and disseminate lessons learned, ⁶⁶ but the policy does not specify a framework, such as a database, for how the lessons learned should be collected and shared. ⁶⁷
- Conducting program risk management throughout the life of the program. (Does not meet.) EM's policy does not require EM to conduct risk management throughout the life of the program.
- Monitoring and controlling the program, including conducting root cause analyses and developing corrective action plans.⁶⁹
 (Minimally meets.) EM's policy does not have any requirements related to monitoring and controlling activities at a program level when there is evidence that the program's cost or schedule baseline will not

⁶⁵A cost baseline incorporates all available financial information to track a program's costs. Once a cost baseline is set, this becomes the primary financial target against which the program is measured.

⁶⁶According to PMI, lessons learned are a compilation of knowledge gained that should be readily available to any existing or future program to facilitate continuous learning and avoid similar pitfalls, and are critical in establishing an effective risk management plan.

⁶⁷In December 2018, we issued a report related to lessons learned for DOE's capital asset projects. GAO, *Project Management: DOE and NNSA Should Improve Their Lessons-Learned Process for Capital Asset Projects*, GAO-19-25 (Washington, D.C.: Dec. 21, 2018).

⁶⁸A program risk is an event or series of events or conditions that, if they occur, may affect the success of the program. The program risk identification activity determines which risks might affect the program, documents their characteristics, and prepares for their successful management. Risk management means actively identifying, monitoring, analyzing, accepting, mitigating, avoiding, or retiring program risk.

⁶⁹Monitoring and controlling includes collecting, measuring, and disseminating performance information and assessing overall program trends.

be met. It does require some monitoring and controlling activities at the site level.

 Having an independent oversight body that conducts periodic reviews of the progress of the program in delivering its expected benefits. (Minimally meets.) EM's policy does not require any independent entity outside EM to review the performance of the EM program as a whole in delivering its expected benefits. The policy requires EM's Office of Project Management to conduct a periodic Programmatic Peer Review of cleanup work at each site, but this review is not independent of EM.

EM officials stated that even though EM's policy does not follow these program management leading practices, EM officials may take some actions that address these leading practices. For example, to address the leading practice of having a lessons learned database. EM officials explained that EM's Office of Project Management generates and distributes across EM a monthly lessons-learned bulletin on a topic of its choosing, and these lessons learned are uploaded on a site accessible to everyone within EM. They also explained that officials across EM could enter lessons learned in a DOE-wide lessons-learned database managed by DOE's Office of Environment, Health, Safety, and Security. In addition, to address the leading practice of monitoring and controlling the program. including conducting root cause analyses and developing corrective action plans, the new Assistant Secretary for Environmental Management requested the development of a root cause analysis and a corrective action plan for the EM program in August 2018. 70 To address the Assistant Secretary's request, EM officials stated that in November 2018 they identified nine improvement areas for the EM program, for which they are developing corrective measures.

However, when we reviewed the actions EM officials cited they took to address the selected leading practices, we found that they fell short of following leading practices. For example, the lessons learned listed in the bulletins we reviewed were related only to capital asset projects, and the database cited by EM officials is not used often by EM; it contains a total of six entries on EM-related issues from 2005 to 2017. In addition, EM officials stated they do not apply key practices that can be used to identify

⁷⁰EM memorandum from the EM Assistant Secretary for Environmental Management titled Develop a Continuous Improvement Plan to Address Government Accountability Office High Risk Concerns for the Office of Environmental Management, Aug. 2, 2018.

and apply lessons learned.⁷¹ Further, EM officials in charge of developing a root cause analysis and a corrective action plan stated that EM does not have a process for doing so and that EM has not prepared such an analysis or plan since 2011. They also stated that EM does not intend to publish this document and that EM will not develop a root cause analysis to show the problems these corrective measures are supposed to address.

The selected leading practices help ensure that a program achieves its goals and intended benefits and that it optimizes scope, cost, and schedule performance, and independent review of performance. Without documenting such leading practices in policy, EM officials may not be aware of expectations to carry them out and may not do so consistently. Under federal standards for internal control, management should design control activities to achieve objectives and respond to risks, such as by clearly documenting internal control in management directives, administrative policies, or operating manuals. 72 Furthermore, these standards state that management periodically reviews policies. procedures, and related control activities for continued relevance and effectiveness in achieving the entity's objectives or addressing related risks. Until EM reviews and revises its cleanup policy to include program management leading practices related to scope, cost, schedule performance, and independent review, the EM program is at risk of continued uncontrolled changes to the program's scope, exceeding its cost estimate and schedule, failing to meet its programmatic goals, and increasing DOE's environmental liabilities.

⁷¹We have identified six key practices that can be used to identify and apply lessons learned. They include (1) collecting information, (2) analyzing the information collected to identify lessons that lead to recommendations, (3) validating the accuracy and applicability of lessons to other projects, (4) archiving the lessons, (5) sharing and disseminating lessons, and (6) deciding to invest resources to apply lessons learned. GAO, *Telecommunications: GSA Needs to Share and Prioritize Lessons Learned to Avoid Future Transition Delays*, GAO-14-63 (Washington, D.C.: Dec. 5, 2013).

⁷²GAO, Standards for Internal Control in the Federal Government, GAO-14-704G (Washington, D.C.: Sept. 2014).

EM's Cleanup Policy Does Not Follow Most Selected Project Management Leading Practices

EM's 2017 cleanup policy, which applies to operations activities, follows (i.e., substantially or fully meets) 3 and does not follow (i.e., does not meet, minimally meets, or partially meets) 9 of the 12 leading practices for project management related to scope, cost, schedule performance, and independent reviews that we selected based on PMI's standards.⁷³ Specifically, the policy follows these three selected leading practices:

- Establishing a performance baseline and tracking it from the beginning to the end of the project. (Substantially meets.) EM's policy requires that a contractor must establish a cost baseline and complete key performance measures within 110 percent of the approved, current cost baseline. The policy also requires that managers in charge of the work be responsible for successfully executing work within the approved performance baseline.
- Conducting monitoring and controlling activities to measure performance at regular intervals. (Fully meets.) EM's policy requires periodic project reviews from various levels, from the federal cleanup director in charge of the operations activity and site manager, all the way to EM senior leadership.
- Using an EVM system that is independently certified and continuously monitored to assess project performance.
 (Substantially meets.) EM's policy requires the implementation at the contract level of a work control system, either an EVM system or an approved alternative. TEM guidance suggests that the EVM system be surveilled regularly, although EM does not require the EVM system to be independently certified. TEM

⁷³We identified a set of 12 project management leading practices related to scope, cost and schedule performance, and independent reviews in Order 413.3B that align with PMI's standards on project management. According to PMI officials, these 12 leading practices encompass basic project management principles.

⁷⁴According to the EM 2017 policy, the basis for planning and measurement of work is the performance baseline, which aligns with the scope, cost, and schedule baselines.

⁷⁵Although EM's 2017 cleanup policy requires the use of an EVM system, EM has not ensured that these systems are (1) comprehensive, (2) provide reliable data, and (3) are used by EM leadership for decision-making, as outlined later in this report.

⁷⁶EM, Standing Operating Policies and Procedures: Integrated Work Control Systems on Environmental Management's Cleanup Program, Standard Operating Policy and Procedure 95 (Washington, D.C.: Nov. 6, 2017).

The policy did not follow the other 9 selected project management leading practices; specifically, it partially met 5, while the remaining 4 were minimally or not met, as explained below:⁷⁷

- Establishing a project execution plan with policies and procedures to manage and control project planning. (Does not meet.) EM's policy does not require a plan to establish policies and procedures to manage and control project planning.
- Clearly and completely defining the scope of a project so that its performance can be measured. (Partially meets.) EM's policy requires that the scope be defined for a segment—typically a 5- to 10-year contract—at the beginning of the work. 78 However, EM's policy also states that the segment's scope may be reduced to free up funding to cover risks. When risks occur and the scope is reduced, the segment's performance may not be accurately and fully measured.
- Developing a cost estimate using GAO best practices. (Partially meets.) EM's policy requires that EM follow our best practices for cost estimating prior to starting the execution of a segment. However, once the contractor begins executing the segment, the policy does not require EM to follow our best practices, even when independent cost estimates are developed during a baseline change process.
- Developing and maintaining an integrated master schedule using GAO best practices. 79 (Minimally meets.) EM's policy requires that the contract specify the schedule for the segment, which could be an input to an overall integrated master schedule for that segment. The policy does not require that an integrated master schedule be developed and maintained in accordance with GAO best practices.

⁷⁷We scored EM's policy for each of the project management leading practices on a 5-point scale, from "fully met" to "did not meet." If the score for each leading practice was "fully met" or "substantially met," we concluded that EM's policy followed the leading practice. In contrast, if the score was "partially met," "minimally met," or "not met," we concluded that EM's policy did not follow the leading practice.

⁷⁸Under the 2017 cleanup policy, EM refers to contracts as "segments" that last approximately 5 to 10 years and may include both capital asset projects and operations activities.

⁷⁹An integrated master schedule for a project is a document that integrates the planned work, the resources necessary to accomplish that work, and the associated budget. An integrated master schedule includes the entire required scope of effort performed by both the government and the contractor from start to finish.

- Conducting risk assessments throughout the life cycle of the project; prioritizing risks in a risk register; developing risk mitigation strategies; and determining the appropriate amount of contingency.⁸⁰ (Minimally meets.) EM's policy does not require a risk management plan for projects. In addition, the policy states that EM will not fund contingency to cover risks that may occur for operations activities.
- Capturing lessons learned throughout the continuum of a project in a database and disseminating them among projects. (Partially meets.) EM's policy requires the EM Deputy Assistant Secretary for Acquisition and Project Management to collect and disseminate lessons learned, but the policy does not specify that this process should be done throughout the continuum of a project or that lessons learned should be disseminated among operations activities.
- Developing a root cause analysis and corrective action plan to identify and address the underlying causes of cost overruns, schedule delays, and performance shortcomings when a cost or schedule overrun occurs. (Does not meet.) The policy does not contain any information on the steps that EM will take, such as developing a root cause analysis and corrective action plan, once management becomes aware that a cost or schedule overrun is probable for an operations activity.
- Conducting a variety of independent reviews throughout the life
 of a project, including at key decision points, and on multiple
 aspects of the project, such as the mission need, cost, earnedvalue management system, and baseline review. (Partially meets.)
 EM's policy requires reviews of segments conducted or organized by
 EM's Office of Project Management. However, there are no
 requirements for any independent reviews conducted by DOE offices
 or other entities outside EM.
- Establishing project-reporting systems/databases to provide a clear picture of project performance to management and to keep the contractor accountable. (Partially meets.) EM's policy established a requirement that performance information be reported in the Integrated Planning, Accountability, and Budgeting System

⁸⁰Contingency is defined in DOE's Order 413.3B as the portion of the project budget that is available for risk uncertainty within the project scope and is included in the total project cost. It is held by the federal government outside the scope of the contract.

database for each operations activity.⁸¹ However, EM's policy does not address how this performance information will provide a clear picture of performance and how it will be used to keep the contractor accountable.

Our findings on the inclusion of project management leading practices in EM's 2017 cleanup policy are consistent with concerns raised by DOE's Project Management Risk Committee. According to meeting minutes from December 2015, the committee expressed concerns that EM's proposed cleanup policy (adopted in July 2017) appeared to run counter to the Secretary's initiative to apply best practices to oversight of project management. In committee meeting minutes from November 2015, the committee expressed concern with the level of rigor that would be applied to independent cost analysis, project reviews, general oversight, and risk mitigation under the new cleanup policy. According to PMI, effective project management is key to implementing an organization's strategy, and has a dramatic impact on the bottom line; organizations that invest in proven project management practices—such as these selected leading practices—continue to experience greater success than their underperforming counterparts. 82

In addition, under federal standards for internal control, management periodically reviews policies, procedures, and related control activities for continued relevance and effectiveness in achieving the entity's objectives or addressing related risks. ⁸³ Until EM reviews and revises its policy to include project management leading practices related to scope, cost, and schedule performance, and independent reviews, EM's operations activities are at risk of scope creep or uncontrolled changes to scope, exceeding their initial budget and schedule, and failing to meet their goals.

⁸¹As described later in this report, we found problems with the information reported in this database, such as EM's earned value management systems, performance metrics, and milestones, which do not provide a clear picture of EM's overall performance.

⁸²PMI, *PMI's Pulse of the Profession: Success in Disruptive Times: Expanding the Value Delivery Landscape to Address the High Cost of Low Performance* (Newtown Square, PA: 2018).

⁸³GAO-14-704G.

EM's Performance Measures for Operations Activities Do Not Provide a Clear Picture of Overall Performance EM uses three tools to measure the overall performance of operations activities, but these tools do not provide a clear picture of overall performance. These tools are earned value management, performance metrics, and milestones, according to EM documentation and officials. However, EM has not followed best practices for its contractors' EVM systems; EM's performance metrics do not link performance to cost; and EM postpones milestones when they are at risk of missing them and does not consistently track or report those milestone changes over time. Figure 6 summarizes our findings on these three performance measures and how they affect EM's ability to effectively manage the cleanup effort.

Figure 6: Summary of Findings on EM's Three Performance Measures

Accurately measures Performance measure **Findings** EM's performance Earned value X EVM systems used by contractors management (EVM) systems covering operations activities are not comprehensive X EVM systems do not provide reliable data on performance X EVM systems do not support Not clear decision making by senior EM headquarters management X Much of the cleanup work is categorized in a way that limits the usefulness of the EVM data Program-wide performance metrics X Not connected to cost so difficult to determine whether EM received good value from the contractor Not clear Cleanup milestones X Milestones regularly re-negotiated and changes not tracked X Reasons for changes to milestones are not recorded Not clear EM = Department of Energy's Office of Environmental Management

Source: GAO analysis of Department of Energy information. | GAO-19-223

EM Relies on Three Tools to Measure Performance of Its Operations Activities

To measure the overall performance of its operations activities, EM relies primarily on EVM data, supplemented by program-wide performance metrics and cleanup milestones, according to EM documentation and officials. ⁸⁴ EVM is a management tool used to measure the value of work accomplished in a given period and compare it with the planned value of work scheduled for the same period and with the actual cost of the work accomplished. EVM data can alert project managers to potential problems sooner than expenditures alone can. The use of EVM as a management tool is considered a best practice for conducting cost and schedule performance analysis for projects. ⁸⁵

Example of using earned value management to measure performance

Assume, for example, that a contract requires that 40 gallons of radioactive liquid waste be processed in 4 weeks at a total cost of \$4 million. Based on the contract provisions, the contractor plans to process 10 gallons every week at a cost of \$1 million.

After 3 weeks of work, however, the contractor has spent \$2 million but has only processed 10 gallons of waste. Using earned value analysis one can quickly assess that the project is in trouble because it is over budget and behind schedule. Specifically, the contractor has only completed 25 percent of the work in 3 weeks, but has spent double the projected cost per 10 gallons. Given the current pace of work, EVM analysis would predict that the project will cost the contractor \$8 million (\$2 million to process every 10 gallons of waste), and the 40 gallons of waste will take a total of 12 weeks to be processed (3 weeks to process every 10 gallons of waste).

Source: GAO example based on GAO's *Cost Estimating and Assessment Guide* (GAO-09-3SP). | GAO-19-223

EM's 2017 cleanup policy requires that contractors use an EVM system or an approved alternative for monitoring and controlling work at the contract level. We reviewed all 20 EM contracts covering operations activities and found that EM requires its contractors to maintain EVM systems for 17 of all 20 contracts. EM paid contractors for maintaining these systems and providing EVM reports to EM. For example, EM has paid one contractor \$1 million annually to maintain its EVM system, and EM has paid contractors anywhere from \$10,000 to \$235,000 annually to receive their EVM reports, according to EM responses to our information request. EVM

EVM by itself may not be sufficient to measure the progress of operations activities, according to EM's 2012 operations activities protocol. The second tool EM uses to measure performance is performance metrics. EM developed 17 program-wide performance metrics for its cleanup work. The goal of these metrics is to measure progress toward completing the scope of work for the contract and the entire life of an operations activity. EM headquarters collects information from the sites monthly to measure how each activity has performed against a goal set at

⁸⁴EM's 2012 operations activities protocol stated that EM uses these three performance measures. The 2017 cleanup policy does not state as clearly that EM uses these three performance measures, but EM officials confirmed that they still use them to measure performance of cleanup work.

⁸⁵GAO-09-3SP.

⁸⁶EM has 21 contracts covering its operations activities, but one is a fixed price contract, for which EVM does not apply.

⁸⁷We did not receive information on how much EM pays the contractor to maintain or report on an EVM system for 17 contracts. For most of these contracts, EM explained that the costs for maintaining the EVM system cannot be separated because they are part of a larger account that also includes other management activities.

the beginning of each year. Examples of EM's performance metrics include

- the number of cleanup sites being eliminated,
- · the cubic meters of transuranic waste being disposed of,
- the number of containers of high-level waste packaged for final disposition, and
- the number of closed radioactive liquid waste tanks.

The EM cleanup sites set targets for these metrics annually. According to EM officials, many operations activities have one or more of these performance metrics associated with them, but some do not. Appendix II contains the full list of EM's performance metrics.

The third tool EM uses to measure performance are cleanup milestones. Cleanup milestones represent deadlines for various cleanup-related activities derived from agreements DOE enters into with its regulators, including the Environmental Protection Agency and states. 88 There are many different types of milestones, including enforceable and planning milestones. Generally, an enforceable milestone has a fixed, mandatory due date that is subject to the availability of appropriated funds while a planning milestone is not enforceable and usually represents a placeholder for shorter term work.

EM collects program-wide performance information from the three performance measures tools in a centralized database known as the Integrated Planning, Accountability, and Budgeting System. ⁸⁹ These performance data are used by EM to manage its program and to provide information to DOE management, Congress, and other stakeholders. According to DOE's Office of Inspector General and EM officials, this database was developed as a program management tool to provide information to

 EM headquarters officials, to ensure effective overall program performance;

⁸⁸EM also uses its commitment to meet site milestones as justification to request annual cleanup funding from Congress.

⁸⁹The purpose of this database is to provide information on (1) changes to the life-cycle scope, cost, and schedule; and (2) performance data such as earned value, performance metrics, and milestones to EM headquarters.

- DOE's Chief Financial Officer, for inclusion in DOE-wide reports;
- Congress and taxpayers, to identify the remaining environmental cleanup liability and to provide transparency regarding contractor performance; and
- stakeholders, to make sure the work reported is accurate, timely, complete, and in accordance with agreements. 90

EM Has Not Ensured That EVM Systems Are Comprehensive, Provide Reliable Data, or Are Used by Leadership for Decision-Making

EM Has Not Followed Best Practices for Its Contractors' EVM Systems EM relies on contractors' EVM systems to measure the performance of its contractors' operations activities, but EM has not followed (i.e., has not met, has minimally met, or has partially met) best practices to ensure that these systems are (1) comprehensive, (2) provide reliable data, and (3) are used by EM leadership for decision-making—which are the three characteristics of a reliable EVM system. Moreover, EM has allowed the contractors to categorize a large portion of their work in a way that limits the usefulness of the EVM data.

Our analysis of EM contractors' EVM systems for operations activities found that EM has not followed (i.e., has not met, has minimally met, or has partially met) best practices, as discussed below. As a result, EM has not ensured that these systems are: (1) comprehensive, (2) provide reliable data, and (3) used by EM leadership for decision-making—which are the three characteristics of a reliable EVM system. (See app. III for more specific information on EM's performance on each best practice considered and app. IV for information on how each contract followed each best practice.)

 Comprehensive: Best practices to ensure EVM systems are comprehensive are: (1) requiring the contractor's EVM systems be certified to meet guidelines established by the Earned Value Management Systems EIA-748-D Intent Guide;⁹¹ (2) conducting an

⁹⁰DOE, Audit Report: Integrated Planning, Accountability, and Budgeting System – Information System, DOE/IG-0509 (Washington, D.C.: June 2001).

⁹¹The Earned Value Management Systems EIA-748-D Intent Guide was created in August 2018 for organizations to be able to evaluate the quality of an EVM system in order to determine the extent to which the cost, schedule, and technical performance data can be relied on for program management purposes. These guidelines are best practices that provided a scalable approach to using EVM for any contract type, contract size, and duration. They consist of 32 guidelines in five categories: (1) organization; (2) planning, scheduling, and budgeting; (3) accounting considerations; (4) analysis and management reports; and (5) revisions and data maintenance.

integrated baseline review⁹² to ensure that all work is accurately captured in the performance measurement baseline; and (3) performing regular surveillance to ensure the contractors continue to maintain their EVM systems in a way to meet the EIA-748-D guidelines.⁹³ We found that 17 out of 20 contractors' EVM systems were certified to be compliant with the EIA-748-D guidelines, but of these 17, 4 contractors had self-certified their EVM systems. However, only about half of the EVM systems met the best practices for conducting integrated baseline reviews and performing ongoing surveillance. Among those, many of the reviews were not rigorous enough to ensure that the performance measurement baseline captured all of the work. In November 2017, EM issued a standard operating policy and procedure, which suggests that EVM systems be surveilled regularly. 94 However, we discovered that EM officials were not performing thorough surveillance reviews to ensure that EVM systems were in alignment with the EIA-748-D guidelines and that the data being reported by the EVM systems were reliable.95

Provide reliable data: Best practices to ensure that the contractors' EVM systems provide reliable data are (1) the EVM data do not contain any anomalies and (2) estimates at completion⁹⁶— the expected total cost of completing all work based on the contractor's

⁹²To rely on EVM data, an integrated baseline review must be conducted to ensure that the performance measurement baseline accurately captures all the work to be accomplished. The purposes of the integrated baseline review are to verify as early as possible whether the performance measurement baseline is realistic and to ensure that the contractor and government (or agency) mutually understand program scope, schedule, and risks. OMB requires the government to conduct an integrated baseline review for all contracts in which EVM is required.

⁹³To ensure that EVM systems are comprehensive, EM must also follow the best practice of ensuring that the schedule reflects the work breakdown structure, the logical sequencing of activities, and the necessary resources. We did not evaluate this best practice because we examined the use of EVM by contractors at a higher program level and did not conduct in-depth analysis of each contractor's EVM system.

⁹⁴Standard Operating Policy and Procedure 95.

⁹⁵OMB states that full implementation of EVM includes performing periodic system surveillance reviews to ensure that the EVM system continues to meet the American National Standards Institute (ANSI) guidelines. Periodic surveillance therefore subjects contractors' EVM systems to ongoing government oversight.

⁹⁶According to PMI, the estimate at completion is calculated by adding the actual cost to date and the estimate to complete the remaining work.

performance to date—are realistic. 97 The EVM data for contracts covering operations activities contained numerous, unexplained anomalies in all the months we reviewed, including missing or negative values for some of the completed work to date. Negative values should occur rarely, if ever, in EVM reporting because they imply the undoing of previously scheduled or performed work.98 In addition, we found problems with the estimate at completion listed in all 20 contractors' EVM systems. More specifically, we found (1) many instances where the actual costs exceeded the estimates at completion even though there was still a lot of work remaining; (2) several occasions where the estimates at completion were less than half of the original budget at the beginning of the project; and (3) several contractors reported estimates at completion of zero dollars when their original budgets were for hundreds of millions of dollars. 99 These problems indicated that the EVM systems were not being updated in a timely manner or were not well monitored since the estimate at completion values were too optimistic and highly unlikely.

• Used by EM leadership for decision-making. Best practices to ensure that the data from the contractors' EVM systems are used by EM leadership for decision-making are: (1) reviewing EVM data, including cost and schedule variances, on a regular basis; (2) ensuring that EM management use EVM data to develop corrective action plans; and (3) ensuring that the performance measurement baseline is updated to reflect changes. 100 We reviewed monthly reports EM sites present to EM headquarters management for review. We found that none of the sites adequately reported EVM variances to EM headquarters management; they were all missing some EVM information such as trend data or the estimate at completion. In

⁹⁷To ensure that EVM systems provide reliable data, EM must also follow the best practice of ensuring that the EVM data are consistent among various reporting formats. We did not evaluate this best practice because we examined the use of EVM by contractors at a higher program level and did not conduct in-depth analysis of each contractor's EVM system.

⁹⁸While a negative value may occasionally occur as a result of retroactive accounting adjustments, this practice should not be the norm.

⁹⁹Many of these problems with the estimates at completion were likely caused by the anomalies we found in the EVM data or were due to work changes that had not yet been incorporated into the baseline data in a timely manner.

¹⁰⁰The performance measurement baseline typically includes the planned scope, cost, and schedule. It is used in EVM to detect deviations from the plan and to give insight into problems and potential impacts.

addition, many of the sites' monthly reports did not include corrective action plans for addressing variances, if any, between planned and actual performance. We also reviewed monthly reports that the EM Office of Project Management started to present to EM headquarters senior leadership in October 2017, and found that these reports included most of the EVM indicators for all 15 contracts on which EM Office of Project Management reported. However, EM Office of Project Management officials stated that they have only started suggesting corrective action to EM headquarters senior leadership since early 2018; it is too soon to tell how EM headquarters senior leadership is using this information to determine which contracts need the most attention and which corrective actions management will develop and take. Moreover, this monthly report uses unreliable EVM data, as we found in the prior characteristic. Finally, regarding the third best practice. EM provided evidence that 17 out of 20 contractors had a formal process in place for updating the budget baseline. However, the extent to which contractors followed their processes was guestionable given the problems we found with the estimates at completion, as discussed in the prior characteristic.

Even though EM requires most of its contractors for operations activities to maintain EVM systems and pays them for doing so, EM's 2017 policy generally does not require that EVM systems be maintained and used in a way that follow EVM best practices. ¹⁰¹ Until EM updates its cleanup policy to require that EVM systems be maintained and used in a way that follow EVM best practices, EM leadership may not have access to reliable performance data to make informed decisions in managing its cleanup work and to provide to Congress and other stakeholders on billions of dollars' worth of cleanup work every year.

Much of the Cleanup Work Is Categorized in a Way That Limits the Usefulness of the EVM Data

Compounding the limitations with the EVM systems currently in place, EM has categorized a large portion of its work in a way that limits the usefulness of the EVM data. Specifically, a sizable amount of the work is categorized as level of effort for all 14 contracts for which we could identify the percentage of the level-of-effort work (in dollars). Work that is categorized as level of effort does not have defined deliverables or physical products. Progress for level-of-effort work is measured by the passage of time, but is not measured against a scheduled amount, so no

¹⁰¹As noted earlier, a standard operating policy and procedure issued in November 2017 requires that EVM systems be surveilled regularly.

¹⁰²We could only identify this information for 14 out of the 20 contracts covering operations activities.

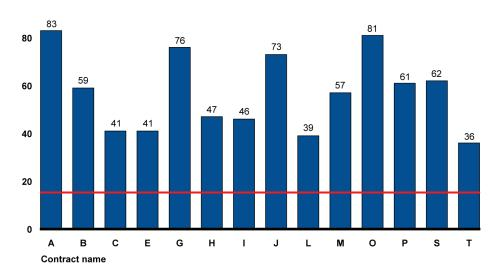
schedule variance occurs. ¹⁰³ The effectiveness of EVM systems, which are designed to measure performance against cost and schedule targets, will be limited if there is a high amount of level-of-effort work, according to our best practices. ¹⁰⁴ Thus, according to best practices, categorizing work as level of effort should be minimized to the extent possible if EVM is being used to measure performance, and contracts with level-of-effort work over 15 percent should be subject to additional scrutiny. ¹⁰⁵ As shown in figure 7 below, the range for EM's contracts on operations activities is between 36 and 83 percent. (We used letters for each contract, rather than identifying the site or contractor).

Figure 7: Percentage of Level-of-Effort Work—That Cannot Be Measured Discretely—for 14 Contracts Covering Operations Activities

Percentage of level-of-effort work contained in contract

ercentage of level-of-effort work contained

100



Contracts with level-of-effort work over 15 percent require additional scrutiny according to the GAO Cost Estimating and Assessment Guide (GAO-09-3SP).

Source: GAO analysis of Department of Energy data. | GAO-19-223

Notes: We could only identify the percentage of level-of-effort work (in dollars) from 14 out of 20 contracts analyzed covering operations activities.

¹⁰³However, cost variances may occur if actual costs are higher than planned. GAO-09-3SP.

¹⁰⁴This happens because whatever the cost, the work scheduled to be done will always equal the amount of earned value. Therefore, level-of-effort work may only reflect a cost variance and never a schedule variance.

¹⁰⁵GAO-09-3SP.

We used letters to identify individual contracts, rather than identifying the site or contractor. We could not identify the dollar amount of level-of-effort work for contracts D, F, N, Q, R, and U, based on the information we received. We did not evaluate contract K because it is a fixed price contract.

According to EM officials, at least half of the level-of-effort work conducted under the cleanup contracts consists of recurring activities necessary to maintain the sites, which EM refers to as "minimum safety" work. According to EM officials, examples of such work include physical security, health and radiation protection and services, or critical facility and infrastructure maintenance for safe conditions. These officials said that minimum safety work makes up 30 to 60 percent of individual sites' budgets, for a total of at least \$2.7 billion, or 42 percent, of EM's \$6.4 billion fiscal year 2018 budget. The Assistant Secretary for EM noted in September 2018 that much of DOE's environmental cost liability has to do with the management of the minimum safety work. The Assistant Secretary also noted that significant potential cost savings could result from reducing minimum safety work and planned to start an initiative in fiscal year 2019 to examine how EM can reduce this work.

EM officials agreed that some of the contractor's work currently categorized as level of effort could in fact be measured discretely. According to an ANSI guideline, only work not measurable or for which measurement is impractical may be categorized as level of effort. 106 EM officials we interviewed stated that EM relies on its contractors to categorize work as discrete or as level of effort, and EM approves these decisions during the integrated baseline review. According to EM officials, there is no EM policy or guidance on what circumstances justify categorizing work as level of effort. Federal standards for internal controls state that management should design control activities to achieve objectives and respond to risks, such as by clearly documenting internal control in management directives, administrative policies, or operating manuals. 107 Until EM develops a policy that ensures that work is categorized as level of effort only in appropriate, specified circumstances, such as when work is not measurable or when measurement is impractical, it may not have reliable performance data to help it achieve its objective of reducing risks and costs associated with billions of dollars' worth of cleanup work every year.

¹⁰⁶ANSI/EIA 748 32 Industry Guidelines (American National Standards Institute (ANSI)/Electronic Industries Alliance (EIA) Standard, Earned Value Management Systems, ANSI/EIA-748-B-2007, approved July 9, 2007.

¹⁰⁷GAO-14-704G.

Performance Metrics and Milestones for EM Cleanup Work Do Not Provide a Clear Picture of Performance

We found that EM's 17 performance metrics for its cleanup work measure the scope of work accomplished in a specific year but do not link that work to the cost of completing it. For example, EM reported in the Integrated Planning, Accountability, and Budgeting System database eliminating 72,000 gallons of radioactive liquid waste out of a target of 342,000 gallons for fiscal year 2017 at the Savannah River Site, and disposing of 1,734 cubic meters of low-level waste out of a target of 360 cubic meters at the Idaho site. However, in neither case did EM indicate how much that work cost to accomplish. According to officials from DOE's Office of Project Management, the scope of work accomplished is not a good indicator of performance by itself because it does not allow the project manager to know whether EM received good value from the contractor. In contrast, EVM systems allow managers to measure the value of work accomplished in a given period. As discussed above, EM collects EVM data, but EM's performance metrics do not link to the EVM data. According to federal standards for internal control, management should use quality information to achieve an entity's objectives and the quality information must be complete, among other things. 108 In EM's case, its objective, as stated in its mission, includes completing its cleanup work in a way that reduces associated risks and costs. By integrating reliable EVM data into EM's performance metrics for operations activities, EM could provide a clearer picture of performance and better indicate whether EM is achieving its objective of reducing risks and costs.

With regard to cleanup milestones, we found in February 2019 that EM has hundreds of milestones, but the exact number cannot be determined because of inconsistencies in tracking and defining milestones between sites and EM headquarters, and sites have the discretion to send updated milestone data to EM headquarters when they choose. ¹⁰⁹ As a result, some sites track milestones differently than EM headquarters does. We also found that EM does not consistently define or track met, missed, or postponed cleanup-related milestones at selected sites, and EM's milestone reporting to Congress is inconsistent. EM sites renegotiate milestone dates with their regulators before they are missed, and EM does not track the history of these changes. This is because once milestones are changed, sites are not required to maintain or track the original milestone dates. As a result, the new milestones become the new

¹⁰⁸GAO-14-704G.

¹⁰⁹GAO-19-207.

agreed-upon time frame, essentially resetting the deadline. Further, in its report to Congress on enforceable milestones' status. EM reports the most recently renegotiated milestone dates with no indication of whether or how often those milestones have been missed or postponed. Thus, the EM program is unable to use milestone data to provide a clear, reliable picture of its performance. Furthermore, EM officials at headquarters and selected sites said they had not conducted root cause analyses on missed or postponed milestones. Thus, EM cannot address systemic problems and consider them when renegotiating milestones with regulators. In addition, without such analysis, EM and its cleanup regulators lack information to set more realistic and achievable milestones. As a result, future milestones are likely to continue to be pushed back, further delaying the cleanup work and likely increasing cleanup costs. In this same report, we recommended, among other things, that EM should establish a standard definition of milestones across the cleanup sites, track changes to the milestones, report annually to Congress on the status of its milestones, and conduct root cause analyses of performance shortcomings that lead to missed or postponed milestones.

Conclusions

DOE's EM program has the challenging mission of safely cleaning up radioactive waste, spent nuclear fuel, and environmental contamination from 50 years of federal nuclear weapons production and energy research, while working to reduce associated risks and costs within the established regulatory framework. Since its mission began in 1989, EM has spent more than \$164 billion on its cleanup work, and it faces future cleanup costs of more than \$377 billion—the federal government's single largest environmental liability.

To improve management of projects undertaken within the department, including EM, DOE established its Office of Project Management and strengthened project management requirements in Order 413.3B for managing capital asset projects. However, since 2009, when EM created a new category of cleanup work called operations activities, EM has opted not to apply DOE's project management requirements to almost 80 percent of its cleanup work. From fiscal years 2011 to 2018, EM's environmental liability increased by about \$214 billion. DOE's Office of Project Management officials have raised concerns about how EM classifies this work. Until EM works together with DOE's Office of Project management (1) to establish requirements for classifying cleanup work as capital asset projects or operations activities and (2) to assess EM's ongoing operations activities to determine if they should be reclassified as capital asset projects based on the newly established requirements, the

department may incur more project management risk of cost increases and schedule delays than it should for hundreds of billions of dollars of remaining work.

In July 2017, EM released a new cleanup policy containing requirements for managing its program and its operations activities, but this policy does not follow most of the selected program and project management leading practices we identified related to management of scope, cost, and schedule performance, and independent review of performance. Until EM reviews and revises its cleanup policy to include program and project management leading practices related to scope, cost, schedule performance, and independent reviews, the EM program is at risk of uncontrolled changes to scope, exceeding its cost estimates and schedule, failing to meet its goals, and increasing DOE's environmental liabilities.

The new Assistant Secretary for the Office of Environmental Management has acknowledged the importance of improving EM's performance in addressing the department's large and growing environmental liabilities. However, the three tools that EM uses to measure its overall program performance and contractors' performance on operations activities earned value management, performance metrics, and cleanup milestones—do not provide a clear, reliable picture of performance for EM leadership, Congress, and other stakeholders. In particular, EM's EVM systems for operations activities are not comprehensive, do not provide reliable data, and are not used by EM leadership to measure overall performance of the EM program. Furthermore, a large portion of the work performed by contractors is categorized as level of effort, limiting the usefulness of the EVM data. In addition, EM's performance metrics are not linked to the costs of the work performed. Until EM updates its cleanup policy to require that EVM systems be maintained and used in a way that follows EVM best practices, EM leadership may not have access to reliable performance data to make informed decisions in managing its cleanup work and to provide to Congress and other stakeholders on billions of dollars' worth of cleanup work every year. Moreover, until EM develops a policy that ensures that work is categorized as level of effort only in appropriate, specified circumstances, such as when work is not measurable or when measurement is impractical, it may not have reliable performance data to help it achieve its objective of reducing risks and costs associated with billions of dollars' worth of cleanup work every year. Finally, by integrating reliable EVM data into EM's performance metrics for operations activities, EM could provide a clearer picture of performance and better indicate whether EM is achieving its objective of reducing risks and costs.

Recommendations for Executive Action

We are making the following seven recommendations to DOE:

- The Secretary of Energy should direct the Director of the Office of Project Management and the Assistant Secretary of the Office of Environmental Management to work together to establish requirements for classifying cleanup work as capital asset projects or operations activities. (Recommendation 1)
- The Secretary of Energy should direct the Director of the Office of Project Management and the Assistant Secretary of the Office of Environmental Management to work together to asses EM's ongoing operations activities to determine if they should be reclassified as capital asset projects based on the newly established requirements. (Recommendation 2)
- The Secretary of Energy should direct the Assistant Secretary of the Office of Environmental Management to review and revise EM's 2017 cleanup policy to include program management leading practices related to scope, cost, schedule performance, and independent reviews. (Recommendation 3)
- The Secretary of Energy should direct the Assistant Secretary of the Office of Environmental Management to review and revise EM's 2017 cleanup policy to include project management leading practices related to scope, cost, schedule performance, and independent reviews. (Recommendation 4)
- The Secretary of Energy should direct the Assistant Secretary of the Office of Environmental Management to update its cleanup policy to require that EVM systems be maintained and used in a way that follows EVM best practices. (Recommendation 5)
- The Secretary of Energy should direct the Assistant Secretary of the Office of Environmental Management to develop a policy to ensure that work is categorized as level of effort only in appropriate, specified circumstances, such as when work is not measurable or when measurement is impractical. (Recommendation 6)
- The Secretary of Energy should direct the Assistant Secretary of the Office of Environmental Management to integrate EVM data into EM's performance metrics for operations activities. (Recommendation 7)

Agency Comments and Our Evaluation

We provided DOE with a draft of this report for its review and comment. In its written comments, reproduced in appendix V, DOE generally agreed with the findings in the report and its recommendations and described

actions that it intends to take in response to our recommendations. More specifically, of the seven recommendations, DOE concurred with four and partially concurred with three.

DOE partially concurred with our recommendations that the Director of the Office of Project Management and the Assistant Secretary for the Office of Environmental Management (EM) work together to (1) establish requirements for classifying cleanup work as capital asset projects or operations activities, and (2) assess EM's ongoing operations activities to determine if they should be reclassified as capital asset projects based on the newly established requirements. DOE stated that the department commits (1) to reviewing its methodology for categorizing work and revising it, as appropriate, as well as (2) to determining the appropriate application of any revisions to the work classification methodology to new and existing work. DOE also stated that the Assistant Secretary for EM is ultimately responsible for the proper classification of work and will consult with the Office of Project Management. We appreciate DOE's commitment to addressing these two recommendations. As we stated in our report, in July 2015, the Secretary of Energy gave DOE's Office of Project Management responsibility to serve as DOE's enterprise project management organization. As such, DOE states that this office is responsible for providing leadership and assistance in developing and implementing DOE-wide policies, procedures, programs, and management systems pertaining to project management, as well as for independently monitoring, assessing, and reporting on project execution performance. Officials from this office are experts in project management, especially as it relates to capital asset projects. Given (1) the high-risk posed by EM's cleanup work and the high environmental liability, which may continue to grow; (2) the difference in the stringency of requirements between managing and overseeing operations activities and capital asset projects; and (3) the concerns raised by DOE top project management experts that some current operations activities should be classified as capital asset projects, we encourage the Secretary to direct EM not only to consult with DOE's Office of Project Management but to take advantage of the office's role and expertise and direct EM to work with this office to come to an agreement about proper classification requirements and classification of current and future cleanup work. It is in DOE's interest to ensure its cleanup work is classified and managed appropriately, regardless of which office is ultimately responsible for the proper classification of work.

DOE concurred with our recommendations to review and revise EM's 2017 cleanup policy to include program and project management leading practices related to scope, cost, schedule performance, and independent reviews and to require that EVM systems be maintained and used in a way that follows EVM best practices. DOE also concurred with our recommendation to develop a policy to ensure that work is categorized as level of effort only in appropriate, specified circumstances, such as when work is not measurable or when measurement is impractical. DOE also partially concurred with our recommendation to integrate EVM data into EM's performance metrics for operations activities. For all these recommendations, DOE stated that EM is already in the process of reviewing the EM cleanup policy for necessary updates, revisions, and modifications. DOE further stated that EM will consider and incorporate changes relative to these recommendations, as appropriate, during this process, and EM will also consider any necessary changes to related guidance or policies and procedures.

DOE also provided technical comments, which we incorporated in our report as appropriate.

As agreed with your offices, unless you publicly announce the contents of this report earlier, we plan no further distribution until 14 days from the report date. At that time, we will send copies to the appropriate congressional committees, the Secretary of Energy, and other interested parties. In addition, the report will be available at no charge on the GAO website at http://www.gao.gov.

If you or your staff have any questions about this report, please contact me at (202) 512-3841 or trimbled@gao.gov. Contact points for our Offices of Congressional Relations and Public Affairs may be found on the last page of this report. GAO staff who made significant contributions to this report are listed in appendix VI.

David C. Trimble

Director, Natural Resources and Environment

Dard C Tumble

List of Requesters

The Honorable Frank Pallone, Jr.
Chairman
The Honorable Greg Walden
Republican Leader
Committee on Energy and Commerce
House of Representatives

The Honorable Bobby L. Rush Chairman The Honorable Fred Upton Republican Leader Subcommittee on Energy Committee on Energy and Commerce House of Representatives

The Honorable Paul D. Tonko
Chairman
The Honorable John Shimkus
Republican Leader
Subcommittee on Environment and Climate Change
Committee on Energy and Commerce
House of Representatives

The Honorable Diana DeGette
Chair
Subcommittee on Oversight and Investigations
Committee on Energy and Commerce
House of Representatives

Appendix I: Objectives, Scope, and Methodology

Our report examined: (1) how the EM program manages its cleanup work, (2) the extent to which EM's cleanup policy follows selected program and project management leading practices, and (3) how EM measures the overall performance of its operations activities.

To examine how the EM program manages its cleanup work, we reviewed various DOE documents, including DOE's Order 413.3B, EM's 2012 operations activities protocol, EM's 2017 cleanup policy, standard operating policies and procedures associated with this cleanup policy, EM's mission and functions document, EM's draft 45-day review documentation, meeting minutes from the Project Management Risk Committee, draft appendix to Order 413.3B developed by DOE's Office of Project Management, and documents received from cleanup sites. We also interviewed DOE officials from the Office of Project Management and members of the Project Management Risk Committee, and EM officials from headquarters, such as the Associate Principal Deputy Assistant Secretary for Field Operations, the Deputy Assistant Secretary for Acquisition and Project Management, officials from EM's Office of Project Management, Office of Budget and Planning, Office of Program Planning, officials in charge of managing the Integrated Planning, Accountability, and Budgeting System database that collects monthly performance information from the sites, and officials from 5 of EM's 16 cleanup sites. (We contacted all sites and interviewed 5 sites over the phone that responded to our request for an interview.) We then decided to conduct site visits. We visited two of these sites—Savannah River and Idaho because they are among the sites with the highest number of operations activities and the most diverse types of and highest-cost cleanup work remaining. Our findings from these 5 sites are not generalizable to all EM sites, but they help explain the delineation of roles between the site managers and EM headquarters in managing and classifying cleanup work. We also attended an EM internal training session in which EM headquarters officials introduced the 2017 cleanup policy to officials at the Hanford site and attended EM cleanup public conferences. Moreover, we reviewed the role of DOE's Office of Project Management in EM's cleanup work. More specifically, we examined whether this office played a role in the development of EM's 2017 cleanup policy and classification of EM's cleanup work, consistent with its designation as DOE's enterprise

¹We interviewed EM officials from the following sites: Idaho, Los Alamos, Oak Ridge, Office of River Protection at Hanford, and Savannah River.

project management organization.² To assess the reliability of EM's fiscal year 2019 budget data, we requested information about EM's Financial Integration System module of the Integrated Planning, Accountability, and Budgeting System database, from which these data were provided. Based on the responses from officials in charge of this database, we determined the data to be sufficiently reliable for our purposes.

To examine the extent to which EM's cleanup policy follows selected program and project management leading practices, we selected two sets of criteria for program and project management leading practices using leading practices from the Project Management Institute, which are generally recognized as the top leading practices for program and project management.3 To select program management leading practices, we first reviewed the Project Management Institute's *The Standard for Program* Management—Third Edition (2013).4 We identified 9 program management leading practices based on PMI's standards related to a program's management of scope, cost, schedule performance, and independent review of performance. To select project management leading practices, we first identified 12 project management leading practices listed in DOE's Order 413.3B related to a project's management of scope, cost, schedule performance, and independent review of performance. 5 We then compared these 12 project management leading practices to PMI's A Guide to the Project Management Body of Knowledge-Fifth Edition, which includes PMI's standards for project management, to make sure these leading practices align with PMI's

²According to PMI, an enterprise project management organization operates as the highest-level project management organization within an entity. It is responsible, among other things, for (1) aligning project and program work to the entity's strategy; (2) establishing and ensuring appropriate enterprise project, program, and portfolio governance; and (3) managing multiple stakeholders and ensuring continuous communication within an entity.

³PMI is a not-for-profit organization that has established standards for program and project management that are generally recognized as leading practices for most programs and projects.

⁴PMI, *The Standard for Program Management*®, Third Edition (Newtown Square, PA: 2013). We used the third edition because that was the most recent edition at the time we selected program management leading practices. PMI's most recent program management standards are listed in *The Standard for Program Management*®, Fourth Edition (Newtown Square, PA: 2018). PMI officials agreed that the criteria we selected are consistent with program management practices set forth in the Fourth Edition.

⁵We selected leading practices listed in DOE's Order 413.3B because EM's 2012 operations activities protocol, EM's 2017 cleanup policy, and EM officials stated that EM uses the project management principles included in this order for operations activities.

standards for project management. To select these leading practices, (1) two GAO analysts separately examined the PMI and DOE documentation, then, (2) a GAO specialist independent of the team producing this report reviewed the leading practices we selected. All three GAO staff agreed on these selected leading practices. To validate our selection of program and project management leading practices, we shared these selected leading practices with PMI representatives and incorporated their feedback, as appropriate. PMI representatives agreed with the program and project management leading practices that we selected.

We then compared EM's 2017 cleanup policy and the 11 associated standard operating policies and procedures developed by EM by the time of our analysis (by May 2018) with the 9 program management and 12 project management leading practices we selected. We included these standard operating policies and procedures in our analysis because EM officials stated that EM intentionally wrote this policy at a high level because EM planned to develop standard operating policies and procedures that would establish more detailed steps to implement the policy. We analyzed the extent to which the policy and the 11 standard operating policies and procedures follow these leading practices. We also interviewed EM headquarters and site officials to learn more about the 2017 cleanup policy. We used a 5-point scoring system to determine the extent to which EM's cleanup policy follows selected program and project management leading practices. We used the following 5-point scoring system: "fully met" means that complete evidence was provided that satisfied the leading practice; "substantially met" means that evidence was provided that satisfied a large portion of the leading practice; "partially met" means that evidence was provided that satisfied about half of the leading practice: "minimally met" means that evidence was provided that satisfied a small portion of the leading practice; and "did not meet" means that no evidence was provided that satisfied the leading

⁶Project Management Institute Inc., *A Guide to the Project Management Body of Knowledge: PMBOK® Guide* – Fifth Edition (Newton Square, PA: 2013).

⁷PMI representatives stated that the program and project management leading practices that we selected represent only a small portion of the knowledge, skills, tools, and techniques identified by consensus as good practice on most programs and projects most of the time. There are many additional program and project management principles in other areas, such as human resources, quality control, or resources management that were not related to our review and thus not included.

⁸When we refer to EM's 2017 cleanup policy, we include the 11 standard operating policies and procedures associated with this policy as of May 2018.

practice. If the score for each leading practice was "fully met" or "substantially met," we concluded that EM's cleanup policy and its associated standard operating policies and procedures followed the leading practice. In contrast, if the score was "partially met," "minimally met," or "not met," we concluded that EM's policy did not follow the leading practice. To determine this score, two GAO analysts separately examined EM's policy document and then agreed on a final score for each of the leading practices.

To examine how EM measures the performance of its operations activities, we analyzed EM's use of the three measures of performance that EM policy identified: earned value management (EVM); performance metrics; and cleanup milestones. 10 To evaluate EM's EVM systems, we compared EM's use of EVM with 8 of the 10 best practices for earned value management found in our Cost Estimating and Assessment Guide, which draws best practices from federal cost-estimating organizations and industry. 11 Specifically, we reviewed the use of EVM systems in the 21 contracts EM uses to execute its operations activities and compared this review's results with EVM best practices. 12 To gather this information, we submitted a data collection instrument to all 16 sites to ascertain whether or not they follow these best practices for each contract containing operations activities. We also requested documentation, such as EVM system certification information or surveillance reports. supporting their answers. We relied mainly on the sites' responses but, when available, also reviewed the documentation we received to check the sites' answers for accuracy and completeness.

⁹EVM measures the value of work accomplished in a given period and compares it with the planned value of work scheduled for the period and with the actual cost of the work accomplished. It is an industry standard and is considered a best practice for conducting cost and schedule performance analysis for projects.

¹⁰We reported on EM's use of cleanup milestones in GAO-19-207.

¹¹GAO, *GAO Cost Estimating and Assessment Guide: Best Practices for Developing and Managing Capital Program Costs*, GAO-09-3SP (Washington, D.C.: March 2009). We did not evaluate two best practices: (1) the schedule reflects the work breakdown structure, the logical sequencing of activities, and the necessary resources and (2) EVM data are consistent among various reporting formats. We excluded these best practices because we examined the use of EVM by contractors at a higher program level and did not conduct in-depth analysis of each contractor's EVM system.

¹²After further review of the contract types, we ended up reviewing 20 contracts because one contract covering operations activities is a fixed price contract, which does not require the use of EVM.

To determine whether information on EVM is reported to EM senior leadership, we also reviewed (1) monthly progress reports EM sites presented to EM headquarters management that ranged from April 2017 to April 2018 depending on the site and (2) monthly reports that EM Office of Project Management presents to EM headquarters senior leadership; specifically the April 2018 Cleanup Program Monthly Performance and the EM Segment Activity Portfolio Summary, or "Quad Chart," reports, which were the most recent reports available at the time of this analysis.

In addition, as part of our analysis, we analyzed EM headquarters' EVM data on operations activities from October 2016 through September 2017 (the most recent data available at the time of our review) to determine whether or not the EVM data were reliable. We checked for data anomalies, such as missing or negative values for each of those months. We also reviewed DOE and EM documents—such as monthly progress reports submitted by the 16 sites to EM headquarters for review or the monthly reviews prepared by an EM headquarters office for senior management—to see what EVM data senior management used for decision-making.

To provide a score for our analysis, we used the following 5-point scoring system to score the answer for each contract for each best practice: "fully met" means that complete evidence was provided that satisfied the best practice; "substantially met" means that evidence was provided that satisfied a large portion of the best practice; "partially met" means that evidence was provided that satisfied about half of the best practice: "minimally met" means that evidence was provided that satisfied a small portion of the best practice; and, "did not meet" means that no evidence was provided that satisfied the best practice. For each best practice, we color-coded the assessment at the contract level. Contracts that fully met or substantially met the criteria were coded green, those that partially met the criteria were coded vellow, and those that did not or minimally meet the criteria were coded red. We then assigned a score for each color: 1 for red, 3 for yellow, and 5 for green. We determined the overall score for each best practice by taking the average across the 20 contracts we reviewed. After scoring each best practice individually, we then used these scores to develop an average score for the three EVM characteristics: whether EM has ensured that these EVM systems are (1) comprehensive, (2) provide reliable data, and (3) are used by EM leadership for decision-making.

To examine EM's use of performance metrics data, we reviewed annual performance metrics collected by EM headquarters for every operations activity from 2010 to 2017. We chose this period because 2010 is the

Appendix I: Objectives, Scope, and Methodology

time when EM started classifying work as operations activities while 2017 was the most recent available data at the time of our analysis. We reviewed relevant documentation, and interviewed agency officials knowledgeable about those data, among other things. Specifically, we interviewed DOE and EM officials at headquarters and from the five cleanup sites (including in-person interviews at the Savannah River and Idaho sites). We also reviewed our prior work in GAO-19-207 related to EM's cleanup agreements and milestones.

We conducted this performance audit from April 2017 to February 2019, in accordance with generally accepted government auditing standards. Those standards require that we plan and perform the audit to obtain sufficient, appropriate evidence to provide a reasonable basis for our findings and conclusions based on our audit objectives. We believe that the evidence obtained provides a reasonable basis for our findings and conclusions based on our audit objectives.

Appendix II: EM's Program-wide Performance Metrics Presented to Congress, as of the end of Fiscal Year 2017

Table 1: DOE Office of Environmental Management's Program-wide Performance Metrics Presented to Congress, as of the end of Fiscal Year 2017

Program-wide performance metric	Physical unit of measurement	Amount completed (in units)	Total amount to be completed (in units)
Geographic sites eliminated	Number of sites	91	107
Plutonium metal or oxide packaged for long-term storage	Number of containers	5,089	5,089
Enriched uranium packaged for disposition	Number of containers	8,016	8,603
Plutonium or uranium residues packaged for disposition	Kilograms of bulk	107,828	107,828
Depleted and other uranium packaged for disposition	Metric tons	88,306	837,616
Liquid waste in inventory eliminated	Thousands of gallons	7,414	102,045
Liquid waste tanks closed	Number of tanks	15	239
High-level waste packaged for final disposition	Number of containers	4,426	24,856
Spent nuclear fuel packaged for final disposition	Metric tons of heavy metal	2,131	2,452
Transuranic waste dispositioned - contact handled	Cubic meters	103,700	143,141
Transuranic waste dispositioned - remote handled	Cubic meters	368	6,885
Legacy and newly generated low-level and mixed low-level waste disposed	Cubic meters	1,343,369	1,591,780
Material access areas eliminated	Number of material access areas	30	35
Nuclear facility completions	Number of facilities	152	487
Radioactive facility completions	Number of facilities	571	955
Industrial facility completions	Number of facilities	2,157	4,202
Remediation complete	Number of release sites	8,258	11,713

Source: Data from DOE's fiscal year 2019 budget request for environmental management. | GAO-19-223

Note: DOE presents an update of the information presented in this table to Congress annually in its budget request.

The information in this table is from DOE's fiscal year 2019 budget request, which was the most recent request presented to Congress. DOE, *Department of Energy: FY 2019 Congressional Budget Request for Environmental Management*, DOE/CF-0142, Vol. 5 (Washington, D.C.: March 2018).

Appendix III: GAO Assessment of How Earned Value Management Systems Used for EM's Operations Activities Met Best Practices

Table 2: GAO Assessment of How Earned Value Management (EVM) Systems Used for EM's Operations Activities Met Best Practices

Characteristic / Score	Does EM's use of EVM systems follow characteristic?	Bes	st practice	GAO assessment of individual best practice
Establish a comprehensive EVM system Partially met	No	1.	The contract requires a certified EVM system	Substantially met. Seventeen out of 20 contracts we reviewed had a certified EVM system, of which 4 self-certified. EM officials reported that the remaining three contracts were not certified or were not required to be certified.
		2.	An integrated baseline review ^a was conducted to ensure the performance measurement baseline captures all of the work	Partially met. Thirteen out of the 20 contracts we reviewed had conducted or planned to conduct an integrated baseline review to ensure that the performance measurement baseline provides reliable cost and schedule data for managing the program and projecting accurate estimates at completion. However, many of these reviews were not rigorous enough to ensure that the performance measurement baseline captured all of the work.
		3.	The schedule reflects the work breakdown structure, b the logical sequencing of activities, and the necessary resources	Not assessed. ^c
		4.	EVM surveillance is being performed	Partially met. Eleven out of the 20 contracts fully met this best practice, and contractors performed self-assessments or conducted annual reviews for 5 additional contracts. However, EM field and headquarters officials were not performing thorough reviews to check whether the EVM systems were in alignment with the EIA-748-D guidelines to ensure that the data being reported by the systems were reliable.
Ensure that the data resulting from the EVM system are reliable Partially met	No	5.	EVM data do not contain any anomalies	Partially met. The EVM data for operations activities contracts contained numerous, unexplained anomalies in all the months we reviewed—including missing or negative values for some of the completed work to date. Having anomalies in the EVM data occurring each month can cause potential distortions resulting in inaccurate projections of estimates at completion.
		6.	EVM data are consistent among various reporting formats	Not assessed. ^c

Appendix III: GAO Assessment of How Earned Value Management Systems Used for EM's Operations Activities Met Best Practices

Characteristic / Score	Does EM's use of EVM systems follow characteristic?	Best practice		GAO assessment of individual best practice	
		7.	Estimate at completion is realistic	Minimally met. We found problems with the estimate at completion in all of the 20 contracts we analyzed. For example, we found instances where the estimates at completion were either (1) less than half the original budget, (2) higher than expected, or 3) zero when the original budget was for hundreds of millions of dollars. These problems indicated that the EVM systems were not being updated in a timely manner or were not well monitored since the estimate at completion values were too optimistic and highly unlikely.	
Ensure that the program management team is using earned value data for decision-making processes Partially met	No	8.	EVM data, including cost and schedule variances, are reviewed on a regular basis	Partially met. We reviewed two sources of information on earned value management reporting to EM senior leadership for this best practice. 1) When reviewing the monthly reports EM sites present to EM headquarters management, we found that none of the sites adequately reported EVM data. 2) When reviewing the new monthly report format that EM's Office of Project Management presents to EM headquarters senior leadership since October 2017, we found that EM reported on the performance of 15 out of the 20 contracts. We found that these reports included most of EVM indicators for all 15 contracts on which EM Office of Project Management reported. However, this monthly report uses unreliable EVM data, as we found in the prior characteristic.	
		9.	Management uses EVM data to develop corrective action plans	Partially met. We reviewed two sources of information on earned value management reporting to EM senior leadership for this best practice. 1) When reviewing the monthly reports EM sites present to EM headquarters management, we found that they contained corrective action plans for only 3 contracts. 2) When reviewing the new monthly reports that EM's Office of Project Management present to EM headquarters senior leadership since October 2017, EM Office of Project Management officials stated that they have only started suggesting corrective action to EM headquarters senior leadership since early 2018; it is too soon to tell how EM headquarters senior leadership is using this information to determine which contracts need the most attention and which corrective actions management will develop and take.	
		10.	The performance measurement baseline is updated to reflect changes	Substantially met. EM provided evidence that 17 out of 20 contractors had a formal process in place for updating the budget baseline. However, the extent to which contractors followed their processes was questionable given the problems we found with the estimates at completion, as discussed in the prior characteristic above.	

 $Source: GAO\ analysis\ of\ information\ from\ DOE's\ Office\ of\ Environmental\ Management.\ |\ GAO-19-223$

Appendix III: GAO Assessment of How Earned Value Management Systems Used for EM's Operations Activities Met Best Practices

Note: "Follow" means that the EVM system scored fully or substantially met when compared with that particular selected best practice. "Do not follow" means that the EVM system scored partially met, minimally met, or not met when compared with the best practice.

^aThe purposes of the integrated baseline review are to verify as early as possible whether the performance measurement baseline is realistic and ensure that the contractor and government (or agency) mutually understand program scope, schedule, and risks.

^bA work breakdown structure defines in detail the work necessary to accomplish a program or project's objectives. A work breakdown structure deconstructs the program or project's end product in successive levels with smaller specific elements until the work is subdivided to a level suitable for management control. It facilitates establishing an EVM baseline, among other things.

^cWe excluded these best practices because we examined the use of EVM by contractors at a higher program level and did not conduct an in-depth analysis of each contractor's EVM system.

Appendix IV: EM's Earned Value Management Systems Used by Contracts Containing Operations Activities

Table 3: DOE Office of Environmental Management's (EM) Earned Value Management (EVM) Systems Used by Contracts Containing Operations Activities Compared with EVM Best Practices

	Best practices							
Contract	EVM system is certified	Integrated baseline review was conducted	EVM system surveillance is performed	EVM data contain no anomalies	Estimate at completion is realistic	EVM data are reported to EM headquarters management regularly	Management uses EVM data to develop corrective action plans	Performance measurement baseline is updated to reflect changes
Α	0	•	•	•	0	•	0	•
В	•	0	•	0	0	•	•	•
С	•	0	0	•	•	0	•	•
D	•	•	•	•	•	•	•	•
E	•	•	•	•	•	•	•	•
F	•	•	•	•	•	•	•	•
G	•	•	•	•	0	•	•	•
Н	•	•	•	•	0	•	•	•
ı	•	0	•	•	0	•	•	•
J	•	0	•	•	0	0	0	•
K	NR	NR	NR	NR	NR	NR	NR	NR
L	•	0	•	0	0	•	•	•
М	•	•	0	•	•	•	0	•
N	0	0	0	•	•	•	0	0
0	•	•	•	•	0	•	•	•
Р	•	•	•	•	0	0	•	•
Q	•	•	•	•	0	•	•	•
R	0	0	0	•	0	•	0	0
S	•	•	•	•	0	÷	•	•
Т	•	•	•	•	0	÷	•	•
U	•	•	•	•	0	0	•	0
Overall score	•	•	•	•	0	•	•	•
Legend:	Substan	tially met/Fully r	net Pa	rtially met	o Not met/M	linimally met	NR Not revi	ewed

Appendix IV: EM's Earned Value Management Systems Used by Contracts Containing Operations Activities

Source: GAO analysis of information from the Department of Energy's Office of Environmental Management. | GAO-19-223

Notes: Best practices are captured in GAO's Cost Estimating and Assessment Guide: Best Practices for Developing and Managing Capital Program Costs, GAO-09-3SP (Washington, D.C.: March 2009).

Assessment for each best practice: Not met—provided no evidence that satisfies any of the best practice; Minimally met—provided evidence that satisfies a small portion of the best practice; Partially met—provided evidence that satisfies about half of the best practice; Substantially met—provided evidence that satisfies a large portion of the best practice; and Met – provided complete evidence that satisfies the entire best practice. We determined the overall score for each best practice by taking the average across the 20 contracts we reviewed.

We did not evaluate the following two best practices: (1) the schedule reflects the work breakdown structure, the logical sequencing of activities, and the necessary resources and (2) EVM data are consistent among various reporting formats. We excluded these two best practices because we examined the use of EVM by contractors at a higher program level and did not conduct in-depth analysis of each contractor's EVM system.

EM uses 21 contracts for its operations activities. We reviewed the use of EVM systems in 20 of these contracts because one contract (contract K) is a fixed price contract, which does not require the use of EVM.

Appendix V: Comments from the Department of Energy



Department of Energy Washington, DC 20585

February 1, 2019

Mr. Franklin Rusco Director Natural Resources and Environment U.S. Government Accountability Office 441 G Street, N.W. Washington, DC 20548

Dear Mr. Rusco:

Thank you for providing a draft copy of the Government Accountability Office (GAO) report, Nuclear Waste Cleanup: "DOE Could Improve Program and Project Management by Better Classifying Work and Following Leading Practices, GAO-19-223. We have reviewed the draft report and have provided comments in an enclosure.

The Department commits to revising the methodology for categorizing work and determining the appropriate application of this methodology to new and existing work. The Office of Environmental Management (EM) is already in the process of reviewing the EM Cleanup Policy for necessary updates, revisions, and modifications. EM will consider GAO's draft report recommendations during this process. EM will also consider any necessary changes to related guidance, policies and procedures, and oversight reports.

If you have any questions, please contact me, or Mr. John White, Acting Deputy Assistant Secretary for Acquisition and Project Management, at (202) 586-3716.

Sincerely,

Anne Marie White Assistant Secretary

for Environmental Management

Enclosure

Enclosure

Response to Report Recommendations

Recommendation 1: The Secretary of Energy should direct the Director of the Office of Project Management and the Assistant Secretary for the Office of Environmental Management (EM) to work together to establish requirements for classifying cleanup work as capital asset projects or operations activities.

Management Response: Partially Concur

The Department commits to reviewing its methodology for categorizing work and revising, as appropriate. The Assistant Secretary for EM is ultimately responsible for the proper classification of work and will consult with the Office of Project Management. The estimated completion date for this action is June 30, 2019.

Recommendation 2: The Secretary of Energy should direct the Director of the Office of Project Management and the Assistant Secretary for the Office of Environmental Management to work together to assess EM's ongoing operations activities to determine if they should be reclassified as capital asset projects based on the newly established requirements.

Management Response: Partially Concur

The Department commits to determining the appropriate application of any revisions to the work classification methodology to new and existing work. The Assistant Secretary for EM is ultimately responsible for the proper classification of work and will consult with the Office of Project Management. The estimated completion date for this action is June 30, 2019.

Recommendation 3: The Secretary of Energy should direct the Assistant Secretary for the Office of Environmental Management to review and revise EM's 2017 cleanup policy to include program management leading practices related to scope, cost, schedule performance, and independent reviews.

Management Response: Concur

EM is already in the process of reviewing the EM Cleanup Policy for necessary updates, revisions, and modifications. EM will consider and incorporate changes relative to this recommendation, as appropriate, during this process. The estimated completion date is June 30, 2019.

Recommendation 4: The Secretary of Energy should direct the Assistant Secretary for the Office of Environmental Management to review and revise EM's 2017 cleanup policy to include project management leading practices related to scope, cost, schedule performance, and independent reviews.

Management Response: Concur

EM is already in the process of reviewing the EM Cleanup Policy for necessary updates, revisions, and modifications. EM will consider and incorporate changes relative to this recommendation, as appropriate, during this process. The estimated completion date is June 30, 2019.

Recommendation 5: The Secretary of Energy should direct the Assistant Secretary for the Office of Environmental Management to update its cleanup policy to require that EVM systems be maintained and used in a way that follows EVM best practices.

Management Response: Concur

EM is already in the process of reviewing the EM Cleanup Policy for necessary updates, revisions, and modifications. EM will consider and incorporate changes relative to this recommendation, as appropriate, during this process. The estimated completion date is June 30, 2019.

Recommendation 6: The Secretary of Energy should direct the Assistant Secretary for the Office of Environmental Management to develop a policy to ensure that work is categorized as level of effort only in appropriate, specified circumstances, such as when work is not measurable or when measurement is impractical.

Management Response: Concur

EM is already in the process of reviewing the EM Cleanup Policy for necessary updates, revisions, and modifications. EM will consider and incorporate changes relative to this recommendation, as appropriate, during this process. EM will also consider any necessary changes to related guidance or policies and procedures. The estimated completion date is June 30, 2019.

Recommendation 7: The Secretary of Energy should direct the Assistant Secretary for the Office of Environmental Management to integrate EVM data into EM's performance metrics for operations activities.

Management Response: Partially Concur

EM is already in the process of reviewing the EM Cleanup Policy for necessary updates, revisions, and modifications. EM will consider and incorporate changes relative to this recommendation, as appropriate, during this process. EM will also consider any

	of Energy
Г	
	necessary changes to related guidance, policies and procedures, and oversight reports. The estimated completion date is June 30, 2019.

Appendix VI: GAO Contact and Staff Acknowledgments

GAO Contact

David C. Trimble, (202) 512-3841 or trimbled@gao.gov

Staff Acknowledgments

In addition to the contact named above, Nico Sloss (Assistant Director), Cristian Ion (Analyst in Charge), Nathan Anderson, Margot Bolon, Jenny Chow, Jennifer Echard, Juan Garay, Cindy Gilbert, Katherine Nicole Laubacher, Cynthia Norris, Karen Richey, Dan C. Royer, Kiki Theodoropoulos, and David Wishard made key contributions to this report.

GAO's Mission	The Government Accountability Office, the audit, evaluation, and investigative arm of Congress, exists to support Congress in meeting its constitutional responsibilities and to help improve the performance and accountability of the federal government for the American people. GAO examines the use of public funds; evaluates federal programs and policies; and provides analyses, recommendations, and other assistance to help Congress make informed oversight, policy, and funding decisions. GAO's commitment to good government is reflected in its core values of accountability, integrity, and reliability.
Obtaining Copies of GAO Reports and Testimony	The fastest and easiest way to obtain copies of GAO documents at no cost is through GAO's website (https://www.gao.gov). Each weekday afternoon, GAO posts on its website newly released reports, testimony, and correspondence. To have GAO e-mail you a list of newly posted products, go to https://www.gao.gov and select "E-mail Updates."
Order by Phone	The price of each GAO publication reflects GAO's actual cost of production and distribution and depends on the number of pages in the publication and whether the publication is printed in color or black and white. Pricing and ordering information is posted on GAO's website, https://www.gao.gov/ordering.htm.
	Place orders by calling (202) 512-6000, toll free (866) 801-7077, or TDD (202) 512-2537.
	Orders may be paid for using American Express, Discover Card, MasterCard, Visa, check, or money order. Call for additional information.
Connect with GAO	Connect with GAO on Facebook, Flickr, Twitter, and YouTube. Subscribe to our RSS Feeds or E-mail Updates. Listen to our Podcasts. Visit GAO on the web at https://www.gao.gov.
To Report Fraud,	Contact:
Waste, and Abuse in	Website: https://www.gao.gov/fraudnet/fraudnet.htm
Federal Programs	Automated answering system: (800) 424-5454 or (202) 512-7700
Congressional Relations	Orice Williams Brown, Managing Director, WilliamsO@gao.gov, (202) 512-4400, U.S. Government Accountability Office, 441 G Street NW, Room 7125, Washington, DC 20548
Public Affairs	Chuck Young, Managing Director, youngc1@gao.gov, (202) 512-4800 U.S. Government Accountability Office, 441 G Street NW, Room 7149 Washington, DC 20548
Strategic Planning and External Liaison	James-Christian Blockwood, Managing Director, spel@gao.gov, (202) 512-4707 U.S. Government Accountability Office, 441 G Street NW, Room 7814, Washington, DC 20548

