

United States Government Accountability Office

Report to the Administrator, General Services Administration

December 2014

MOBILE DEVICES

Federal Agencies' Steps to Improve Mobile Access to Government Information and Services

GAO Highlights

Highlights of GAO-15-69, a report to the Administrator, General Services Administration

Why GAO Did This Study

Today, millions of Americans use mobile devices like smartphones and tablet computers on a daily basis to communicate and obtain information. Further, due to recent technical advances in mobile technology, consumers can use these devices to carry out a broad range of activities that previously required a desktop or laptop computer-including shopping, banking, and accessing government services. Given these trends, providing government information and services "anytime, anywhere, and on any device," has become increasingly important, particularly as some mobile users may not have any other means of online access.

GAO reviewed information on mobile users and how they access government information and services. This report describes (1) the demographics of mobile users and the factors that might be associated with the increased use of mobile devices. (2) the devices individuals are using to access government services and the challenges people face, and (3) the actions the federal government has taken to enhance access to government services via mobile devices. GAO reviewed pertinent federal legislation and guidance and conducted a review of literature; interviewed, analyzed and reviewed information from six randomly selected federal agencies; and interviewed officials from other federal agencies and consumer advocacy groups.

What GAO Recommends

GAO is not making recommendations in this report.

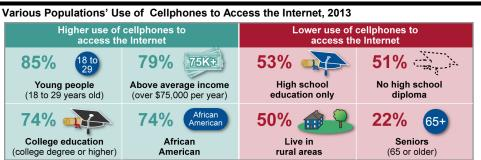
View GAO-15-69. For more information, contact Mark Goldstein at (202) 512-2834 or GoldsteinM@gao.gov.

MOBILE DEVICES

Federal Agencies' Steps to Improve Mobile Access to Government Information and Services

What GAO Found

According to Pew Research Center, in 2013, some demographic groups relied more on cellphones to access the Internet than others. Those who are young, earn more income, have a graduate degree, or are African American had the highest rate of mobile access. In contrast, according to Pew, those who used cellphones to access the Internet in 2013 at lower rates tended to be seniors, the less educated, or rural populations. Only 22 percent of seniors ages 65 and older accessed the Internet using cellphones, compared to 85 percent of young people. GAO also found that access to the Internet using cellphones has increased, primarily due to lower cost, convenience, and technical advances.



Source: GAO based on Pew data. | GAO-15-69

Although desktop and laptop computers are still the primary means of access, consumers are increasingly using mobile devices to access websites with government information and services. For example, the number of individual visitors using smartphones and tablets to access the Department of the Interior's information and services increased significantly from 57,428 visitors in 2011 to 1,206,959 in 2013. Even so, mobile Internet users reportedly face a range of challenges accessing government services online. For example, viewing any website that has not been "optimized" for mobile access—in other words, redesigned for smaller screens—can be challenging.

Federal agencies—which have more than 11,000 websites—have taken a range of actions to enhance access to information and services via mobile devices. The Office of Management and Budget, in response to the milestones laid out in its *Digital Government Strategy*, created the Digital Services Advisory Group, which—together with the General Services Administration's Office of Citizen Services and Innovative Technology—has provided federal agencies with guidance, resources, and tools to enhance access to government services via mobile devices. In addition, five of the six agencies GAO interviewed have taken steps to improve access to their websites via mobile devices. For example, in 2012, the Department of Transportation (DOT) redesigned its main website, www.dot.gov, to provide a platform for mobile access. Three of the other agencies GAO interviewed have also redesigned websites to better accommodate mobile devices and the other two agencies have plans to do so.

Contents

Letter			
	Background	4	
	Internet Access Using Cellphones Is Increasing, with Some Populations Using Them More Than Others	6	
	Although More Individuals Use Mobile Devices to Access Selected Agencies' Information and Services, Challenges Still Exist Federal Agencies Have Taken Actions to Enhance Access to	14	
	Government Information and Services via Mobile Devices Agency Comments	19 29	
Appendix I	Objectives, Scope, and Methodology	31	
Appendix II	Profiles on Selected Agencies	34	
Appendix III	GAO Contact and Staff Acknowledgments	38	
Tables			
	Table 1: What Respondents Like Most about Owning a Cellphone Table 2: Percentage Breakdown of Devices Used to Access	10	
	Selected Federal Agencies' Main Websites, 2013	15	
	Table 3: Department of the Interior	34	
	Table 4: Department of Transportation	34	
	Table 5: Federal Emergency Management Agency (FEMA)	35	
	Table 6: National Weather Service Table 7: Federal Maritime Commission	36 37	
	Table 8: National Endowment for the Arts	37	
Figures			
	Figure 1: Device Ownership, 2006-2013	8	
	Figure 2: Percentage of Cellphone Owners Who Use Their		
	Phones to Access the Internet	9	
	Figure 3: Various Populations' Use of Cellphones to Access the		

13

Figure 4: Trend Data on Number of Smartphones and Tablets	
Used to Access Selected Federal Agencies' Information	
and Services (in Millions)	16
Figure 5: Centers for Disease Control and Prevention before and	
after Optimization for Mobile Access	17
Figure 6: Department of Transportation's Website before and after	
Optimization for Mobile Access	24
Figure 7: Screen Shots of FEMA's Website as it Appears on Full	
Screen and on a Mobile Device	26

Abbreviations

API CIO DOI DOT DSAG FCC FEMA FMC FMCSA FRA GPS GSA NEA NHTSA NOAA NTIA NWS OCSIT OMB	Application Programming Interface Chief Information Officers (CIO) Department of the Interior Department of Transportation Digital Services Advisory Group Federal Communications Commission Federal Emergency Management Agency Federal Maritime Commission Federal Motor Carrier Safety Administration Federal Motor Carrier Safety Administration Global Positioning System General Services Administration National Endowment for the Arts National Highway Traffic Safety Administration National Oceanic and Atmospheric Administration National Telecommunications and Information Administration National Weather Service Office of Citizen Services and Innovative Technologies Office of Management and Budget
OMB	Office of Management and Budget
PDF	portable document files

This is a work of the U.S. government and is not subject to copyright protection in the United States. The published product may be reproduced and distributed in its entirety without further permission from GAO. However, because this work may contain copyrighted images or other material, permission from the copyright holder may be necessary if you wish to reproduce this material separately.

U.S. GOVERNMENT ACCOUNTABILITY OFFICE

441 G St. N.W. Washington, DC 20548

December 22, 2014

The Honorable Daniel M. Tangherlini, Administrator General Services Administration

Millions of Americans currently use mobile devices—cellphones,¹ smartphones,² and tablet computers—on a daily basis to communicate and share information. As a result, more people are accessing the Internet through mobile devices like smartphones and tablets to go online for various information and services, including shopping, banking, and government services.³ Further, according to 2013 data from the American Customer Satisfaction Index, about a third (32 percent) of respondents reported visiting a federal government website on a mobile device.⁴ Given these trends, since 2012, the federal government has been implementing initiatives with the ultimate goal of enabling users to access online government information and services "anytime, anywhere, and on any device."⁵ These initiatives are particularly important, in part, because some people may prefer to access the Internet via mobile devices, according to the Pew Research Center. For example, Pew cited that some smartphone owners view their phone as an essential utility; they keep it close by at all times, check it frequently, and would prefer using it

³Pew Research Center, Cell Internet Use 2013 (September 2013).

⁴The American Customer Satisfaction Index (ACSI) is a national economic indicator of customer evaluations of the quality of products and services available to household consumers in the United States. The ACSI uses data from interviews of roughly 70,000 customers annually as inputs to an econometric model for measuring satisfaction with more than 230 companies in 47 industries and 10 economic sectors, as well as over 100 services, programs and websites of federal government agencies. Results from the ACSI E-Government Satisfaction Index are released on a monthly basis. ACSI, *Measuring Mobile: The New Frontier in Customer Satisfaction* (April, 23, 2013).

⁵Office of Management and Budget, *Digital Government: Building: Building a 21st Century Platform to Better Serve the American People* (May 2012).

¹A cellphone is a device that can make and receive telephone calls over a cellular radio network while moving around a wide geographic area.

²This report focuses on mobile devices that can access the Internet through mobile broadband such as smartphones and tablets. Next generation mobile technologies offer consumers an expanded range of mobile communications options and provide handheld access to richer data services such as websites, multimedia, video conferencing, and location-based applications. A range of different mobile devices having wireless connectivity include smartphones, tablet, e-readers, and netbook and laptop computers.

over a desktop or laptop computer. Access to government sites is also important because some segments of the population may not have any other means of online access, such as a desktop computer, besides their smartphone. If government information and services are not easily accessible via smartphones or other mobile devices, some people may not have adequate access to these services through the Internet.

We examined the demographics of mobile device users as well as how consumers who use these devices are able to access government services. This report provides information on:

- available data about the demographics of mobile users and the factors that might be associated with the increased use of mobile devices;
- 2. the devices individuals are using to access government services and the challenges mobile users face when accessing these services; and
- 3. actions the federal government has taken to enhance access to government services via mobile devices.

To address these objectives, we reviewed pertinent federal legislation and guidance pertaining to mobile access to government information and services. These include Digital Government: Building a 21st Century Platform to Better Serve the American People issued by the Office of Management and Budget (OMB); ⁶ the Presidential Memorandum on Building a 21st Century Digital Government; and Section 508 of the Rehabilitation Act, which ensures that individuals with disabilities have access to federal government information and data that is comparable to that provided to members of the public without disabilities.⁷ To determine available data about the demographics of those mobile users, we reviewed studies from the Pew Research Center⁸ and interviewed

⁶Office of Management and Budget, *Digital Government: Building a 21st Century Platform to Better Serve the American People* (May 2012). This document is commonly referred to as the "Digital Government Strategy;" we refer to it as the Digital Government Strategy throughout this report.

⁷Section 508 of the Rehabilitation Act (29 U.S.C. §794d), as amended by the Workforce Investment Act of 1998 (Pub. L. No. 105-220, 112 Stat.936. 1203 (1998).

⁸We determined that Pew Research Center had the best available data for our purposes, based on a review of Census Bureau and Pew Research Center data as well as interviews with the Census Bureau and the Federal Communications Commission (FCC).

officials from the Pew Research Center, the Federal Communications Commission (FCC), the National Telecommunications and Information Administration (NTIA), and the Census Bureau. We also conducted a review of literature and then selected, reviewed, and analyzed reports and studies that contained information on factors that might be associated with the increased use of mobile devices. To understand the challenges that consumers face when accessing government information and services using their mobile devices, we interviewed industry and consumer advocacy organizations such as CTIA-the Wireless Association,⁹ AARP, the American Foundation for the Blind, and Connected Nation.¹⁰ To better understand the types of devices consumers use to access government websites, we collected and analyzed data and conducted, summarized, and analyzed in-depth interviews with officials from the following six federal agencies: the Department of the Interior (DOI), the Department of Transportation (DOT), the Federal Emergency Management Agency (FEMA), the National Weather Service (NWS), the Federal Maritime Commission (FMC), and the National Endowment for the Arts (NEA). We used a stratified random sample to select these agencies. The results of our analysis are not generalizable to all federal agencies. To obtain information on actions the federal government has taken to enhance access to services via mobile devices, we interviewed officials from the six selected agencies mentioned above, as well as agencies with responsibility for implementing the Digital Government Strategy, which include the Office of Management and Budget (OMB), the General Services Administration (GSA), the Federal Chief Information Officers (CIO) Council, and the Federal Web Managers Council. See appendix I for more detailed information on our methodology.

We conducted this performance audit from July 2013 to December 2014 in accordance with generally accepted government auditing standards. Those standards require that we plan and perform the audit to obtain

⁹CTIA-The Wireless Association is an international nonprofit membership organization that has represented the wireless communications industry since 1984. Membership in the association includes wireless carriers and their suppliers, as well as providers and manufacturers of wireless data and products.

¹⁰Connected Nation is a national non-profit 501(c)(3) organization that expands access to and use of broadband Internet and the related technologies. Connected Nation works in multiple states to engage community stakeholders, state leaders, and technology providers to develop and implement technology expansion programs.

sufficient, appropriate evidence to provide a reasonable basis for our findings and conclusions based on our audit objectives. We believe the evidence obtained provides a reasonable basis for our findings and conclusions based on our audit objectives.

Advances in computing technology have increased speed and storage Background capacity for mobile devices, enhancing consumers' abilities to perform a wide range of online tasks, such as shopping, banking, and accessing government services, primarily via the following mobile broadband technology: *Smartphones:* Consumers can use smartphones to run a wide variety of general and special-purpose software applications, including accessing websites on the Internet. Smartphones typically have a larger graphical display with greater resolution than traditional cellphones and have either a keyboard or touch-sensitive screen for alphanumeric input. Smartphones also offer expansion capabilities and other built-in wireless communications (such as Wi-Fi and Bluetooth services). *Tablets:* A tablet personal computer (tablet) is a portable personal computer with a touch-sensitive screen. The tablet form is typically smaller than a notebook computer but larger than a smartphone. Consumers are shifting activities that have more traditionally been conducted on desktop or laptop computers to these mobile devices. According to the Pew Research Center, nearly two-thirds (63 percent) of cellphone owners¹¹ now use their phone to access the Internet. In addition, more than half (56 percent) of all Americans own smartphones, and 93 percent of these smartphone owners use their phone to access the internet. The federal government—which has more than 11,000 websites¹²—has established guidelines to ensure that digital content on federal websites is accurate, relevant, and easy-to-use, and that digital services are easy to

¹¹In its Cell Internet Use 2013 report, Pew uses the term "cell internet users" to refer to individuals who use their cellphone to access the Internet. These cellphones could also include smartphones.

¹².govReform Task Force, State of the Federal Web Report (Dec. 2011).

use and accessible to persons with disabilities and those who are not proficient in English. OMB is the lead agency in providing support to help ensure federal websites are well designed and easily accessible by all types of devices, including mobile devices through implementation of the *Digital Government Strategy*. The *Digital Government Strategy* emphasized the need to develop a "content management system"¹³ and convened a Digital Services Advisory Group (DSAG) comprised of information technology leaders from across government. The DSAG helps federal agencies share information and best practices on interacting with the public digitally and makes recommendations to OMB leadership on changes to federal policies and standards on digital services.

The *Digital Government Strategy* also directed certain federal agencies, those set forth under the Chief Financial Officers Act, as amended, to take actions to make government websites available "anytime, anywhere, on any device."¹⁴ OMB specified that agencies enhance access to government information for those using mobile devices and required each agency to identify at least two online services that the public accesses and to optimize at least two of those identified for mobile use.¹⁵ Agencies report actions they take to meet these milestones online via digital strategy reports that are posted to their respective websites. OMB also uses these reports to track agencies' status in meeting the milestones.

The *Digital Government Strategy* assigned the General Services Administration (GSA) responsibility for assisting agencies in increasing access to government websites through mobile devices. GSA's Office of Citizen Services and Innovative Technologies (OCSIT) is responsible for providing the public access to data, information, and services offered by

¹⁵Optimizing a website for mobile use involves making the website accessible for those on mobile devices, so that all the content and functions of the website can be accessed seamlessly on a mobile device.

¹³A content management system is a computer application that allows publishing, editing and modifying, organizing, and deleting content as well as maintenance from a central interface. Such systems of content management provide procedures to manage workflow in a collaborative environment.

¹⁴The Chief Financial Officers Act agencies are the 24 executive branch agencies listed at 31 U.S.C. § 901(b). The Digital Government Strategy did not apply to other smaller, independent federal agencies. Of our six selected agencies, four fall under the requirements of the CFO Act. These are DOI, DOT, NWS (within the Department of Commerce) and FEMA (within the Department of Homeland Security). The other two agencies—FMC and NEA—do not.

the federal government and assists agencies in identifying and applying new technologies to effective government operation. Officials indicated that GSA does not have authority to require that agencies take certain actions. Rather, GSA's role is primarily to provide assistance, share best practices, and act as a resource to help agencies improve delivery of digital services, information, and data to the public.

Agency officials also have other resources for accessing and sharing information on website design and digital services. For example, the Federal Chief Information Officers (CIO) Council consists of chief information officers and other high officials from executive branch agencies and shares experiences, ideas, best practices, and innovative approaches related to information resource management, among other responsibilities.¹⁶ Additionally, informal communities of practice have formed that include web content managers, data communities, and mobile government; members collaborate and share common challenges and ideas related to digital government services.

Internet Access Using Cellphones Is Increasing, with Some Populations Using Them More Than Others

¹⁶The E-Government Act of 2002 designated the Chief Information Officers Council as the principal interagency forum for improving agency practices related to the design, acquisition, development, modernization, use, operation, sharing, and performance of federal government information resources. See Pub. L. No. 107-347, § 101, 116 Stat. 2899, 2901 (2002).

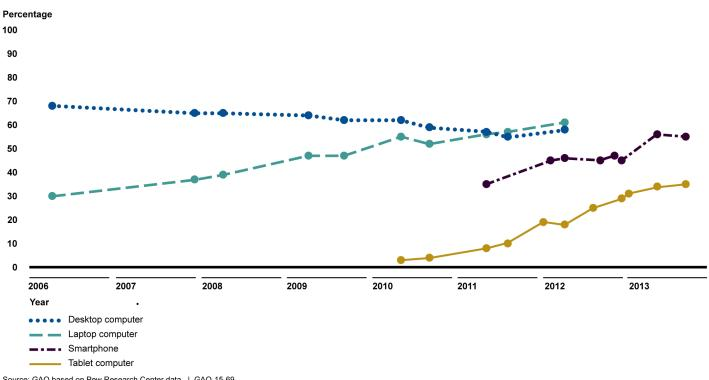
Access to the Internet Using Mobile Devices Is Rising due to Lower Cost, Convenience, and Technological Advances, according to Stakeholders and Literature According to the Pew Research Center, as of January 2014, 90 percent of American adults own a cell phone. Research indicates that the number of users who own a smartphone or tablet computer has increased since 2010. According to Pew Research Center, 56 percent of American adults owned a smartphone of some kind as of May 2013, compared to 35 percent in May 2011.¹⁷ This increasing trend in smartphone ownership will likely continue with 95 percent of teens going online and three in four teens accessing the Internet on mobile devices like smartphones.¹⁸ The number of tablet devices also has been on the rise, with Pew reporting that as of May 2013, about a third (34 percent) of individuals ages 18 and older owns a tablet device like an iPad, Samsung Galaxy Tab, Google Nexus, or Kindle Fire, almost twice as many as the 18 percent who owned a tablet in May 2012.¹⁹ Despite this increase in tablet ownership, the percentage of tablet owners is still less than the percentage of smartphone owners, according to Pew data (see fig. 1).

¹⁷Margin of error is plus or minus 2.3 percentage points based on all adults (n=2,252). Pew Research Center, *Smartphone Ownership 2013 - Update* (June 2013).

¹⁸Margin of error is plus or minus plus or minus 4.5 percentage points. Pew Research Center, *Teens and Technology 2013* (March 2013).

¹⁹Margin of error is plus or minus plus or minus 2.3 percentage points. Pew Research Center, *Tablet Ownership 2013* (June 2013).



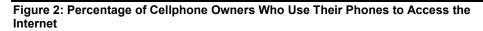


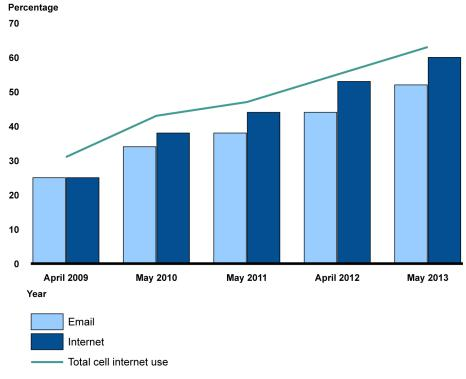
Source: GAO based on Pew Research Center data. | GAO-15-69

Pew Research indicates access to the Internet using cellphones has increased steadily over the past 5 years, more than doubling between 2009 and 2013.20 Nearly two-thirds (63 percent) of cellphone owners now use their phone to access the Internet, an 8-point increase from the 55 percent who did so at a similar point in 2012, and a two-fold increase over the 31 percent who did so in 2009. (See fig. 2.)²¹

²¹Margin of error is plus or minus 2.4 percentage points. Pew Research Center, Cell Internet Use 2013 (September 2013).

²⁰As mentioned previously, Pew's Cell Internet Use 2013 report uses the term "cell internet users" to refer to individuals who use their cellphone to access the Internet. These cellphones could also include smartphones. In the same report, Pew states that one third (34 percent) of cell Internet users say that they mostly use their cellphone rather than some other device such as a desktop or laptop computer (referred to as "cell mostly internet users"). Pew Research Center, Cell Internet Use 2013 (September 2013).





Source: Pew Research Center. | GAO-15-69

A number of factors may drive this trend:

 Lower cost: The cost to connect to the Internet via mobile devices has decreased over time, making it more affordable for consumers to access the Internet. In a 2013 mobile competition report, FCC notes that through the widespread introduction of smartphones, wireless operators like Verizon have responded by competing for customers on price, both by offering more data for the same money or by lowering prices for fixed amounts of data.²² The FCC also noted that the average price per megabyte of data declined from about \$0.11 in

 ²²See Federal Communications Commission, 16th Mobile Wireless Competition Report, 28
 FCC Rcd 3700, 3800. n. 450 and, generally, 3796-3802 (2013); see also Roger Entner,
 "What is the Price of a Megabyte of Wireless Data?" FierceWireless, Apr.13, 2011.

2009 to \$0.06 in 2010 and to \$0.03 in 2011 across nationwide mobile providers. $^{\rm 23}$

 Convenient access: Convenience may contribute to increased use of mobile devices to access the Internet. Smartphones can provide users access to information anytime and almost anywhere. For example, smartphone owners can access government services on mobile devices, such as weather information or automobile recalls and crash-test-rating data. In 2012, Pew Research Center reported that cellphone owners like the convenience and ease of connectivity associated with mobile devices (see table 1).²⁴

Table 1: What Respondents Like Most about Owning a Cellphone

When asked to describe in their own words what they like most about owning a cellphone, people responded as follows:	Percentage of respondents
Convenience	17%
Ability to call or talk to others at anytime	12%
Obtain assistance in an emergency	11%
Ability to use Internet, e-mail, or apps	9%
Ability to connect with family	8%

Source: Pew Research Center, 2012. | GAO-15-69

 Technological advances: Advances in the technological capabilities of mobile devices have also contributed to this trend, allowing consumers to carry out an ever broadening range of interactions, which previously required the use of a desktop or laptop computer. For example, smartphones can provide users with navigation tools and information relevant to their surroundings based on the user's current location determined by Global Positioning System (GPS) and other methods. Location-based services have proved popular with mobile device users; the Pew Research Center reported that threequarters of smartphone users were using such services as of February 2012.²⁵

²³Federal Communications Commission, *16th Mobile Wireless Competition Report*, 28 FCC Rcd 3700, 3800 (2013).

²⁴Pew Research Center, *The Best (and Worst) of Mobile Connectivity* (November 2012).

²⁵Kathryn Zickuhr, *Three-Quarters of Smartphone Owners Use Location-Based Services*, a report for Pew Research Center (Washington, D.C.: May 11, 2012).

 Faster Internet speeds: Faster connection speeds have also reportedly increased Internet access using mobile devices. According to the FCC, four nationwide mobile wireless service providers— Verizon Wireless, AT&T, Sprint Nextel, and T-Mobile—as well as other mobile operators, continue to upgrade and expand their networks and according to the FCC, all of the major providers have either begun to deploy, or announced plans to migrate to Long Term Evolution technology.²⁶

²⁶Long Term Evolution is a commercial data standard for wireless technologies that uses cellular radio links for consumers to access the Internet using their smart phones, tablets, and other portable devices. Federal Communications Commission, *16th Mobile Wireless Competition Report* (March 2013).

Young, Above-Average-Income, College-Educated, and African-American Populations Use Smartphones to Access the Internet More Than Other Demographic Groups

Pew reported that in 2013,²⁷ those who are young (18-29 years old), earn over \$75,000, have a college degree or higher, or are African American²⁸ have the highest rates of accessing the Internet with cellphones²⁹ (see fig. 3). Hispanics (68 percent) and whites (59 percent) used their cellphones to access the Internet slightly less than African Americans (74 percent), according to Pew.³⁰ Further, young, above-average income, college educated, and African-American populations all increased their rate of access using cellphones between 2012 and 2013 by 10 percentage points or more.³¹

²⁸In the report, Pew used the category Black (non-Hispanic) on its collection instrument. However, Pew uses Black (non-Hispanic) and African American interchangeably through their report. Census combines terms like Black and African American (http://www.census.gov/prod/cen2010/briefs/c2010br-06.pdf).

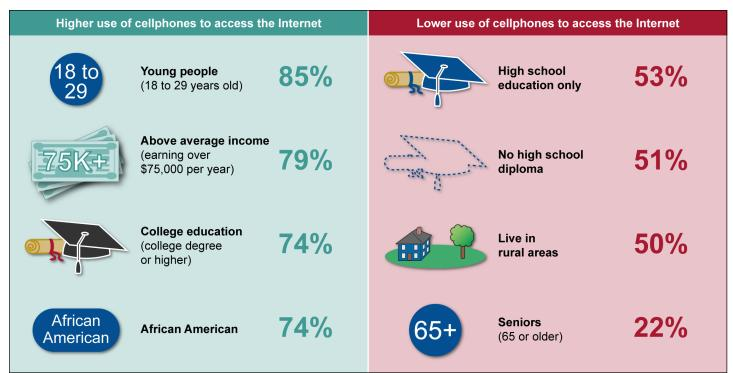
²⁹As mentioned previously, Pew's Cell Internet Use 2013 report uses the term "cell internet users" to refer to individuals who use their cellphone to access the Internet. In the same report, Pew states that one third (34 percent) of cell internet users say that they mostly use their cellphone rather than some other device such as a desktop or laptop computer (referred to as "cell mostly internet users"). Pew further cites that "cell mostly internet users" tended to be younger (18-29 years old); less educated (high school diploma or less); either Hispanic or African American; and earn less than \$30,000 per year. Pew Research Center, Cell Internet Use 2013 (September 2013). Similarly, the Census Bureau has also reported that certain demographic groups rely on handheld devices such as smartphones more than others. In some cases, this pattern is similar to that of overall computer ownership, with young households reporting higher rates of having only handheld computers than older households. However, in other instances, this pattern is directly opposite that of overall computer ownership. Black and Hispanic households, for example, were more likely than White or Asian households to report owning only a handheld device. Census reported that this pattern appears by income, with low-income households reporting handheld ownership alone at a much higher rate than more affluent households. Thom File and Camille Ryan, Computer and Internet Use in the United States: 2013, American Community Survey Reports, ACS-28, U.S. Census Bureau (Washington, D.C.: Nov. 2014).

³⁰Margin of error is plus or minus plus or minus 2.4 percentage points. Pew Research Center, *Cell Internet Use 2013* (September 2013).

³¹These populations are not mutually exclusive; some people could be in more than one population. Pew Research Center designed its survey to obtain reliable estimates for individual demographic variables (e.g., age) but not for each combination of all variables (e.g., all combinations of age, education, etc.).

²⁷Pew Research Center, Cell Internet Use 2013 (September 2013).

Figure 3: Various Populations' Use of Cellphones to Access the Internet, 2013



Source: GAO based on Pew data. | GAO-15-69

Note: In its Cell Internet Use 2013 report, Pew uses the term "cell Internet users" to refer to individuals who use their cellphones to access the Internet. These cellphones could also include smartphones. The margin of error for results based on cellphone owners is plus or minus 2.4 percentage points.

Use of cellphones to access the Internet is lower among senior, less educated, or rural populations, compared to other demographic groups. Those who access the Internet at lower rates using cellphones³² include: people ages 65 and older (22 percent)³³; people who received a high school diploma or no diploma (53 and 51 percent, respectively); and

³²We were unable to identify or find and meaningful data on demographics of those who only use tablets to access the Internet.

³³A 2014 study by Pew on older adults cited that many seniors have physical conditions or health issues that make it difficult to use new technologies like using smartphones. Further, a significant majority of seniors say they need assistance when it comes to using new digital devices. people who live in rural areas (50 percent).³⁴ Furthermore, between 2012 and 2013, the increase in Internet access among those who have no diploma or a high school diploma only and those in rural areas was not significant; seniors increased their Internet access by 6 percentage points.

Although More Individuals Use Mobile Devices to Access Selected Agencies' Information and Services, Challenges Still Exist

Although Individuals Still Primarily Use Desktop Computers to Access Selected Government Websites, Access by Mobile Users Is Increasing Individuals accessing the selected agencies' websites primarily used desktops and laptops to do so.³⁵ For example, in 2013, Google Analytics data³⁶ provided by DOT showed that 92 percent of users who accessed DOT's website, www.dot.gov, used a desktop computer, compared to 6 percent who used a smartphone and 3 percent who used a tablet (see table 2).³⁷ Similarly, 85 percent of users who accessed the Federal Emergency Management Agency's (FEMA) website, www.fema.gov, used a desktop computer, compared to 9 percent who used a smartphone and 6 percent who used a tablet.

³⁴Margin of error is plus or minus plus or minus 2.4 percentage points, Pew Research Center, *Cell Internet Use 2013* (September 2013).

³⁵Data from selected agencies are not generalizable to other federal agencies.

³⁶All six of the selected agencies provided data on the devices used to access their main websites through Google Analytics, a service offered by Google that generates detailed statistics about a website's traffic and traffic sources. GSA delivers Google Analytics data through its Digital Analytics Program.

³⁷Percentages add up to more than 100 percent due to rounding.

Selected federal agencies	Accessed using desktop or laptop computer ^a	Accessed using smartphone	Accessed using tablet
Federal Emergency Management Agency	85%	9%	6%
Federal Maritime Commission	94%	4%	2%
Department of the Interior ^b	82%	12%	7%
National Endowment for the Arts	83%	11%	6%
Department of Transportation	92%	6%	3%

Table 2: Percentage Breakdown of Devices Used to Access Selected Federal Agencies' Main Websites, 2013

Source: GAO based on agency data | GAO-15-69

Note: We excluded National Weather Service from this table because, according to officials, the National Weather Service deployed Google Analytics for its website, www.weather.gov, beginning in calendar 2014. As of June 2014, 74 percent of those accessing the National Weather Service did so using a desktop or laptop, 18 percent used a smartphone, and 8 percent used a tablet.

^aGoogle Analytics does not distinguish between desktop and laptop computers.

^bPercentages add up to more than 100 percent due to rounding.

Although individuals still primarily use desktop computers to access services at the six selected agencies, use of smartphones and tablets to access information and services at these agencies is increasing. For example, the number of visitors using smartphones and tablets to access NEA information and services—such as applying for grants and tracking grant applications—increased from 3,376 in 2010 to 287,932 in 2013 (see fig. 4). Similarly, individuals using smartphones and tablets to access DOI's information increased from 57,428 in 2011 to 1,206,959 in 2013. Among the selected agencies, FEMA had the highest number of visitors who accessed its services using a smartphone and tablet (3.1 million visitors in 2013) followed by DOI, which received approximately 1.2 million visitors who accessed its main website via a smartphone or tablet. One FEMA official told us that access to FEMA services via mobile devices is very important because after disasters, survivors may have limited access to the Internet because of infrastructure damage in their community or from being displaced from their homes.

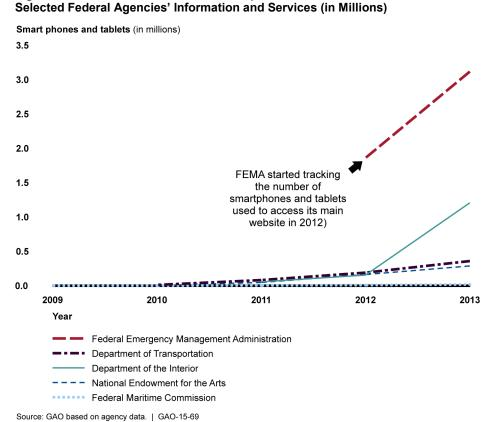


Figure 4: Trend Data on Number of Smartphones and Tablets Used to Access

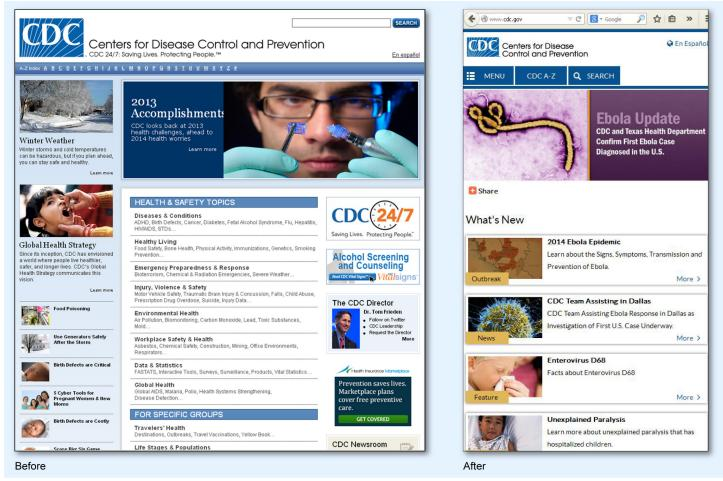
Note: We excluded National Weather Service from this figure because, according to officials, the

Note: We excluded National Weather Service from this figure because, according to officials, the National Weather Service deployed Google Analytics for its website, www.weather.gov, beginning in calendar 2014.

Mobile Internet Users May Face Challenges in Navigating Some Government Websites	The smaller screens of smartphones and, to a lesser extent, tablets provide users portability and mobility compared to desktop computers. However, small screens can also make it more difficult to read the content of websites. Responsive web design is a method of designing content so that it can be resized to fit on various screen sizes (e.g., designing a service to work well on both a laptop screen and a smartphone, without the need to develop and maintain separate "standard" and "mobile" sites). As we will discuss in more detail later in the report, some agencies we selected have modified, or optimized, their websites, or have plans to do so, to help mobile users access their information and services more easily. Websites that have not been optimized can be more difficult to
	view using mobile devices (see fig. 5). When a website does not

incorporate responsive design, consumers using mobile devices may experience challenges efficiently accessing content.

Figure 5: Centers for Disease Control and Prevention before and after Optimization for Mobile Access



Source: Centers for Disease Control and Prevention (FEMA). | GAO-15-69

Further, excess information on government websites that have not been optimized can make it challenging for mobile internet users. Government websites in particular are not always streamlined with the end user in mind, according to several consumer advocacy and agency officials. GAO previously reported, for example, that the Internal Revenue Service's website could do a better job meeting the needs of taxpayers by providing taxpayers interactive personal account access.³⁸ Government websites may include unnecessary content, making it difficult for mobile users to find the information they are looking for. Officials from FEMA and two consumer advocacy organizations told us that occupying valuable website space with unnecessary information or "clutter" can be a major impediment and can make finding desired content more difficult for seniors and individuals with vision impairment. Also, unnecessary screens and functions prevent consumers from finding the information or service they need within three clicks.³⁹ Thus government websites with too much unnecessary information can require individuals to "drill down" several layers to get to the information they need, violating the "three-click rule."

Navigating across different screens can also be difficult for mobile users. Someone browsing the Internet using a desktop computer can view content on multiple screens or tabs; however, doing so on a smartphone (e.g., getting back to the home page) can be challenging. For example, a mobile Internet user who finds a government form on a web page may have difficulty going back to a previous page to find the instructions on how to fill out the form. According to one FEMA official, disaster survivors may find it inconvenient to access some of FEMA's emergency management services on a mobile device due to navigational challenges, small screens, and the need to input significant amounts of data. Officials from the NEA and a consumer advocacy organization also added that navigating or toggling between multiple screens on a government website, especially when dealing with forms or applications, is more challenging on a smartphone than on a desktop or laptop computer.

Finally, mobile users sometimes face challenges accessing certain websites as well as data-intensive portable document files (PDF) files which can be slow to download on government web sites. Officials from OMB noted that some websites take a long time to download using a mobile phone. Similarly, officials from DOT, DOI, and FEMA noted that

³⁸GAO, IRS Website: Long-Term Strategy Needed to Improve Interactive Services, GAO-13-435 (Washington, D.C.: Apr. 16, 2013).

³⁹The "three-click rule" is an unofficial rule in web design that states when users arrive at a website, they should find the information they are seeking within three clicks of the mouse. The underlying concept of the three-click rule is that users will start to become frustrated and leave a site if they have to click through several pages to find information.

PDFs are difficult to download on a mobile device, in part because of the large amount of data they contain. Some of these agencies are trying to reduce the number of data-intensive PDF files on their websites, but a number of these data-intensive PDFs are still present. Further, according to agency and consumer-advocacy officials, downloading government information using mobile devices can be cost-prohibitive, depending on the data plan used, especially for certain segments of the population, such as low-income individuals and seniors. Many mobile consumers subscribe to data plans that may only provide as little as 500 megabytes a month before they are assessed additional data fees. Officials from a consumer advocacy organization for low-income populations told us that low income consumers sometimes face high mobile-phone bills that make it cost-prohibitive to access government websites using their mobile phones.

Federal Agencies Have Taken Actions to Enhance Access to Government Information and Services via Mobile Devices

OMB's 2012 *Digital Government Strategy* Has Resulted in Actions to Enhance Access to Government Services for Those Using Mobile Devices

In response to the milestones specified in the *Digital Government Strategy*, OMB created the Digital Services Advisory Group, which, along with the Federal CIO Council and the Federal Web Managers Council, created digital governance guidelines for all federal agencies to use.

Additionally, as part of its assessment of all digital services, OMB assesses agency efforts to enhance access to services for mobile devices as part of its PortfolioStat initiative, which focuses on eliminating duplication, reducing "commodity information technology (IT)" spending,⁴⁰

⁴⁰"Commodity IT" includes services such as IT infrastructure (data centers, networks, desktops and mobile devices), enterprise IT systems (e-mail, collaboration tools, identity and access management, security, and web infrastructure), and business systems (finance, human resources, and other administrative functions).

migrating to shared services, and better aligning agencies' IT spending with their missions.⁴¹ OMB tracks executive branch agencies' digital analytics programs,⁴² which collect common baseline performance metrics that agencies should collect for their websites to assist them in measuring different elements of performance. Then, for each agency's five most trafficked websites, OMB tracks the percentage of users accessing these sites via mobile devices and measures the extent to which people are able to access their websites using mobile devices. If agencies have not optimized these websites, OMB then asks agencies to consider optimizing them for mobile access based on factors such as the number of visits and the amount of key services provided through the website.

GSA's Office of Citizen Services and Innovative Technology (OCSIT) has also taken the following actions to enhance access to government services via mobile devices in response to the *Digital Government Strategy*:⁴³

 Established the DigitalGov.gov⁴⁴ website to help federal agencies build the capacity to implement effective and innovative digital services. DigitalGov.gov provides guidance to help agencies improve and integrate their digital content and services. Its intent is to accelerate adoption of technologies, reduce duplication, and increase efficiency by consolidating tools and resources and giving agencies an opportunity to collaborate on shared solutions to common challenges.

⁴⁴The DigitalGov.gov website replaced the HowTo.gov website, Howto and MobileGov Blogs, as well as the MobileGov wiki.

⁴¹GAO, *Information Technology: Additional OMB and Agency Actions Are Needed to Achieve Portfolio Savings*, GAO-14-65 (Washington, D.C., Nov. 5, 2013).

⁴²GSA offers its Digital Analytics Program to agencies at no charge. Agencies and OMB use this data to evaluate how consumers use their websites.

⁴³In addition, GSA began helping agencies plan, develop, test, and launch mobile applications and website before OMB issued the *Digital Government Strategy* by establishing the MobileGov Community of Practice.

- Established the Federal Mobile Apps Registry,⁴⁵ which allows agencies to register their native apps⁴⁶ and mobile websites that the public and others can use to identify and download government mobile apps, such as the SaferCar app that the National Highway Traffic Safety Administration (NHTSA) developed for people to use when purchasing cars and child safety seats (described in more detail later). Consumers can find mobile apps and mobile sites by agency, topic, or platform.⁴⁷
- Provided guidance and on-line training and shared best practices and other resources to assist agencies seeking to enhance their websites for mobile technologies.
- Provided access to the Federal Crowdsource Mobile Testing Program at no cost to federal agencies to allow them to evaluate their mobile websites.
- Provided federal executive branch agencies access to the Digital Analytics Program at no cost so agencies can obtain a variety of information on their websites' performance, including the ability to identify how users access and use their websites.

GSA officials use a variety of means to inform agencies how they can assist them in enhancing digital services, including those services people access with mobile devices. GSA's communication efforts include "listservs"⁴⁸ with agencies' Chief Information Officers and Web Managers, outreach to agencies' White House liaisons, GSA's digital subscriptions,⁴⁹ social media, and training programs.

⁴⁵The Federal Mobile Apps Registry was originally the USA.gov Apps Gallery. The registry is also available via a data application programming interface (API) so that this information can be easily distributed to other federal sites and private sector applications.

⁴⁶"Native apps" are a method of delivering digital services. The "app" is downloaded to a mobile device and runs directly on the mobile device's operating system.

⁴⁷Platform is a general descriptor for the type of device and the device's operating system, such as an Android phone or Windows tablet.

⁴⁸A "listserv" is a method of communicating with a group of people via email. One email message is sent to a "reflector" email address, and software sends the email out to all of the group's subscribers.

⁴⁹A digital subscription is a subscription to a publication that is distributed electronically.

Officials from three of the six federal agencies we spoke with—DOT, FEMA, and NWS— told us that OMB's and GSA's actions have helped their efforts to enhance their digital services. The officials noted that both OMB's *Digital Government Strategy* and GSA's efforts have provided the leverage agencies' Information Technology officials needed to convince their respective managers to approve enhancements that make their websites more accessible to mobile users.

The other three agencies did not use GSA's services to the same extent or at all. DOI and NEA officials said they did not require outside assistance. However, FMC—with just over 100 employees—noted that, with limited resources, its focus has been primarily on other issues. FMC receives information from one of GSA's listservs and uses GSA as a point of contact for wireless access. FMC officials have found this assistance helpful but have had little interaction with OMB.

Agencies Have Taken Steps to Meet Digital Government Strategy Requirements for Mobile Use

All 24 agencies required to comply with provisions of the *Digital Government Strategy* have made efforts to improve their digital services for those who use mobile devices.⁵⁰ According to agencies' digital strategy reports, all have identified two or more services to be optimized for mobile use, as required under the *Digital Government Strategy*. Additionally, 21 of these agencies have optimized two or more prioritized services. According to OMB officials, they work with agencies facing challenges meeting the milestones, such as providing guidance through the U.S. *Digital Services Playbook*, which identifies 13 goals, or "plays" for agencies to consider as part of their efforts to improve their digital services. Two of these "plays" consider consumers' needs and the type of devices they use, both of which touch on the use of mobile devices.⁵¹

Of the six agencies we selected, all but FMC have taken steps to enhance access to their websites via mobile devices; FMC has plans to enhance access to its website in 2015

⁵⁰As mentioned previously, the CFO agencies are the 24 executive branch agencies listed at 31 U.S.C. §901(b).

⁵¹U.S. Digital Services Playbook, https://playbook.cio.gov.

Employing Responsive Design

As previously mentioned, responsive design adjusts the website to the size of a device's screen by streamlining the content that appears, making the website easier to read and navigate. Four of the six selected agencies have incorporated responsive design as part of an overall effort to migrate their digital services to a content management system. Officials indicated that having a content management system will allow them to make subsequent changes to websites, including transitioning to responsive design, more efficiently:⁵²

- DOI incorporated responsive design to optimize its main website, www.doi.gov, in 2013. According to a DOI official, DOI has incorporated responsiveness into its upcoming redesign, which is coordinated with DOI's effort to transition its website to a new content management system, which will help its bureaus take advantage of economies of scale while improving their websites. The initial process to incorporate responsive design took two months to complete but followed months of pre-development conversation. DOI expects to complete the transition to the new content management system in March 2015. DOI was unable to report on the specific cost to create the responsive design because none of the development has been completed as part of rebuilding its overall website. Officials expect transitioning all of DOI's websites to responsive design may take years but did not have specific timeframes for completing the transition.
- DOT also used responsive design when redesigning its main website, www.dot.gov, as part of its effort to transition its website to a content management system. The redesigned website went live in September 2012 and reflects a more streamlined website for mobile access in comparison to DOT's previous website. (See fig. 6 for screen shots of DOT's old web site and the redesigned website.) DOT officials estimate that optimizing the site using responsive design cost about \$54,000.⁵³ DOT's modal administrations are also transitioning to

⁵²As discussed previously a content management system allows publishing, editing, modifying, organizing, and deleting content as well as maintenance from a central interface.

⁵³DOT conducted the redesign as part of an existing contract.

responsive design; three have already incorporated responsive design into some of their websites.⁵⁴

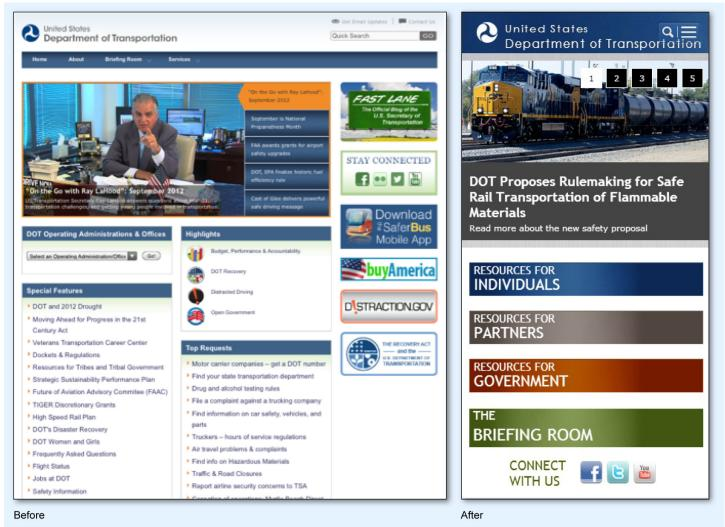


Figure 6: Department of Transportation's Website before and after Optimization for Mobile Access

Source: DOT. | GAO-15-69

⁵⁴Federal Motor Carrier Safety Administration (FMCSA) (www.fmcsa.dot.gov) and the St. Lawrence Seaway Development Corporation (www.seaway.dot.gov) have also transitioned to responsive design. Additionally, Volpe (www.volpe.dot), which conducts research and analysis for DOT, has also transitioned to responsive design.

- NEA, a smaller, independent agency, has also optimized its website (www.arts.gov) using responsive design as part of launching a redesigned website using a content management system. The costs to incorporate responsive design could not be isolated because they were included in the migration to the content management system. NEA launched the redesigned website in September 2013, according to officials, and rebuilding it took about 11 months.
- FEMA incorporated responsive design—as part of its migration to a content management system-in one of its three public websites-DisasterAssistance.gov⁵⁵—to make it easier for disaster survivors to apply for assistance online using mobile devices (see fig. 7). FEMA migrated to the content management system in July 2012, completing the migration in December 2012. FEMA launched responsive design in January 2013 at a cost of about \$520,000, according to FEMA officials. DisasterAssistance.gov consolidates all disaster assistance benefits for which survivors are eligible and provides applications for assistance. FEMA officials stated that having ready access to this information and the applications on a mobile device is crucial for those affected by a disaster, especially in the event of extensive power outages. FEMA plans to incorporate responsive design into its other two public websites—FEMA.gov and Ready.gov—as part of an effort to improve its content management system but does not yet have a time frame for completing that effort. Until that effort is completed, FEMA has a mobile website that consumers can access using their mobile devices.

⁵⁵FEMA manages DisasterAssistance.gov, but it is not actually a "FEMA" website. Rather, it was part of an E-Government initiative, and 17 partners were involved in contributing content. FEMA is the managing partner.

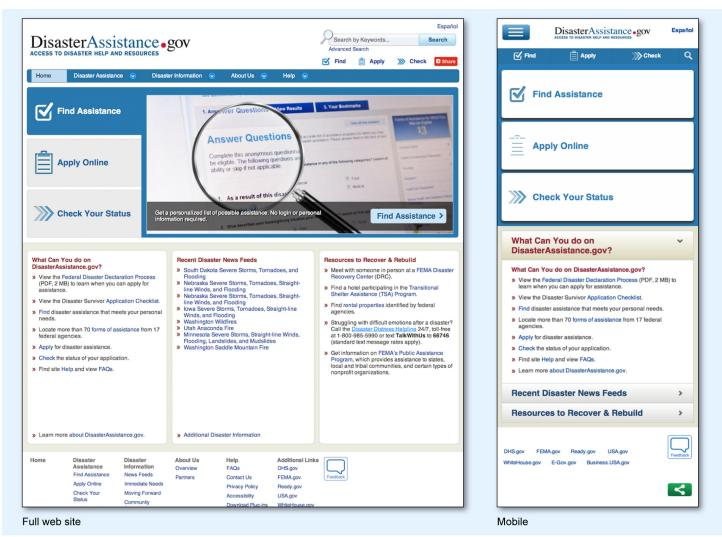


Figure 7: Screen Shots of FEMA's Website as it Appears on Full Screen and on a Mobile Device

Source: Federal Emergency Management Agency (FEMA). | GAO-15-69

Other agencies plan to transition to responsive design but have not yet done so. For example, NWS has developed a separate website for mobile users so that desktop and laptop users access one website while mobile users access another. Mobile users see the same content as those using a desktop or laptop computer, but the text is much smaller because they are seeing it on the smaller screen. However, mobile users can still access the agencies' information and services. NWS recognized that its website was outdated and recently developed a separate website for mobile devices. NWS plans to eventually enhance its main website with responsive design and is revising its requirements for doing so but does not have an estimate for when it will complete the transition. FMC officials noted that its customers adopt technology at a slower pace than other industries; many FMC customers in the shipping industry have not yet transitioned to mobile technology. Nevertheless, FMC plans to incorporate responsive design in its next website upgrade, scheduled for fiscal year 2015.

Developing Native Apps Three agencies within DOT have developed their own "native apps:"

- NHTSA's SaferCar app allows individuals to check for vehicle ratings and vehicle safety defects, as well as locate child car-seat inspection stations when shopping for cars and car seats. SaferCar has been available since March 2013 for Apple devices and since February 2014 for Android devices. NHTSA began developing SaferCar in mid-2012. NHTSA data from January through April 2014 indicated that about 36 percent of the visits were in fact through mobile devices. A NHTSA official estimates that the cost to develop the app exceeds \$350,000 and noted that apps are very costly because they must be updated for each type and version of a device, resulting in additional costs over time.
- The Federal Motor Carrier Safety Administration (FMCSA) developed two apps:
 - The SaferBus app allows consumers to search bus safety performance records and bus company safety results. According to FMCSA officials, they began developing SaferBus in 2011, which became available for Apple devices in March 2012 and for Android devices in February 2013. The funding used to develop it covered a number of other projects; officials estimate that FMCSA spent \$150,000 to develop the initial Apple version and \$300,000 to develop the Android version. They encountered challenges in managing expectations for SaferBus but explained that this is typical when developing apps. Specifically, some stakeholders wanted FMCSA to develop a rating system, similar to NHTSA's rating system used in SaferCar. However, according to the

officials, that type of rating system is outside of FMCSA's legal authority.⁵⁶

- The QC Mobile app retrieves FMCSA's safety compliance and enforcement data on commercial vehicle carriers. FMCSA has not yet released QC Mobile; officials expect to release the app in fall 2014 for both Apple and Android devices. The app cost \$98,000 to develop and will be available for federal and state safety law enforcement officials' use as well as the general public.
- The Federal Railroad Administration (FRA) developed an app that provides consumers publicly available safety data on railroad crossings and also allows users to report inaccuracies with FRA data or contact the operating railroad in the event of an emergency. FRA released the app in June 2013 for Apple devices and released an Android version in August 2014. According to FRA officials, developing the app cost less than \$20,000. Similar to FMCSA, one of the challenges FRA encountered was in managing stakeholders' expectations on requirements for the app. FRA also noted that predicting demand for an app for a particular device is difficult and that this was a challenge in deciding whether to develop the Android version.

FEMA also has a smartphone app available for Apple and Android as well as Blackberry devices. This app links to DisasterAssistance.gov as well as other information on FEMA's websites. FEMA's intent is to provide disaster survivors more ways to access information, particularly after a disaster when there may be no power or Internet connection. According to a FEMA official, a mobile app—when downloaded to a smartphone allows someone to access information, such as an emergency-meeting location or what to do in the event of a disaster, if no Internet access is available.

⁵⁶This app uses data in FMCSA's Statistical Measurement System (SMS). FMCSA includes a disclaimer with the publicly-released SMS scores stating that the data are intended for agency and law enforcement purposes, and readers should not draw safety conclusions about a carrier's safety condition based on the SMS score, but rather the carrier's official safety rating. See GAO, *Federal Motor Carrier Safety: Modifying the Compliance, Safety, Accountability Program Would Improve the Ability to Identify High Risk Carriers*, GAO-14-114 (Washington, D.C.: Feb 3, 2014).

Some agencies have decided, in general, not to develop native apps. For example, the NWS works closely with private entities, such as news organizations, that develop apps using NWS data. As a result, NWS officials hesitate to develop federal government apps that would compete with those developed by the private sector.⁵⁷ Another agency, DOI, prefers to let the market determine what apps the public wants, and allow the private sector to develop them; agency officials believe this is a more efficient use of agency resources. Private sector organizations have developed apps for DOI, such as the Bureau of Land Management's "Yonder" app, which enables outdoor enthusiasts to find and share information about hiking, biking, skiing, and mountain climbing. Nevertheless, a DOI official noted that, in some instances, DOI has developed apps. For example, the National Park Service developed an app for the National Mall and Memorial Sites, which provides tourists with information about historical and cultural sites in Washington, D.C.

Agency Comments

We provided copies of the draft report to OMB, GSA, FCC, Department of Commerce, DOI, Department of Homeland Security, DOT, FMC, and NEA. We also provided Pew Research Center the segment of the draft that discusses Pew's survey data.

OMB, GSA, FCC, the Department of Commerce, DOI, Department of Homeland Security, and DOT all provided technical comments, which we incorporated as appropriate.

The FMC, NEA, and Pew Research Center had no comments on the draft.

We are sending copies of this report to OMB, FCC, Department of Commerce, DOI, Department of Homeland Security, DOT, FMC, NEA, and appropriate congressional committees. In addition, the report will be available at no charge on the GAO website at http://www.gao.gov.

If you or your staff have any questions about this report, please contact me at (202) 512-2834 or goldsteinm@gao.gov. Contact points for our

⁵⁷NWS has, however, begun to develop APIs to ensure the validity of and access to data used by private sector apps.

Offices of Congressional Relations and Public Affairs may be found on the last page of this report. GAO staff who made key contributions to this report are listed in appendix III.

Sincerely yours,

N/att

Mark Goldstein, Director Physical Infrastructure

Appendix I: Objectives, Scope, and Methodology

This report addresses the demographics of mobile device users, including those who use cellphones, smartphones, and tablet computers, as well as how consumers who use these devices are able to access government services. Specifically, we addressed 1) available data about the demographics of mobile users and the factors that might be associated with the increased use of mobile devices; 2) what devices consumers use to access government services and the challenges consumers face when accessing these services via mobile devices; and 3) what actions the federal government has taken to enhance access to government services via mobile devices.

To determine what is known about the demographics of mobile device users, we reviewed reports from the U.S. Census Bureau and the National Telecommunications and Information Administration (NTIA) within the Department of Commerce, the Federal Communications Commission, and the Pew Research Center.¹ To determine the factors that might be associated with the increased use of mobile devices, we conducted a review of literature and then selected, reviewed, and analyzed reports and studies that contained information on factors that might be associated with the increased use of mobile devices. We identified studies for our review through a search of bibliographic databases (including Academic OneFile, PolicyFile, ProQuest, and Social SciSearch) as well as trade publications, industry stakeholder groups, and the Internet. From this search, we screened and identified studies for relevance to our report and selected studies that identified factors that might be associated with the increased use of mobile devices. We also interviewed officials with the Census Bureau and NTIA as well as the Federal Communications Commission (FCC), Pew Research Center, CTIA—the Wireless Association (CTIA),² and Connected Nation,³ as well

¹We determined that Pew Research Center had the best available data for our purposes, based on a review of Census Bureau and Pew Research Center data as well as interviews with the Census Bureau, National Telecommunications and Information Administration (NTIA) and the Federal Communications Commission (FCC).

²CTIA-The Wireless Association is an international nonprofit membership organization that has represented the wireless communications industry since 1984, Membership in the association includes wireless carriers and their suppliers, as well as providers and manufacturers of wireless data and products.

³Connected Nation is a national non-profit 501(c)(3) organization that expands access to and use of broadband Internet and the related technologies. Connected Nation works in multiple states to engage community stakeholders, state leaders, and technology providers to develop and implement technology expansion programs.

as other advocacy organizations such as AARP, American Foundation for the Blind, Living Cities, Older Adults Technology Centers, and Consumer Policy Solutions.

To obtain information on the mobile devices consumers use to access government services, we selected six federal agencies using a stratified random sample to select two departmental-level agencies, two agencies within departments, and two independent agencies. The agencies selected were the Department of the Interior (DOI), Department of Transportation (DOT), Federal Emergency Management Agency (FEMA) within the Department of Homeland Security, National Weather Service (NWS) within the Department of Commerce, Federal Maritime Commission (FMC), and National Endowment for the Arts (NEA). We requested 5 years of online visitor data through Google Analytics from each agency (from 2009 through 2013) on the type of device (smartphone, tablet, or desktop computer⁴) consumers used to access the agencies' main website. The results of this analysis are not generalizable to all federal agencies. To obtain information about the challenges consumers might face when accessing government services using their mobile devices, we interviewed officials from the six agencies mentioned above and the General Services Administration (GSA), as well as officials from consumer and various other advocacy organizations.

To determine actions the federal government has taken to enhance access to government services via mobile devices, we reviewed pertinent federal legislation and guidance pertaining to mobile access to government information and services including: Digital Government: Building a 21st Century Platform to Better Serve the American People which the Office of Management and Budget (OMB) issued in response to the Presidential Memorandum on Building a 21st Century Digital Government⁵ and Section 508 of the Rehabilitation Act, which ensures that individuals with disabilities have access to federal government information and data that are comparable to that provided to the public who are not individuals with disabilities.⁶ We reviewed reports on

⁴Data related to desktop computers also include individuals using laptop computers as Google Analytics does not distinguish between desktops and laptops.

⁵Office of Management and Budget, *Digital Government: Building A 21st Century Platform to Better Serve the American* People (May 23, 2012, Washington, D.C.).

⁶Section 508 of the Rehabilitation Act (29 U.S.C. § 794d), as amended by the Workforce Investment Act of 1998 (Pub. L. No. 105-220) (1998).

activities federal agencies have conducted to comply with milestones included in the *Digital Government Strategy*. We also interviewed officials from GSA, OMB, the Federal Web Managers Council, and the Federal Chief Information Officers (CIO) Council as well as officials from the six selected federal agencies.

We conducted this performance audit from August 2013 to December 2014 in accordance with generally accepted government auditing standards. Those standards require that we plan and perform the audit to obtain sufficient, appropriate evidence to provide a reasonable basis for our findings and conclusions based on our audit objectives. We believe the evidence obtained provides a reasonable basis for our findings and conclusions based on our audit objectives.

Appendix II: Profiles on Selected Agencies

Table 3: Department of the Interior

Federal agency name	U.S. Department of the Interior (DOI)	
Website address	www.doi.gov	
Mission	The U.S. Department of the Interior protects America's natural resources and heritage, honors our cultures and tribal communities, and "supplies the energy to power our future."	
Size	DOI employs approximately 70,000 people across 10 bureaus and several offices. Almost 280,000 volunteers contribute time to support bureau and office missions.	
Breakdown by type of device used to access www.doi.gov in 2013:		
Number of desktop users Number of smartphone users Number of tablet users	5,495,619 visits 768,882 visits 438,077 visits	
Relevant mobile initiatives and improvements related to mobile access	Employed responsive design to optimize its main website, www.doi.gov.	
	• Plans to employ responsive design to DOI bureaus' websites but does not have a timeframe for completing this effort.	

Source: GAO based on agency information. | GAO-15-69

Table 4: Department of Transportation

Federal agency name	U.S. Department of Transportation (DOT)	
Website address	www.dot.gov	
Mission	DOT's mission is to serve the United States by ensuring a fast, safe efficient, accessible and convenient transportation system that meet vital national interest and enhances the quality of life of the America people, today and into the future.	
Size	DOT employs almost 55,000 people in the Office of the Secretary and through 12 operating administrations and bureaus, each with its own management and organizational structure.	
Breakdown by type of device used to access www.dot.gov in 2013:		
Number of desktop users	3,957,311 visits	

Number of desktop users	3,957,311 visits
Number of smartphone users	241,964 visits
Number of tablet users	117,418 visits

Federal agency name	U.S. Department of Transportation (DOT)
Relevant mobile initiatives and improvements related to mobile access	Employed responsive design to optimize its main website, www.dot.gov
	Developed four "native apps" ^a
	 National Highway Traffic Safety Administration's (NHTSA) SaferCar, which allows individuals to check for vehicle safety ratings and vehicle safety defects, as well as locate child car-seat inspection stations when shopping for cars and car seats.
	 Federal Motor Carrier Safety Administration's (FMCSA) SaferBus, which allows consumers to search bus-safety performance records and bus company safety results.
	 FMCSA's QC Mobile, which retrieves safety compliance an enforcement data on commercial motors' drivers, vehicles, and carriers.
	 Federal Railroad Administration's (FRA) grade crossing app, which provides consumers publicly available safety data on railroad crossings and also allows users to report inaccuracies with FRA data or contact the operating railroad in the event of an emergency.

Source: GAO based on agency information. | GAO-15-69

^a"Native apps" are a method of delivering digital services. The "app" is downloaded to a mobile device and runs directly on the mobile device's operating system.

Table 5: Federal Emergency Management Agency (FEMA)

Federal agency name	Federal Emergency Management Agency (FEMA), an agency within the U.S. Department of Homeland Security
Website address	www.fema.gov
Mission	FEMA's mission is to support citizens and first responders to ensure that as a nation we work together to build, sustain, and improve the nation's capability to prepare for, protect against, respond to, recover from, and mitigate all hazards.
Size	FEMA has 14,844 employees across the country at headquarters, 10 regional offices, the National Emergency Training Center, Center for Domestic Preparedness/Noble Training Center and other facilities.
Breakdown by type of device used to access www.fema.gov in 2013:	
Number of desktop users	18 187 673 visit

Number of desktop users	18,187,673 visits
Number of smartphone users	1,879,972 visits
Number of tablet users	1,237,394 visits

Federal agency name	Federal Emergency Management Agency (FEMA), an agency within the U.S. Department of Homeland Security
Relevant mobile initiatives and improvements related to mobile access	 Migrated to a new content management system in July 2012 and launched responsive design on the Disasterassistance.gov website in January 2013.
	 Plans to fully implement responsive design to the rest of FEMA.gov but does not currently have time frames for completing this effort.
	Developed a separate website for mobile.
	• Supports a smartphone app that links to disasterassistance.gov so disaster survivors can access information in the event of power outages and loss of internet connection.
	 Implemented a SMS text message, which alerts disaster assistance survivors of the status of their application and lets them know when to return to the website.

Source: GAO based on agency information. | GAO-15-69

Table 6: National Weather Service

Federal agency's name	The National Weather Service, a component of the National Oceanic and Atmospheric Administration (NOAA). NOAA is an operating unit of the U.S. Department of Commerce.
Website address	www.weather.gov
Mission	The National Weather Service provides weather, water, and climate data, forecasts, and warnings for the protection of life and property and enhancement of the national economy. Each year, NWS collects some 76 billion observations and issues approximately 1.5 million forecasts and 50,000 warnings.
Size	The National Weather Service has approximately 5,000 employees in 122 weather forecast offices, 13 river forecast centers, 9 national centers, and other support offices around the country.
Breakdown by type of device used to access www.weather.gov in 2013: Number of desktop users Number of smartphone users	Not applicable—The National Weather Service began collecting data on smartphone and tablet users in 2014
Number of tablet users	
Relevant mobile initiatives and improvements related to mobile access	Recently developed a separate website for mobile devices.
	 Plans to incorporate responsive design into main website but does not currently have timeframes for completing this effort.
	 Works closely with private entities, such as news organizations, that develop apps using National Weather Service data.
	• Dispatches local weather wireless emergency alerts to mobile devices without the need to download an app or subscribe to a text message service.

Source: GAO based on agency information. | GAO-15-69

Table 7: Federal Maritime Commission

Federal agency name	Federal Maritime Commission
Website address	www.fmc.gov
Mission	The Federal Maritime Commission is the independent federal agency responsible for regulating the U.S. international ocean transportation system for the benefit of U.S. exporters, importers, and the U.S. consumer.
Size	The Federal Maritime Commission has 122 employees.
Breakdown by type of device used to access www.fmc.gov in 2013:	
Number of desktop users Number of smartphone users Number of tablet users	265,960 visits 11,498 visits 6,324 visits
Relevant mobile initiatives and improvements related to mobile access	Plans to employ responsive design in fiscal year 2015

Table 8: National Endowment for the Arts

Federal agency's name	National Endowment for the Arts (NEA)
Website address	www.arts.gov
Mission	The National Endowment for the Arts was established by Congress in 1965 as an independent agency of the federal government. To date, the NEA has awarded more than \$4 billion to support artistic excellence, creativity, and innovation for the benefit of individuals and communities. The NEA extends its work through partnerships with state arts agencies, local leaders, other federal agencies, and the philanthropic sector.
Size	The National Endowment for the Arts has 151 employees.
Breakdown by type of device used to access www.arts.gov in 2013:	
Number of desktop users Number of smartphone users Number of tablet users	1,408,835 visits 190,329 visits 97,603 visits
Relevant mobile initiatives and improvements related to mobile	Has optimized www.arts.gov using responsive design
access	 Supports grant applicants by providing them mobile access to information on grants, including guidelines and available grants, as well as on their grant status.
	• Updated website to include podcasts and blogging capabilities so that mobile devices can access podcasts and blogs.

Source: GAO based on agency information. | GAO-15-69

Appendix III: GAO Contact and Staff Acknowledgments

GAO Contact	Mark L. Goldstein, (202) 512-2834 or goldsteinm@gao.gov
Staff Acknowledgments	In addition to the contact named above, Raymond Sendejas (Assistant Director), Pedro Almoguera, Leia Dickerson, Lynn Filla-Clark, Cody Goebel, David Hooper, Sarah Kaczmarek, Joshua H. Ormond, Tina Paek, Amy Rosewarne, Michael Silver, James R. Sweetman, Jr., Larry Thomas, and Hai Tran made key contributions to this report.

GAO's Mission	The Government Accountability Office, the audit, evaluation, and investigative arm of Congress, exists to support Congress in meeting its constitutional responsibilities and to help improve the performance and accountability of the federal government for the American people. GAO examines the use of public funds; evaluates federal programs and policies; and provides analyses, recommendations, and other assistance to help Congress make informed oversight, policy, and funding decisions. GAO's commitment to good government is reflected in its core values of accountability, integrity, and reliability.
Obtaining Copies of GAO Reports and Testimony	The fastest and easiest way to obtain copies of GAO documents at no cost is through GAO's website (http://www.gao.gov). Each weekday afternoon, GAO posts on its website newly released reports, testimony, and correspondence. To have GAO e-mail you a list of newly posted products, go to http://www.gao.gov and select "E-mail Updates."
Order by Phone	The price of each GAO publication reflects GAO's actual cost of production and distribution and depends on the number of pages in the publication and whether the publication is printed in color or black and white. Pricing and ordering information is posted on GAO's website, http://www.gao.gov/ordering.htm.
	Place orders by calling (202) 512-6000, toll free (866) 801-7077, or TDD (202) 512-2537.
	Orders may be paid for using American Express, Discover Card, MasterCard, Visa, check, or money order. Call for additional information.
Connect with GAO	Connect with GAO on Facebook, Flickr, Twitter, and YouTube. Subscribe to our RSS Feeds or E-mail Updates. Listen to our Podcasts. Visit GAO on the web at www.gao.gov.
To Report Fraud,	Contact:
Waste, and Abuse in Federal Programs	Website: http://www.gao.gov/fraudnet/fraudnet.htm E-mail: fraudnet@gao.gov Automated answering system: (800) 424-5454 or (202) 512-7470
Congressional Relations	Katherine Siggerud, Managing Director, siggerudk@gao.gov, (202) 512- 4400, U.S. Government Accountability Office, 441 G Street NW, Room 7125, Washington, DC 20548
Public Affairs	Chuck Young, Managing Director, youngc1@gao.gov, (202) 512-4800 U.S. Government Accountability Office, 441 G Street NW, Room 7149 Washington, DC 20548