

August 2004

# AIR TRAFFIC CONTROL

System Management Capabilities Improved, but More Can Be Done to Institutionalize Improvements





Highlights of GAO-04-901, a report to congressional committees

#### Why GAO Did This Study

Since 1981, the Federal Aviation Administration (FAA) has been working to modernize its aging air traffic control (ATC) system. Individual projects have suffered cost increases, schedule delays, and performance shortfalls of large proportions, leading GAO to designate the program a high-risk information technology initiative in 1995. Because the program remains a high risk initiative, GAO was requested to assess FAA's progress in several information technology management areas. This report, one in a series responding to that request, has two objectives: (1) to evaluate FAA's capabilities for developing and acquiring software and systems on its ATC modernization program and (2) to assess the actions FAA has under way to improve these capabilities.

#### What GAO Recommends

GAO is making recommendations to the Secretary of Transportation to address specific weaknesses and to institutionalize FAA's process improvement initiatives by establishing a policy and plans for implementing and overseeing process improvement initiatives.

In commenting on a draft of this report, agency officials generally agreed with GAO's recommendations. They also provided technical corrections, which were incorporated as appropriate.

#### www.gao.gov/cgi-bin/getrpt?GAO-04-901.

To view the full product, including the scope and methodology, click on the link above. For more information, contact Dave Powner at (202) 512-9286 or pownerd@gao.gov.

# AIR TRAFFIC CONTROL

# System Management Capabilities Improved, but More Can Be Done to Institutionalize Improvements

#### What GAO Found

FAA has made progress in improving its capabilities for acquiring softwareintensive systems, but some areas still need improvement. GAO had previously reported in 1997 that FAA's processes for acquiring software were ad hoc and sometimes chaotic. Focusing on four mission critical air traffic projects, GAO's current review assessed system and software management practices in numerous key areas such as project planning, risk management, and requirements development. GAO found that these projects were generally performing most of the desired practices: of the 900 individual practices evaluated, 83 percent were largely or fully implemented. The projects were generally strong in several areas such as project planning, requirements management, and identifying technical solutions. However, there were recurring weaknesses in the areas of measurement and analysis, guality assurance, and verification. These weaknesses hinder FAA from consistently and effectively managing its mission critical systems and increase the risk of cost overruns, schedule delays, and performance shortfalls.

To improve its software and system management capabilities, FAA has undertaken a rigorous process improvement initiative. In response to earlier GAO recommendations, in 1999, FAA established a centralized process improvement office, which has worked to help FAA organizations and projects to improve processes through the use of a standard model, the integrated Capability Maturity Model. This model, which is a broad model that integrates multiple maturity models, is used to assess the maturity of FAA's software and systems capabilities. The projects that have adopted the model have demonstrated growth in the maturity of their processes, and more and more projects have adopted the model. However, the agency does not require the use of this process improvement method. To date, less than half of FAA's major ATC projects have used this method, and the recurring weaknesses we identified in our project-specific evaluations are due in part to the choices these projects were given in deciding whether to and how to adopt this process improvement initiative. Further, as a result of reorganizing its ATC organizations to a performance-based organization, FAA is reconsidering prior policies, and it is not yet clear that process improvement will continue to be a priority. Without a strong senior-level commitment to process improvement and a consistent, institutionalized approach to implementing and evaluating it, FAA cannot ensure that key projects will continue to improve systems acquisition and development capabilities. As a result, FAA will continue to risk the project management problems—including cost overruns, schedule delays, and performance shortfalls—that have plagued past acquisitions.

# Contents

Letter		1
Executive Summary		3
Executive Summary	Purpose	3
	Background	3
	Results in Brief	4
	Principal Findings	6
	Recommendations for Executive Action	10
	Agency Comments	11
Chapter 1		12
Introduction	Overview of ATC	12
Infoduction	FAA's ATC Modernization Is a High-Risk Initiative	13
	Prior Report Noted Weaknesses in FAA's Software Acquisition	
	Capabilities	14
	FAA Is Changing Its Approach to ATC Management	15
	The Capability Maturity Model Integration Provides a Means of	
	Assessing an Organization's Ability to Manage Software and	10
	System Acquisition and Development	16
	Objectives, Scope, and Methodology	21
Chapter 2		25
FAA Is Performing		
Č		
Most Project Planning		
Practices, but It Is Not		
Yet Fully Managing the		
Process		

Chapter 3
FAA Is Performing
Most Project
Monitoring and Control
Practices, but It Is Not
Yet Fully Managing the
Process

Chapter 4 FAA Is Performing Most Risk Management Practices, but It Is Not Yet Fully Managing the Process

Chapter 5
FAA Is Performing
Requirements
Development
Practices, but It Is Not
Yet Fully Managing the
Process

Chapter 6 FAA Is Performing Requirements Management Practices, but It Is Not Yet Fully Managing the Process 36

47

58

72

Chapter 7
FAA Is Performing
Most Technical
Solution Practices, but
It Is Not Yet Fully
Managing the Process
0.0

Chapter 8 FAA Is Performing Product Integration Practices, but It Is Not Yet Fully Managing the Process

Chapter 9 FAA Is Not Performing Key Verification Practices or Fully Managing the Process

Chapter 10 FAA Is Performing Validation Practices, but It Is Not Yet Fully Managing the Process 82

93

102

113

Chapter 11 FAA Is Performing Most Configuration Management Practices, but It Is Not Yet Fully Managing the Process	123
Chapter 12 FAA Is Not Performing Key Process and Product Quality Assurance Practices or Managing the Process	134
Chapter 13 FAA Is Not Performing Most Measurement and Analysis Practices or Managing the Process	145
Chapter 14 FAA Is Performing Supplier Agreement Management Practices, but It Is Not Yet Fully Managing the Process	156

Chapter 15 FAA Is Performing Deployment, Transition, and Disposal Practices, but It Is Not Yet Fully Managing the Process		163
Chapter 16 FAA's Process Improvement Initiative Has Matured, but It Is Not Yet Institutionalized	FAA's Process Improvement Initiative Has Matured FAA Has Not Yet Institutionalized Process Improvement in Its ATC Organizations	170 170 172
Chapter 17 Conclusions and Recommendations	Conclusions Recommendations for Executive Action Agency Comments	175 175 175 175 176
Appendix		
Appendix I:	<b>GAO Contacts and Staff Acknowledgments</b> GAO Contacts Staff Acknowledgments	177 177 177
Tables	Table 1:CMMI Process AreasTable 2:FAA Projects That GAO Assessed Using CMMITable 3:Process Areas Assessed on Four ATC ProjectsTable 4:Four Projects' Appraisal Results in Project PlanningTable 5:VSCS Project Planning: Detailed Findings on Level 1Goals and PracticesGoals and PracticesTable 6:VSCS Project Planning: Detailed Findings on Level 2Goals and Practices	18 22 23 26 28 28

Table 7:	ERAM Project Planning: Detailed Findings on Level 1 Goals and Practices	30
Table 8:	ERAM Project Planning: Detailed Findings on Level 2 Goals and Practices	31
Table 9:	ITWS Project Planning: Detailed Findings on Level 1 Goals and Practices	32
Table 10:	ITWS Project Planning: Detailed Findings on Level 2 Goals and Practices	33
Table 11:	ASDE-X Project Planning: Detailed Findings on Level 1 Goals and Practices	34
Table 12:	ASDE-X Project Planning: Detailed Findings on Level 2 Goals and Practices	35
Table 13:	Four Projects' Appraisal Results in Project Monitoring and Control	37
Table 14:	VSCS Project Monitoring and Control: Detailed Findings on Level 1 Goals and Practices	39
Table 15:	VSCS Project Monitoring and Control: Detailed Findings on Level 2 Goals and Practices	40
Table 16:	ERAM Project Monitoring and Control: Detailed Findings on Level 1 Goals and Practices	41
Table 17:	ERAM Project Monitoring and Control: Detailed Findings on Level 2 Goals and Practices	42
Table 18:	ITWS Project Monitoring and Control: Detailed Findings on Level 1 Goals and Practices	43
Table 19:	ITWS Project Monitoring and Control: Detailed Findings on Level 2 Goals and Practices	44
Table 20:	ASDE-X Project Monitoring and Control: Detailed Findings on Level 1 Goals and Practices	45
Table 21:	ASDE-X Project Monitoring and Control: Detailed Findings on Level 2 Goals and Practices	46
Table 22: Table 23:	Four Projects' Appraisal Results in Risk Management VSCS Risk Management: Detailed Findings on Level 1	48
Table 24:	Goals and Practices VSCS Risk Management: Detailed Findings on Level 2	50
Table 25:	Goals and Practices ERAM Risk Management: Detailed Findings on Level 1 Goals and Practices	51 52
Table 26:	ERAM Risk Management: Detailed Findings on Level 2 Goals and Practices	52 53
Table 27:	ITWS Risk Management: Detailed Findings on Level 1 Goals and Practices	55 54

Table 28:	ITWS Risk Management: Detailed Findings on Level 2	
	Goals and Practices	55
Table 29:	ASDE-X Risk Management: Detailed Findings on Level 1	56
<b>T-1-1-90</b>	Goals and Practices	90
Table 30:	ASDE-X Risk Management: Detailed Findings on Level 2 Goals and Practices	57
Table 31:		01
Table 51.	Four Projects' Appraisal Results in Requirements Development	59
Table 22.	÷	00
Table 32:	VSCS Requirements Development: Detailed Findings on Level 1 Goals and Practices	61
Table 99.		01
Table 33:	VSCS Requirements Development: Detailed Findings on Level 2 Goals and Practices	62
Table 94.		02
Table 34:	ERAM Requirements Development: Detailed Findings on Level 1 Goals and Practices	64
Table 95.		04
Table 35:	ERAM Requirements Development: Detailed Findings on	65
Table 96.	Level 2 Goals and Practices	60
Table 36:	ITWS Requirements Development: Detailed Findings on Level 1 Goals and Practices	66
<b>T-1-1-97</b>		00
Table 37:	ITWS Requirements Development: Detailed Findings on Level 2 Goals and Practices	67
Table 90.		07
Table 38:	ASDE-X Requirements Development: Detailed Findings	60
Table 20.	on Level 1 Goals and Practices	69
Table 39:	ASDE-X Requirements Development: Detailed Findings	70
<b>T-1-1-40</b>	on Level 2 Goals and Practices	70
Table 40:	Four Projects' Appraisal Results in Requirements	73
Table 41.	Management VSCS Deguingments Management: Detailed Findings on	(3
Table 41:	VSCS Requirements Management: Detailed Findings on	
Table 49.	Level 1 Goals and Practices	75
Table 42:	VSCS Requirements Management: Detailed Findings on Level 2 Goals and Practices	75
Table 49.		(9
Table 43:	ERAM Requirements Management: Detailed Findings on Level 1 Goals and Practices	76
Table 44:		70
Table 44:	ERAM Requirements Management: Detailed Findings on Level 2 Goals and Practices	77
Table 45:		( (
Table 45.	ITWS Requirements Management: Detailed Findings on Level 1 Goals and Practices	78
Table 46:	ITWS Requirements Management: Detailed Findings on	10
Table 40.	Level 2 Goals and Practices	78
Table 47:		10
1able 47:	ASDE-X Requirements Management: Detailed Findings on Level 1 Goals and Practices	80
Table 48:		00
1able 40:	ASDE-X Requirements Management: Detailed Findings	00
	on Level 2 Goals and Practices	80

Table 49:	Four Projects' Appraisal Results in Technical Solution	83
Table 50:	VSCS Technical Solution: Detailed Findings on Level 1 Goals and Practices	85
Table 51:	VSCS Technical Solution: Detailed Findings on Level 2 Goals and Practices	85
Table 52:	ERAM Technical Solution: Detailed Findings on Level 1 Goals and Practices	87
Table 53:	ERAM Technical Solution: Detailed Findings on Level 2 Goals and Practices	87
Table 54:	ITWS Technical Solution: Detailed Findings on Level 1 Goals and Practices	89
Table 55:	ITWS Technical Solution: Detailed Findings on Level 2 Goals and Practices	90
Table 56:	ASDE-X Technical Solution: Detailed Findings on Level 1 Goals and Practices	91
Table 57:	ASDE-X Technical Solution: Detailed Findings on Level 2 Goals and Practices	92
Table 58:	Three Projects' Appraisal Results in Product Integration	92 94
Table 59:	VSCS Product Integration: Detailed Findings on Level 1 Goals and Practices	94 96
Table 60:	VSCS Product Integration: Detailed Findings on Level 2 Goals and Practices	90 97
Table 61:	ITWS Product Integration: Detailed Findings on Level 1 Goals and Practices	97 98
Table 62:	ITWS Product Integration: Detailed Findings on Level 2 Goals and Practices	99
Table 63:	ASDE-X Product Integration: Detailed Findings on Level	100
Table 64:	ASDE-X Product Integration: Detailed Findings on Level	100
Table 65: Table 66:		103
Table 67:		105
Table 68:		105
	and Practices	107
Table 69:	ERAM Verification: Detailed Findings on Level 2 Goals and Practices	107

Table 70:	ITWS Verification: Detailed Findings on Level 1 Goals and Practices	109
Table 71:	ITWS Verification: Detailed Findings on Level 2 Goals and Practices	109
Table 72:	ASDE-X Verification: Detailed Findings on Level 1 Goals and Practices	105
Table 73:	ASDE-X Verification: Detailed Findings on Level 2 Goals and Practices	111
Table 74:	Four Projects' Appraisal Results in Validation	111
Table 75:	VSCS Validation: Detailed Findings on Level 1 Goals and Practices	114
Table 76:	VSCS Validation: Detailed Findings on Level 2 Goals and Practices	116
Table 77:	ERAM Validation: Detailed Findings on Level 1 Goals and Practices	118
Table 78:	ERAM Validation: Detailed Findings on Level 2 Goals and Practices	118
Table 79:	ITWS Validation: Detailed Findings on Level 1 Goals and Practices	120
Table 80:	ITWS Validation: Detailed Findings on Level 2 Goals and Practices	120
Table 81:	ASDE-X Validation: Detailed Findings on Level 1 Goals and Practices	120
Table 82:	ASDE-X Validation: Detailed Findings on Level 2 Goals and Practices	122
Table 83:	Four Projects' Appraisal Results in Configuration Management	124
Table 84:	VSCS Configuration Management: Detailed Findings on Level 1 Goals and Practices	126
Table 85:	VSCS Configuration Management: Detailed Findings on Level 2 Goals and Practices	127
Table 86:	ERAM Configuration Management: Detailed Findings on Level 1 Goals and Practices	128
Table 87:	ERAM Configuration Management: Detailed Findings on Level 2 Goals and Practices	129
Table 88:	ITWS Configuration Management: Detailed Findings on Level 1 Goals and Practices	130
Table 89:	ITWS Configuration Management: Detailed Findings on Level 2 Goals and Practices	131
Table 90:	ASDE-X Configuration Management: Detailed Findings	
	on Level 1 Goals and Practices	132

Table 91:	ASDE-X Configuration Management: Detailed Findings	
	on Level 2 Goals and Practices	132
Table 92:	Four Projects' Appraisal Results in Process and Product	
	Quality Assurance	135
Table 93:	VSCS Process and Product Quality Assurance: Detailed	
	Findings on Level 1 Goals and Practices	137
Table 94:	VSCS Process and Product Quality Assurance: Detailed	
	Findings on Level 2 Goals and Practices	137
Table 95:	ERAM Process and Product Quality Assurance: Detailed	
	Findings on Level 1 Goals and Practices	139
Table 96:	ERAM Process and Product Quality Assurance: Detailed	
	Findings on Level 2 Goals and Practices	139
Table 97:	ITWS Process and Product Quality Assurance: Detailed	
	Findings on Level 1 Goals and Practices	141
Table 98:	ITWS Process and Product Quality Assurance: Detailed	
	Findings on Level 2 Goals and Practices	141
Table 99:	ASDE-X Process and Product Quality Assurance:	
	Detailed Findings on Level 1 Goals and Practices	143
Table 100:	ASDE-X Process and Product Quality Assurance:	
	Detailed Findings on Level 2 Goals and Practices	143
Table 101:	Four Projects' Appraisal Results in Measurement and	
	Analysis	146
Table 102:	VSCS Measurement and Analysis: Detailed Findings on	
	Level 1 Goals and Practices	148
Table 103:	VSCS Measurement and Analysis: Detailed Findings on	
	Level 2 Goals and Practices	149
Table 104:	ERAM Measurement and Analysis: Detailed Findings on	
	Level 1 Goals and Practices	150
Table 105:	ERAM Measurement and Analysis: Detailed Findings on	
	Level 2 Goals and Practices	151
Table 106:	ITWS Measurement and Analysis: Detailed Findings on	
	Level 1 Goals and Practices	152
Table 107:	ITWS Measurement and Analysis: Detailed Findings on	
	Level 2 Goals and Practices	153
Table 108:	ASDE-X Measurement and Analysis: Detailed Findings	
	on Level 1 Goals and Practices	154
Table 109:	ASDE-X Measurement and Analysis: Detailed Findings	
	on Level 2 Goals and Practices	155
Table 110:	Two Projects' Appraisal Results in Supplier Agreement	
	Management	157
Table 111:	ERAM Supplier Agreement Management: Detailed	
	Findings on Level 1 Goals and Practices	159

Figures

Tab	ble 112: ERAM Supplier Agreement Management: Detailed	
	Findings on Level 2 Goals and Practices	160
Tab	ble 113: ASDE-X Supplier Agreement Management: Detailed	
	Findings on Level 1 Goals and Practices	161
Tab	ble 114: ASDE-X Supplier Agreement Management: Detailed	
	Findings on Level 2 Goals and Practices	162
Tab	ble 115: Two Projects' Appraisal Results in Deployment,	
	Transition, and Disposal	164
Tab	ble 116: ITWS Deployment, Transition, and Disposal: Detailed	
	Findings on Level 1 Goals and Practices	166
Tab	ble 117: ITWS Deployment, Transition, and Disposal: Detailed	
	Findings on Level 2 Goals and Practices	167
Tab	ble 118: ASDE-X Deployment, Transition, and Disposal: Detailed	
	Findings on Level 1 Goals and Practices	168
Tab	ble 119: ASDE-X Deployment, Transition, and Disposal: Detailed	
	Findings on Level 2 Goals and Practices	169
Fig	gure 1: Percentage of Fully, Largely, Partially and Not	
	Implemented Practices for All Four Projects	8
Fig	ure 2: Summary of the ATC over the Continental United States	
	and Oceans	13
Fig	ure 3: CMMI Capability Levels	20
Fig	ure 4: Four Projects' Capability Levels in Project Planning	26
	ure 5: Four Projects' Capability Levels in Project Monitoring	
	and Control	37
Fig	gure 6: Four Projects' Capability Levels in Risk Management	48
Fig	ure 7: Four Projects' Capability Levels in Requirements	
	Development	59
Fig	ure 8: Four Projects' Capability Levels in Requirements	
	Management	73
Fig	gure 9: Four Projects' Capability Levels in Technical Solution	83
Fig	gure 10: Three Projects' Capability Levels in Product	
	Integration	94
Fig	gure 11: Four Projects' Capability Levels in Verification	103
Fig	gure 12: Four Projects' Capability Levels in Validation	114
Fig	gure 13: Four Projects' Capability Levels in Configuration	
	Management	124
Fig	gure 14: Four Projects' Capability Levels in Process and Product	
	Quality Assurance	135
Fig	gure 15: Four Projects' Capability Levels in Measurement and	
	Analysis	146

Figure 16: Two Projects' Capability Levels in Supplier Agreement	
Management	157
Figure 17: Two Projects' Capability Levels in Deployment,	
Transition, and Disposal	164

Contents

#### Abbreviations

ASDE-X	Airport Surface Detection Equipment–Model X
ATC	air traffic control
CMMI	Capability Maturity Model Integration
ERAM	En Route Automation Modernization
FAA	Federal Aviation Administration
iCMM	integrated Capability Maturity Model
ITWS	Integrated Terminal Weather System
SEI	Software Engineering Institute
VSCS	Voice Switching and Control System

This is a work of the U.S. government and is not subject to copyright protection in the United States. It may be reproduced and distributed in its entirety without further permission from GAO. However, because this work may contain copyrighted images or other material, permission from the copyright holder may be necessary if you wish to reproduce this material separately.



United States Government Accountability Office Washington, D.C. 20548

August 20, 2004

The Honorable Tom Davis Chairman, Committee on Government Reform House of Representatives

The Honorable Adam Putnam Chairman, Subcommittee on Technology, Information Policy, Intergovernmental Relations and Census Committee on Government Reform House of Representatives

The accompanying report is one in a series of reports responding to your request that we review the information technology management processes that the Federal Aviation Administration (FAA) uses to manage its air traffic control modernization. This report discusses our assessment of the department's capabilities to develop and acquire software and systems, as well as actions FAA has under way to improve these capabilities. We are making recommendations to the Secretary of Transportation to assist the agency in improving these capabilities.

As agreed with your staffs, unless you publicly announce its contents earlier, we plan no further distribution of this report until 30 days from the date on the report. At that time, we will send copies of the report to the Secretary of Transportation, the Administrator of the Federal Aviation Administration, and other congressional committees. Copies will also be made available at our Web site at www.gao.gov. If you have any questions or wish to discuss the issues in this report, please contact David Powner at (202) 512-9286 or by e-mail at PownerD@gao.gov, or Keith Rhodes at (202) 512-6412 or by e-mail at RhodesK@gao.gov. Additional GAO contact and staff acknowledgements are listed in appendix I.

David a. Por

David A. Powner Director, Information Technology Management Issues

GM/lls

Keith Rhodes Chief Technologist

# **Executive Summary**

Purpose	In 1981, the Federal Aviation Administration (FAA) initiated an ambitious effort to modernize its aging air traffic control (ATC) system to enhance the safety, capacity, and efficiency of the national airspace system. Over the ensuing years, individual FAA modernization projects suffered cost increases, schedule delays, and performance shortfalls of large proportions. In 1995, GAO designated the modernization program as a high-risk information technology initiative because of its size, complexity, cost, and problem-plagued past.
	Recognizing that FAA's ATC modernization remained a high-risk information technology initiative in 2003, <sup>1</sup> the Chairman of the House Committee on Government Reform and the Chairman of that Committee's Subcommittee on Technology, Information Policy, Intergovernmental Relations and the Census asked GAO to assess FAA's progress in several information technology management areas. This report is one in a series of reports responding to that request. The objectives of this review are (1) to evaluate FAA's capabilities for developing and acquiring software and systems on its ATC modernization program and (2) to assess the actions FAA has under way to improve these capabilities.
Background	To accommodate forecasted growth in air traffic and to replace aging equipment, in 1981, FAA embarked on an ambitious ATC modernization program. This modernization effort includes the acquisition of new radar, navigation, communication, and information processing systems, as well as new ATC facilities, and is expected to cost \$51 billion through 2007. FAA has spent over \$35 billion on this effort to date.
	Quality software and systems are essential to FAA's ATC modernization program, and the quality of this software and these systems is governed by the value and maturity of the processes involved in acquiring, developing, managing, and maintaining them. Carnegie Mellon University's Software Engineering Institute, recognized for its expertise in software and system processes, has developed the Capability Maturity Model <sup>®</sup> Integration

<sup>&</sup>lt;sup>1</sup>U.S. General Accounting Office, *High-Risk Series: An Update*, GAO-03-119 (Washington, D.C.: January 2003).

 $(CMMI^{SM})^2$  and a CMMI appraisal methodology<sup>3</sup> to evaluate, improve, and manage system and software development processes. The CMMI model and appraisal methodology provide a logical framework for measuring and improving key processes needed for achieving quality software and systems.

In brief, the CMMI appraisal methodology calls for assessing up to 25 different process areas-clusters of related activities such as project planning, requirements management, and quality assurance-by determining whether key practices are implemented and whether overarching goals are satisfied. Successful implementation of these practices and satisfaction of these goals result in the achievement of successive capability levels. CMMI capability levels range from 0 to 5, with level 0 meaning that the process is either not performed or partially performed; level 1 meaning that the basic process is performed; level 2 meaning that the process is managed; level 3 meaning that the process is defined throughout the organization; level 4 meaning that the process is quantitatively managed; and level 5 meaning that the process is optimized. Using the CMMI model and appraisal methodology, GAO specialists, trained by the Software Engineering Institute, evaluated four FAA projects' capabilities in 12 to 14 process areas.<sup>4</sup> (See ch. 1 of this report for more detailed information on GAO's scope and methodology.)

### Results in Brief

FAA has made progress in improving its capabilities for acquiring softwareintensive systems, but there are still areas that need improvement. In a 1997 report, GAO found that FAA's processes for acquiring software were ad hoc and sometimes chaotic.<sup>5</sup> However, currently, FAA projects that GAO reviewed are performing most of the desired system and software management practices. GAO appraised four different air traffic projects in 12 to 14 different process areas through capability level 2 and found that

<sup>2</sup>CMM<sup>®</sup>, Capability Maturity Model, and Capability Maturity Modeling are registered in the U.S. Patent and Trademark Office. CMMI<sup>SM</sup> is a service mark of Carnegie Mellon University.

<sup>3</sup>Standard CMMI Appraisal Methodology for Process Improvement.

<sup>4</sup>Not all process areas are relevant to all stages of development. The number of process areas evaluated varied, depending on each project's stage of development.

<sup>5</sup>U.S. General Accounting Office, *Air Traffic Control: Immature Software Acquisition Processes Increase FAA Acquisition Risks*, GAO/AIMD-97-47 (Washington, D.C.: Mar. 21, 1997). capability levels varied from level 0 to level 2. Despite these varied capability levels, many practices are being performed. Of the 900 individual practices evaluated, 83 percent were largely or fully implemented. The projects generally performed key practices in project planning, project monitoring and control, risk management, configuration management, requirements development, requirements management, validation, identifying technical solutions, deployment, and managing supplier agreements.<sup>6</sup> Nevertheless, there were several recurring weaknesses in the areas of measurement and analysis, quality assurance, and verification. These weaknesses prevent FAA from consistently and effectively managing its mission critical systems and increase the risk of cost overruns, schedule delays, and performance shortfalls.

FAA's process improvement initiative has matured in rigor and scope, but more can be done to ensure continued improvement in the ATC organization. In response to GAO's prior recommendations, in 1999, FAA established a centralized process improvement office that reports to the Chief Information Officer. This office developed an FAA integrated capability maturity model (iCMM), a model that is similar to the CMMI, but crafted to include international standards as well as multiple capability maturity models. Over the past several years, the process improvement office has revised and improved the iCMM model, trained over 7,000 FAA personnel in using the model, guided FAA organizations and projects in using the model, and evaluated the process maturity of projects that adopted the model. Further, since its inception, the number of projects that adopted the iCMM process improvement model has grown, and the projects that adopted the model have demonstrated growth in the maturity of their processes. However, the agency does not require the use of this process improvement method, nor has it mandated which core process areas to work on. The recurring weaknesses that GAO identified in its project-specific evaluations are due in part to the choices these projects were given in deciding whether to and how to adopt process improvement initiatives. Further, as a result of reorganizing its ATC organizations to a performance-based organization,<sup>7</sup> FAA is reconsidering prior policies, and it is not yet clear that process improvement will continue to be a priority. Without a strong senior-level commitment to process improvement, and a

<sup>&</sup>lt;sup>6</sup>These and other system management process areas are described in chapter 1.

<sup>&</sup>lt;sup>7</sup>A performance-based organization is an organization that commits to clear management objectives, measurable goals, customer service standards, and specific targets for improved performance.

consistent, institutionalized approach to implementing and evaluating process improvement, FAA cannot ensure that key projects will continue to make progress in improving systems acquisition and development capabilities, and the agency cannot proceed to more advanced capability levels, which focus on organizationwide management of processes. As a result, FAA continues to risk the project management problems—including cost overruns, schedule delays, and performance shortfalls—that have plagued past acquisitions.

We are recommending to the Secretary of Transportation that the FAA address specific weaknesses and institutionalize its process improvement initiatives by establishing a policy and plans for implementing and overseeing process improvement initiatives. In commenting on a draft of this report, agency officials generally agreed with our recommendations. Officials also provided technical corrections, which we have incorporated into this report as appropriate.

# **Principal Findings**

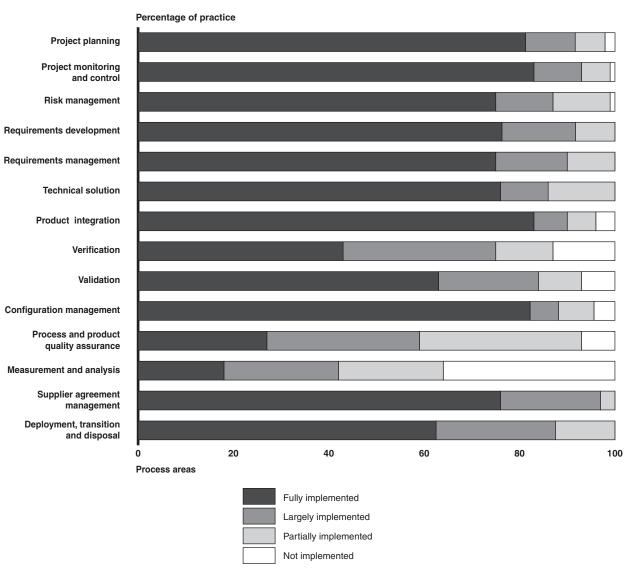
FAA Projects Are Performing Many System Management and Acquisition Practices, but They Are Not Yet Fully Managing Most of the Processes Since GAO's 1997 report, FAA has made considerable progress in improving its processes for acquiring and developing software and systems. In a prior report, GAO found that FAA's processes for acquiring software were ad hoc and sometimes chaotic. Currently, FAA projects are performing many of the desired system and software management practices. However, there are still areas for improvement.

GAO appraised four mission critical air traffic projects in 12 to 14 different process areas and found that capability levels varied among projects and process areas. Each of the four projects achieved a rating of capability level 1, or "performed," in eight or more process areas but also achieved a capability level 0 in one or more process areas. Additionally, two projects achieved a rating of capability level 2, or "managed," in one or more process areas.

Despite these varied capability scores, many practices are being performed. Of the 900 individual practices evaluated, 83 percent were largely or fully implemented. The other 17 percent of the practices were either partially or not implemented. Although there was not complete consistency among projects, the projects GAO reviewed were strongest in project planning, project monitoring and control, risk management, configuration management, requirements development, requirements management, validation, identifying technical solutions, deployment, and managing supplier agreements. However, there were several recurring weaknesses in the areas of measurement and analysis, quality assurance, and verification. These weaknesses inhibit FAA's ability to consistently achieve a managed level of performance.

Figure 1 shows the number of practices that GAO found to be fully, largely, partially, and not implemented on all four projects.

Figure 1: Percentage of Fully, Largely, Partially and Not Implemented Practices for All Four Projects



Source: GAO.

FAA's Process Improvement Initiative Has Matured, but It Is Not Yet Institutionalized	Over the past several years, FAA has made considerable progress in improving its processes for acquiring and developing software and systems, but more can be done to ensure continued improvement in the new Air Traffic Organization.
	Acting on GAO's prior recommendations, FAA established in 1999 a centralized process improvement office that reports directly to the Chief Information Officer. This office led the government in an effort to integrate various standards and models into a single maturity model, the iCMM. The Chief Information Officer's process improvement office also developed and sponsored iCMM-related training, and by late 2003, it had trained over 7,000 participants. This training ranges from overviews on how to use the model to more focused courses in such specific process areas as quality assurance, configuration management, and project management. The office also guides FAA organizations in using the model and leads appraisal teams in evaluating the process maturity of the projects and organizations that adopted the model.
	In addition to the Chief Information Officer–sponsored process improvement efforts, several of FAA's business areas, including the business areas with responsibility for ATC system acquisitions and operations, endorsed and set goals for process improvement activities using the iCMM. As a result, there has been a continuing growth over the years in the number of individual projects and umbrella organizations that adopted process improvement and the iCMM model. Additionally, these projects and organizations have demonstrated improvements in process maturity. In internal surveys, the programs and organizations pursuing process improvement have consistently reported enhanced productivity, higher quality, increased ability to predict schedules and resources, higher morale, and better communication and teamwork.
	However, more can be done to ensure continued improvement in the ATC organization. In order to achieve advanced system management capabilities and to gain the benefits of more mature processes, leading organizations institutionalize process improvement initiatives. Specifically, these organizations provide senior-level endorsement and enforcement of process improvement initiatives and strive for consistency in the adoption of process improvement efforts.
	In recent years, FAA's air traffic control–related organizations have encouraged process improvement through the iCMM model, but individual

projects' use of the model has been voluntary. That is, individual project

	teams could determine whether or not they would implement the model and which process areas to work on. In addition, project teams could decide when, if ever, to seek an appraisal of their progress in implementing the model. As a result, individual projects are making uneven progress. To date, less than half of the projects listed in FAA's system architecture have sought appraisals in at least one process area. Further, the recurring weaknesses GAO identified in its project-specific evaluations are due in part to the leeway these projects were given in adopting process improvement initiatives. Weaknesses in key processes could lead to systems that do not meet the users' needs, exceed estimated costs, or take longer than expected to complete.
	Currently, FAA's commitment to its process improvement initiative is not certain because the agency is undergoing a reorganization of its ATC business areas. FAA recently moved its air traffic–related organizations into a single, performance-based organization under the direction of a Chief Operating Officer. The Chief Operating Officer is currently reevaluating all policies and processes, and he plans to issue new acquisition guidance in coming months. Unless the Chief Operating Officer demonstrates a strong commitment to process improvement and establishes a consistent, institutionalized approach to implementing and evaluating this process improvement, FAA risks taking a major step backwards in its capabilities for acquiring ATC systems and software. That is, FAA is unlikely to ensure that critical projects will continue to make progress in improving systems acquisition and development capabilities, and the agency will be unable to proceed to more advanced capability levels, which focus on organizationwide management of processes. Without such advancement in its capabilities, FAA will continue to be vulnerable to acquisition problems, including cost overruns, schedule delays, and performance shortfalls.
Recommendations for Executive Action	Given the importance of software-intensive systems to FAA's ATC modernization program, GAO recommends that the Secretary of Transportation direct the FAA Administrator to ensure that the following five actions take place:
	<ul> <li>The four projects that GAO appraised should take action to fully implement the practices that GAO identified as not implemented or partially implemented.</li> <li>The new Air Traffic Organization should establish</li> </ul>

	<ul> <li>a policy requiring organizations and project teams to implement iCMM or equivalent process improvement initiatives and</li> <li>a plan for implementing iCMM or equivalent process improvement</li> </ul>
	initiatives throughout the organization. This plan should specify a core set of process areas for all projects, clear criteria for when appraisals are warranted, and measurable goals and time frames.
	• The Chief Information Officer's process improvement office, in consultation with the Air Traffic Organization, should develop a strategy for overseeing all air traffic projects' progress to successive levels of maturity; this strategy should specify measurable goals and time frames.
	• To enforce process improvement initiatives, FAA investment decision makers should take a project's capability level in core process areas into consideration before approving new investments in the project.
Agency Comments	In oral comments on a draft of this report, Department of Transportation and FAA officials generally concurred with GAO's recommendations, and they indicated that FAA is pleased with the significant progress that it has achieved in improving the processes used to acquire software and systems. Further, these officials noted that FAA has already started implementing changes to address issues identified in the report. They said that progress is evident both in the improved scores, compared with the prior GAO study, and also in the way FAA functions on a day-to-day basis. For example, these officials explained that FAA is now working better as a team because the agency is using cross-organizational teams that effectively share knowledge and best practices for systems acquisition and management. Agency officials also noted that the constructive exchange of information with GAO was very helpful to them in achieving progress, and they emphasized their desire to maintain a dialog with GAO to facilitate continued progress. FAA officials also provided technical corrections, which we have incorporated into this report as appropriate.

# Introduction

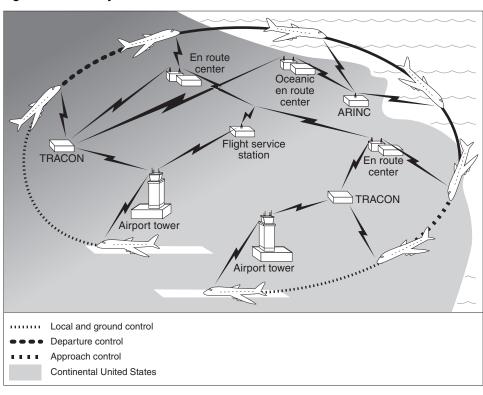
The primary mission of the Federal Aviation Administration (FAA) is to provide a safe, secure, and efficient global aerospace system that contributes to national security and the promotion of U.S. aerospace safety. FAA's ability to fulfill this mission depends on the adequacy and reliability of the nation's air traffic control (ATC) systems—a vast network of computer hardware, software, and communications equipment.

To accommodate forecasted growth in air traffic and to relieve the problems of aging ATC systems, FAA embarked on an ambitious ATC modernization program in 1981. FAA now estimates that it will spend about \$51 billion to replace and modernize ATC systems through 2007. Our work over the years has chronicled many FAA problems in meeting ATC projects' cost, schedule, and performance goals.<sup>1</sup> As a result of these issues as well as the tremendous cost, complexity, and mission criticality of the modernization program, we designated the program as a high-risk information technology initiative in 1995, and it has remained on our high-risk list since that time.

### **Overview of ATC**

Automated information processing and display, communication, navigation, surveillance, and weather resources permit air traffic controllers to view key information—such as aircraft location, aircraft flight plans, and prevailing weather conditions—and to communicate with pilots. These resources reside at, or are associated with, several ATC facilities—ATC towers, terminal radar approach control facilities, air route traffic control centers (en route centers), flight service stations, and the ATC System Command Center. Figure 2 shows a visual summary of ATC over the continental United States and oceans.

<sup>&</sup>lt;sup>1</sup>U.S. General Accounting Office, *Air Traffic Control: FAA's Modernization Efforts—Past, Present, and Future*, GAO-04-227T (Washington, D.C.: Oct. 30, 2003).





Source: GAO.

Note: TRACON is a Terminal Radar Approach Control Facility. ARINC is a private organization funded by the airlines and FAA to operate radio stations.

## FAA's ATC Modernization Is a High-Risk Initiative

Faced with growing air traffic and aging equipment, in 1981, FAA initiated an ambitious effort to modernize its ATC system. This effort involves the acquisition of new surveillance, data processing, navigation, and communications equipment, in addition to new facilities and support equipment. Initially, FAA estimated that its ATC modernization effort would cost \$12 billion and could be completed over 10 years. Now, 2 decades and \$35 billion later, FAA expects to need another \$16 billion through 2007 to complete key projects, for a total cost of \$51 billion.

Over the past 2 decades, many of the projects that make up the modernization program have experienced substantial cost overruns, schedule delays, and significant performance shortfalls. Our work over the

	Chapter 1 Introduction
	years has documented many of these shortfalls. <sup>2</sup> As a result of these problems, as well as the tremendous cost, complexity, and mission criticality of the modernization program, we designated the program as a high-risk information technology initiative in 1995, and it has remained on our high-risk list since that time. <sup>3</sup>
	Our work since the mid-1990s has pinpointed root causes of the modernization program's problems, including (1) immature software acquisition capabilities, (2) lack of a complete and enforced system architecture, (3) inadequate cost estimating and cost accounting practices, (4) an ineffective investment management process, and (5) an organizational culture that impaired the acquisition process. We have made over 30 recommendations to address these issues, and FAA has made substantial progress in addressing them. Nonetheless, in our most recent high-risk report, we noted that more remains to be done—and with FAA still expecting to spend billions on new ATC systems, these actions are as critical as ever.
Prior Report Noted Weaknesses in FAA's Software Acquisition Capabilities	In March 1997, we reported that FAA's processes for acquiring software, the most costly and complex component of its ATC systems, were ad hoc, sometimes chaotic, and not repeatable across projects. <sup>4</sup> We also reported that the agency lacked an effective management structure for ensuring software process improvement. As a result, the agency was at great risk of not delivering promised software capabilities on time and within budget. We recommended that FAA establish a Chief Information Officer organizational structure, as prescribed in the Clinger-Cohen Act, and assign
	<sup>2</sup> Examples include U.S. General Accounting Office, <i>Air Traffic Control: Status of FAA's Modernization Program</i> , GAO/RCED-95-175FS (Washington, D.C.: May 26, 1995); <i>Air Traffic Control: Status of FAA's Modernization Program</i> , GAO/RCED-99-25 (Washington, D.C.: Dec. 3, 1998); <i>Air Traffic Control: FAA's Modernization Efforts—Past, Present, and Future</i> , GAO-04-227T (Washington, D.C.: Oct. 30, 2003).
	<sup>3</sup> U.S. General Accounting Office, <i>High-Risk Series: An Overview</i> , GAO/HR-95-1 (Washington, D.C.: February 1995); <i>High-Risk Series: Information Management and Technology</i> , GAO/HR-97-9 (Washington, D.C.: February 1997); <i>High-Risk Series: An Update</i> , GAO/HR-99-1 (Washington, D.C.: January 1999); <i>High-Risk Series: An Update</i> , GAO-01-263 (Washington, D.C.: January 2001); <i>High-Risk Series: An Update</i> , GAO-03-119 (Washington, D.C.: January 2003).
	<sup>4</sup> U.S. General Accounting Office, <i>Air Traffic Control: Immature Software Acquisition Processes Increase FAA Acquisition Risks</i> , GAO/AIMD-97-47 (Washington, D.C.: Mar. 21, 1997).

	responsibility for software acquisition process improvement to this organization. We also recommended several actions intended to help FAA improve its software acquisition capabilities by institutionalizing mature processes. These included developing a comprehensive plan for process improvement, allocating adequate resources to ensure that improvement efforts were implemented, and requiring that projects achieve a minimum level of maturity before being approved.
	FAA has implemented most of our recommendations. The agency established a Chief Information Officer position that reports directly to the administrator and gave this position responsibility for process improvement. The Chief Information Officer's process improvement office developed a strategy and led the way in developing an integrated framework for improving maturity in system acquisition, development, and engineering processes. Some of the business organizations within FAA, including the organizations responsible for ATC acquisitions and operations, adopted the framework and provided resources to process improvement efforts.
	FAA did not, however, implement our recommendation to require that projects achieve a minimum level of maturity before being approved. Officials reported that rather than establish arbitrary thresholds for maturity, FAA intended to evaluate process areas that were most critical or at greatest risk for each project during acquisition management reviews.
FAA Is Changing Its Approach to ATC Management	Recent legislation and an executive order have led to major changes in the way that FAA manages its ATC mission. In April 2000, the Wendell H. Ford Aviation Investment and Reform Act for the 21st Century (Air-21) established the position of Chief Operating Officer for the ATC system. In December 2000, executive order 13180 instructed FAA to establish a performance-based organization known as the Air Traffic Organization and to have the Chief Operating Officer lead this organization under the authority of the FAA administrator. This order, amended in June 2002, called for the Air Traffic Organization to enhance the FAA's primary mission of ensuring the safety, security, and efficiency of the National Airspace System and further improve the delivery of air traffic services to the American public by reorganizing air traffic services and related offices into

a performance-based, results-oriented organization.<sup>5</sup> The order noted that as a performance-based organization, the Air Traffic Organization would be able to take better advantage of the unique procurement and personnel authorities currently used by FAA, as well as of the additional management reforms enacted by Congress under Air-21. In addition, the Air Traffic Organization is responsible for developing methods to accelerate ATC modernization, improving aviation safety related to ATC, and establishing strong incentives to agency managers for achieving results.

In leading the new Air Traffic Organization, the Chief Operating Officer's responsibilities include establishing and maintaining organizational and individual goals, a 5-year strategic plan including ATC system mission and objectives, and a framework agreement with the Administrator to establish the new organization's relationships with other FAA organizations. In August 2003, the first Chief Operating Officer joined the agency and initiated a reorganization combining the separate ATC-related organizations and offices into the Air Traffic Organization.

The Capability Maturity Model Integration Provides a Means of Assessing an Organization's Ability to Manage Software and System Acquisition and Development An essential aspect of FAA's ATC modernization program is the quality of the software and systems involved, which is heavily influenced by the quality and maturity of the processes used to acquire, develop, manage, and maintain them. Carnegie Mellon University's Software Engineering Institute (SEI), recognized for its expertise in software and system processes, has developed the Capability Maturity Model Integration (CMMI) and a CMMI appraisal methodology<sup>6</sup> to evaluate, improve, and manage system and software development and engineering processes. The CMMI model and appraisal methodology provide a logical framework for measuring and improving key processes needed for achieving high-quality software and systems. The model can help an organization set process improvement objectives and priorities and improve processes; the model can also provide guidance for ensuring stable, capable, and mature processes. According to SEI, organizations that implement such process

<sup>&</sup>lt;sup>5</sup>A performance-based organization is an organization that commits to clear management objectives, measurable goals, customer service standards, and specific targets for improved performance.

<sup>&</sup>lt;sup>6</sup>Standard CMMI<sup>®</sup> Appraisal Methodology for Process Improvement.

improvements can achieve better project cost and schedule performance and higher quality products.  $^{7}\,$ 

In brief, the CMMI model identifies 25 process areas—clusters of related practices that, when performed collectively, satisfy a set of goals that are considered important for making significant improvements in that area. Table 1 describes these process areas.

<sup>&</sup>lt;sup>7</sup>Software Engineering Institute, *Demonstrating the Impact and Benefits of CMMI: An Update and Preliminary Results*, CMU/SEI-2003-SR-009 (October 2003).

#### Table 1: CMMI Process Areas

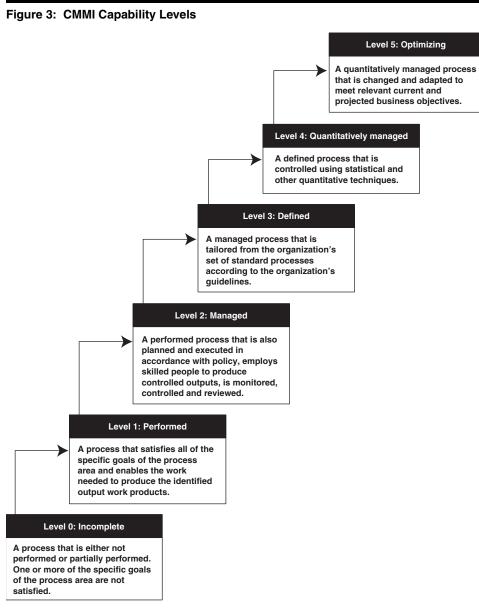
CMMI process area	Purpose
Project planning	Establish and maintain plans that define project activities.
Project monitoring and control	Provide an understanding of the project's progress so that appropriate corrective actions can be taken when the project's performance deviates significantly from the plan.
Supplier agreement management	Manage the acquisition of products from suppliers for which there exists a formal agreement.
Integrated project management for integrated product and process development	Establish and manage the product and the involvement of the relevant stakeholders, according to an integrated and defined process that is tailored from the organization's set of standard processes. For integrated product and process development, integrated project management also covers the establishment of a shared vision for the project and a team structure for integrated teams that will carry out the objectives of the project.
Risk management	Identify potential problems before they occur, so that risk-handling activities may be planned and invoked as needed across the life of the product or project to mitigate adverse impacts on achieving objectives.
Integrated teaming	Form and sustain an integrated team for the development of work products.
Integrated supplier management	Proactively identify sources of products that may be used to satisfy the project's requirements and to manage selected suppliers while maintaining a cooperative project-supplier relationship.
Quantitative project management	Quantitatively manage the project's defined process to achieve the project's established quality and process-performance objectives.
Requirements management	Manage the requirements of the project's products and product components and to identify inconsistencies between those requirements and the project's plans and work products.
Requirements development	Produce and analyze customer, product, and product-component requirements.
Technical solution	Design, develop, and implement solutions to requirements. Solutions, designs, and implementations encompass products, product components, and product-related life-cycle processes either singly or in combinations as appropriate.
Product integration	Assemble the product from the product components; ensure that the product, as integrated, functions properly; and deliver the product.
Verification	Ensure that selected work products meet their specified requirements.
Validation	Demonstrate that a product or product component fulfills its intended use when placed in its intended environment.
Configuration management	Establish and maintain the integrity of work products using configuration identification, configuration control, configuration status accounting, and configuration audits.
Process and product quality assurance	Provide staff and management with objective insight into processes and associated work products.
Measurement and analysis	Develop and sustain a measurement capability that is used to support management information needs.
Decision analysis and resolution	Analyze possible decisions using a formal evaluation process that evaluates identified alternatives against established criteria.
Organizational environment for integration	Provide an integrated product and process development infrastructure and manage people for integration.

(Continued From Previous Page)	
CMMI process area	Purpose
Causal analysis and resolution	Identify causes of defects and other problems and take action to prevent them from occurring in the future.
Organizational process focus	Plan and implement organizational process improvement based on a thorough understanding of the current strengths and weaknesses of the organization's processes and process assets.
Organizational process definition	Establish and maintain a usable set of organizational process assets.
Organizational training	Develop the skills and knowledge of people so they can perform their roles effectively and efficiently.
Organizational process performance	Establish and maintain a quantitative understanding of the performance of the organization's set of standard processes in support of quality and process-performance objectives, and provide the process performance data, baselines, and models to quantitatively manage the organization's projects.
Organizational innovation and development	Select and deploy incremental and innovative improvements that measurably improve the organization's processes and technologies. The improvements support the organization's quality and process-performance objectives as derived from the organization's business objectives.

Source: SEI.

The CMMI model provides two alternative ways to view these process areas. One way, called continuous representation, focuses on improving capabilities in individual process areas. The second way, called staged representation, groups process areas together and focuses on achieving increased maturity levels by improving the group of process areas.

The CMMI appraisal methodology calls for assessing process areas by determining whether the key practices are implemented and whether the overarching goals are satisfied. Under continuous representation, successful implementation of these practices and satisfaction of these goals result in the achievement of successive capability levels in a selected process area. CMMI capability levels range from 0 to 5, with level 0 meaning that the process is either not performed or partially performed; level 1 meaning that the basic process is performed; level 2 meaning that the process is managed; level 3 meaning that the process is defined throughout the organization; level 4 meaning that the process is quantitatively managed; and level 5 meaning that the process is optimized. Figure 3 provides details on CMMI capability levels.



Source: SEI.

Objectives, Scope, and Methodology	The Chairman, House Committee on Government Reform, and the Chairman of that Committee's Subcommittee on Technology, Information Policy, Intergovernmental Relations and the Census requested that we evaluate FAA's software and system development processes used to manage its ATC modernization. Our objectives were (1) to evaluate FAA's capabilities for developing and acquiring software and systems on its ATC modernization program and (2) to assess the actions FAA has under way to improve these capabilities.
	To evaluate FAA's capabilities for developing and acquiring software and systems, we applied the CMMI model (continuous representation) and its related appraisal methodology to four FAA projects. Our appraisers were all SEI-trained software and information systems specialists. In addition, we employed SEI-trained consultants as advisors on our first evaluation to ensure proper application of the model and appraisal methodology.
	In consultation with FAA officials, we selected four FAA projects with high impact, visibility, and cost, which represented different air traffic domains and reflected different stages of life cycle development. The projects included the Voice Switching and Control System (VSCS), the Integrated Terminal Weather System (ITWS), the En Route Automation Modernization (ERAM) project, and the Airport Surface Detection Equipment–Model X (ASDE-X). The four projects are described in table 2.

## Table 2: FAA Projects That GAO Assessed Using CMMI

Systems	Description		
Voice Switching and Control System (VSCS)	VSCS is a voice communication system that is in operation at 21 Air Route Traffic Control Centers in the continental United States and Alaska. VSCS provides air traffic controllers at these locations with air-to-ground and ground-to-ground voice communication capability. The project's acquisition cost was about \$1.3 billion, and it has been fully deployed and operational for over 9 years. FAA is currently working to refresh the system's technologies and to extend the life of the system.		
En Route Automation Modernization (ERAM)	ERAM is a critical effort to replace existing software and hardware in the En Route air traffic control automation (Host) computer system, its backup system, and other associated interfaces, communications, and support infrastructure. The contract was awarded in 2002 to Lockheed Martin. ERAM is one of the most expensive and software-intensive ATC projects. The project is estimated to cost \$2.1 billion, with deployment at 27 facilities scheduled to begin in 2009 and to end by 2010.		
Integrated Terminal Weather System (ITWS)	ITWS is an automated weather information system expected to use a variety of weather sensors to efficiently utilize airport runways in all kinds of weather. It is expected to acquire and integrate weather data from multiple sensors and provide traffic managers with a graphic display of weather information. The project's cost is estimated at \$286.1 million, with deployment scheduled to begin in 2003 and end by 2008.		
Airport Surface Detection Equipment–Model X (ASDE-X)	ASDE-X is a radar system that provides surveillance to prevent runway incursions at a large number of airports. It is an important safety initiative, initially designed to provide a low-cost alternative to FAA's existing ASDE-3 radar systems. The project's cost is estimated at \$505.2 million, with deployment scheduled to take place between 2003 and 2007.		
	Source: FAA.		
	In conjunction with FAA's process improvement organization, we identified relevant CMMI process areas for each appraisal. In addition, because system deployment is an important aspect of FAA systems management that is not included in CMMI, we used the deployment, transition, and disposal process area from FAA's integrated Capability Maturity Model, version 2. For consistency, we merged FAA's criteria with SEI's framework and added the standard goals and practices needed to achieve capability level 2.		
	In selected cases, we did not review a certain process area because it was not relevant to the current stage of a project's life cycle. For example, we did not evaluate supplier agreement management or deployment on VSCS because the system is currently in operation, and these process areas are no longer applicable to this system. Table 3 displays the CMMI process areas that we reviewed for each project.		

		Proj	ects	
Process areas	VSCS	ERAM	ITWS	ASDE-X
Project planning	✓	✓	$\checkmark$	✓
Project monitoring and control	$\checkmark$	✓	$\checkmark$	✓
Risk management	$\checkmark$	✓	✓	✓
Requirements development	$\checkmark$	✓	✓	✓
Requirements management	✓	✓	~	✓
Technical solution	$\checkmark$	$\checkmark$	$\checkmark$	$\checkmark$
Product integration	$\checkmark$		✓	✓
Verification	✓	✓	~	✓
Validation	✓	✓	~	✓
Configuration management	$\checkmark$	$\checkmark$	$\checkmark$	$\checkmark$
Process and product quality assurance	✓	✓	✓	✓
Measurement and analysis	✓	✓	✓	✓
Supplier agreement management		✓		✓
Deployment, transition, and disposal			✓	✓

#### Table 3: Process Areas Assessed on Four ATC Projects

Source: GAO.

For each process area reviewed, we evaluated project-specific documentation and interviewed project officials to determine whether key practices were implemented and goals were achieved. In accordance with CMMI guidance, we characterized practices as fully implemented, largely implemented, partially implemented, and not implemented, and characterized goals as satisfied or unsatisfied. After combining the practices and goals, the team determined if successive capability levels were achieved. According to the CMMI appraisal method, practices must be largely or fully implemented in order for a goal to be satisfied. Further, all goals must be satisfied in order to achieve a capability level. In order to achieve advanced capability levels, all preceding capability levels must be achieved. For example, a prerequisite for level 2 is the achievement of level 1. As agreed with FAA process improvement officials, we evaluated the projects through capability level 2.<sup>8</sup> Consistent with the CMMI appraisal methodology, we validated our findings by sharing preliminary

<sup>&</sup>lt;sup>8</sup>We also appraised one system at level 3 because it had achieved maturity level 3 on FAA's iCMM. However, because the system did not meet the CMMI requirements for level 2, it could not achieve level 3.

observations with the project team so that they were able to provide additional documentation or information as warranted.

To assess the actions FAA has under way to improve its system and software acquisition and development processes, we evaluated process improvement strategies and plans. We also evaluated the progress the agency has made in expanding its process improvement initiative, both through the maturity of the model and the acceptance of the model by project teams. We also interviewed officials from the offices of the Chief Information Officer and the Chief Operating Officer to determine the effect current changes in the ATC organization could have on the process improvement initiatives.

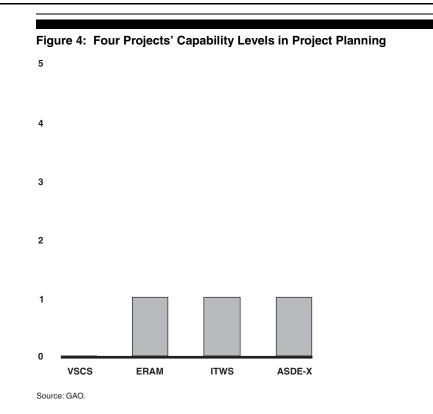
The Department of Transportation and FAA provided oral comments on a draft of this report. These comments are presented in chapter 17. We performed our work from September 2003 through July 2004 in accordance with generally accepted government auditing standards.

# FAA Is Performing Most Project Planning Practices, but It Is Not Yet Fully Managing the Process

The purpose of project planning is to establish and maintain plans that define the project activities. This process area involves developing and maintaining a plan, interacting with stakeholders, and obtaining commitment to the plan.

As figure 4 shows, three of the four FAA projects satisfied all criteria for the "performing" capability level (level 1) in this process area. The fourth project would have achieved level 1 if it had performed one more practice (see the overview in table 4 for details). None of the four projects satisfied all criteria for the "managing" capability level (level 2). While all four projects had differing weaknesses that contributed to this result, common weaknesses across most of the projects occurred in the areas of monitoring and controlling the project planning process and in ensuring quality assurance of the process. As a result of these weaknesses, FAA is exposed to increased risks that projects will not meet cost, schedule, or performance goals and that projects will not meet mission needs.

Looked at another way, of the 96 practices we evaluated in this process area, FAA projects had 88 practices that were fully or largely implemented and 8 practices that were partially or not implemented.



## Table 4: Four Projects' Appraisal Results in Project Planning

Goals and desired practices	VSCS	ERAM	ITWS	ASDE->
Needed to achieve capability level 1:				
Goal: Estimates of project planning parameters are established and maintained.	_	$\checkmark$	$\checkmark$	$\checkmark$
Establish a top-level work breakdown structure to estimate the scope of the project.		•	•	•
Establish and maintain estimates of the attributes of the work products and tasks.	0	•	•	•
Define the project life-cycle phases upon which to scope the planning effort.	•	•	۲	•
Estimate the project effort and cost for the work products and tasks based on estimation rationale.	۲	•	•	٠
Goal: A project plan is established and maintained as the basis for managing the project.		$\checkmark$	$\checkmark$	$\checkmark$
Establish and maintain the project's budget and schedule.	•	•	•	•
Identify and analyze project risks.		•	•	•
Plan for the management of project data.		•	٠	۲
Plan for necessary resources to perform the project.		•		۲

Chapter 2 FAA Is Performing Most Project Planning Practices, but It Is Not Yet Fully Managing the Process

(Continued From Previous Page)				
Goals and desired practices	VSCS	ERAM	ITWS	ASDE-X
Plan for knowledge and skills needed to perform the project.	۲	•	٠	•
Plan the involvement of identified stakeholders.	•	$\bullet$	٠	•
Establish and maintain the overall project plan content.	$\bullet$	$\bullet$	$\bullet$	•
Goal: Commitments to the project plan are established and maintained.	✓	$\checkmark$	✓	$\checkmark$
Review all plans that affect the project to understand project commitments.	$\bullet$	$\bullet$	$\bullet$	•
Reconcile the project plan to reflect available and estimated resources.	$\bullet$	۲	$\bullet$	•
Obtain commitment from relevant stakeholders responsible for performing and supporting plan execution.	•	•	•	•
Capability level 1 achieved?	No	Yes	Yes	Yes
Additional needed to achieve capability level 2:				
Goal: The process is institutionalized as a managed process.	_	_	_	_
Establish and maintain an organizational policy for planning and performing the project planning process.	•	•	•	•
Establish and maintain the plan for performing the project planning process.	۲	$\bullet$	$\bullet$	$\bullet$
Provide adequate resources for performing the project planning process, developing the work products, and providing the services of the process.	•	•	•	•
Assign responsibility and authority for performing the process, developing the work products, and providing the services of the project planning process.	•	•	•	۲
Train the people performing or supporting the project planning process as needed.	•	•	•	•
Place designated work products of the project planning process under appropriate levels of configuration management.		•	O	۲
Identify and involve the relevant stakeholders of the project planning process as planned.	•	•	•	•
Monitor and control the project planning process against the plan for performing the process, and take appropriate corrective action.	0	0	O	۲
Objectively evaluate adherence of the project planning process to its process description, standards, and procedures, and address noncompliance.	•	O	O	O
Review the activities, status, and results of the project planning process with higher level management, and resolve issues.	•	•	•	٠
Capability level 2 achieved?	No	No	No	No

- ✓ Goal satisfied
- Goal not satisfied
- Practice fully implemented
- Practice largely implemented
- **O** Practice partially implemented
- O Practice not implemented

Sources: GAO, SEI.

Additional details on each project's appraisal results at successive capability levels are provided in tables 5 through 12. Specifically, tables 5

and 6 provide results for VSCS; tables 7 and 8 provide results for ERAM; tables 9 and 10 provide results for ITWS; and tables 11 and 12 provide results for ASDE-X.

## Table 5: VSCS Project Planning: Detailed Findings on Level 1 Goals and Practices

Goal and desired practice	Rating	Comment
Goal: Estimates of project planning parameters are established and maintained.	Unsatisfied	The goal is unsatisfied because one of the practices below is partially implemented.
Establish a top-level work breakdown structure to estimate the scope of the project.	Fully implemented	
Establish and maintain estimates of the attributes of the work products and tasks.	Partially implemented	The project team has established estimates of the work products; however, it does not maintain information on attributes, such as size, function points, requirements, inputs, and outputs.
Define the project life-cycle phases upon which to scope the planning effort.	Fully implemented	
Estimate the project effort and cost for the work products and tasks based on estimation rationale.	Largely implemented	The project team estimates the project effort and cost for the work products and tasks based on subject matter expert opinion, but it does not use objective rationale or historical data.
Goal: A project plan is established and maintained as the basis for managing the project.	Satisfied	
Establish and maintain the project's budget and schedule.	Fully implemented	
Identify and analyze project risks.	Fully implemented	
Plan for the management of project data.	Fully implemented	
Plan for necessary resources to perform the project.	Fully implemented	
Plan for knowledge and skills needed to perform the project.	Largely implemented	Project personnel stated that knowledge and skills to perform the project are planned for; however, this information is not documented.
Plan the involvement of identified stakeholders.	Fully implemented	
Establish and maintain the overall project plan content.	Fully implemented	
Goal: Commitments to the project plan are established and maintained.	Satisfied	
Review all plans that affect the project to understand project commitments.	Fully implemented	
Reconcile the project plan to reflect available and estimated resources.	Fully implemented	

(Continued From Previous Page)				
Goal and desired practice	Rating	Comment		
Obtain commitment from relevant stakeholders responsible for performing and supporting plan execution.	Fully implemented			
Capability level 1 not achieved				
Sources	s: GAO, SEI.			

## Table 6: VSCS Project Planning: Detailed Findings on Level 2 Goals and Practices

Goal and desired practice	Rating	Comment
Goal: The process is institutionalized as a managed process.	Unsatisfied	The goal is unsatisfied because one of the practices is not implemented.
Establish and maintain an organizational policy for planning and performing the project planning process.	Fully implemented	
Establish and maintain the plan for performing the project planning process.	Largely implemented	The project team conducted the activities required for the project planning process; however, it did not have a documented plan for performing the project planning process. For future use, the project team has created a handbook that addresses the elements of a plan.
Provide adequate resources for performing the project planning process, developing the work products, and providing the services of the process.	Fully implemented	
Assign responsibility and authority for performing the process, developing the work products, and providing the services of the project planning process.	Fully implemented	
Train the people performing or supporting the project planning process as needed.	Fully implemented	
Place designated work products of the project planning process under appropriate levels of configuration management.	Fully implemented	
Identify and involve the relevant stakeholders of the project planning process as planned.	Fully implemented	
Monitor and control the project planning process against the plan for performing the process, and take appropriate corrective action.	Not implemented	The project team does not monitor and control the project planning process against the plan.
Objectively evaluate adherence of the project planning process to its process description, standards, and procedures, and address noncompliance.	Fully implemented	
Review the activities, status, and results of the project planning process with higher level management, and resolve issues.	Fully implemented	
Capability level 2 not achieved		

## Table 7: ERAM Project Planning: Detailed Findings on Level 1 Goals and Practices

Goal and desired practice	Rating	Comment
Goal: Estimates of project planning parameters are established and maintained.	Satisfied	
Establish a top-level work breakdown structure to estimate the scope of the project.	Fully implemented	
Establish and maintain estimates of the attributes of the work products and tasks.	Fully implemented	
Define the project life-cycle phases upon which to scope the planning effort.	Fully implemented	
Estimate the project effort and cost for the work products and tasks based on estimation rationale.	Fully implemented	
Goal: A project plan is established and maintained as the basis for managing the project.	Satisfied	
Establish and maintain the project's budget and schedule.	Fully implemented	
Identify and analyze project risks.	Fully implemented	
Plan for the management of project data.	Fully implemented	
Plan for necessary resources to perform the project.	Fully implemented	
Plan for knowledge and skills needed to perform the project.	Fully implemented	
Plan the involvement of identified stakeholders.	Fully implemented	
Establish and maintain the overall project plan content.	Fully implemented	
Goal: Commitments to the project plan are established and maintained.	Satisfied	
Review all plans that affect the project to understand project commitments.	Fully implemented	
Reconcile the project plan to reflect available and estimated resources.	Largely implemented	The project team has processes in place to reconcile the project plan to reflect available and estimated resources; however, the plan has not been reconciled to date.
Obtain commitment from relevant stakeholders responsible for performing and supporting plan execution.	Fully implemented	
Capability level 1 achieved		

## Table 8: ERAM Project Planning: Detailed Findings on Level 2 Goals and Practices

Rating	Comment
d Unsatisfied	The goal is unsatisfied because one of the practices is not implemented and another is partially implemented.
Fully implemented	
Fully implemented	
Fully implemented	
Fully implemented	
Fully implemented	
Fully implemented	
Fully implemented	
t Not implemented	The project team does not monitor and control the project planning process against the plan for performing the process or take appropriate corrective action.
Partially implemented	The project team has just started defining the quality assurance process that is expected to objectively evaluate adherence of the project planning process to the process description and standards and to address noncompliance.
Fully implemented	
	Fully implemented Fully implemented Fully implemented Fully implemented Fully implemented Fully implemented Fully implemented Fully implemented Fully implemented Fully implemented Fully

## Table 9: ITWS Project Planning: Detailed Findings on Level 1 Goals and Practices

Goal and desired practice	Rating	Comment
Goal: Estimates of project planning parameters are established and maintained.	Satisfied	
Establish a top-level work breakdown structure to estimate the scope of the project.	Fully implemented	
Establish and maintain estimates of the attributes of the work products and tasks.	Fully implemented	
Define the project life-cycle phases upon which to scope the planning effort.	Largely implemented	The project team defined the project life-cycle phases upon which to scope the planning effort; however, the project team has not documented a specific project life cycle for this project.
Estimate the project effort and cost for the work products and tasks based on estimation rationale.	Fully implemented	
Goal: A project plan is established and maintained as the basis for managing the project.	Satisfied	
Establish and maintain the project's budget and schedule.	Fully implemented	
Identify and analyze project risks.	Fully implemented	
Plan for the management of project data.	Fully implemented	
Plan for necessary resources to perform the project.	Fully implemented	
Plan for knowledge and skills needed to perform the project.	Fully implemented	
Plan the involvement of identified stakeholders.	Fully implemented	
Establish and maintain the overall project plan content.	Fully implemented	
Goal: Commitments to the project plan are established and maintained.	Satisfied	
Review all plans that affect the project to understand project commitments.	Fully implemented	
Reconcile the project plan to reflect available and estimated resources.	Fully implemented	
Obtain commitment from relevant stakeholders responsible for performing and supporting plan execution.	Fully implemented	
Capability level 1 achieved		

## Table 10: ITWS Project Planning: Detailed Findings on Level 2 Goals and Practices

Goal and desired practice	Rating	Comment
Goal: The process is institutionalized as a managed process.	Unsatisfied	The goal is unsatisfied because three of the practices are partially implemented.
Establish and maintain an organizational policy for planning and performing the project planning process.	Fully implemented	
Establish and maintain the plan for performing the project planning process.	Fully implemented	
Provide adequate resources for performing the project planning process, developing the work products, and providing the services of the process.	Fully implemented	
Assign responsibility and authority for performing the process, developing the work products, and providing the services of the project planning process.	Fully implemented	
Train the people performing or supporting the project planning process as needed.	Fully implemented	
Place designated work products of the project planning process under appropriate levels of configuration management.	Partially implemented	The project team places designated work products of the project planning process under some levels of configuration management; however, the controls on these products are not adequate because all support contractors have full access to the system.
Identify and involve the relevant stakeholders of the project planning process as planned.	Fully implemented	
Monitor and control the project planning process against the plan for performing the process, and take appropriate corrective action.	Partially implemented	The project team collects contractor cost and schedule data, but it does not monitor and control the project planning process against the plan for performing the process or take appropriate corrective action.
Objectively evaluate adherence of the project planning process to its process description, standards, and procedures, and address noncompliance.	Partially implemented	The project team has just begun its quality assurance process, which is expected to objectively evaluate adherence of the project planning process to its process description, standards, and procedures and to address noncompliance.
Review the activities, status, and results of the project planning process with higher level management, and resolve issues.	Fully implemented	
Capability level 2 not achieved		

## Table 11: ASDE-X Project Planning: Detailed Findings on Level 1 Goals and Practices

Goal and desired practice	Rating	Comment
Goal: Estimates of project planning parameters are established and maintained.	Satisfied	
Establish a top-level work breakdown structure to estimate the scope of the project.	Fully implemented	
Establish and maintain estimates of the attributes of the work products and tasks.	Fully implemented	
Define the project life-cycle phases upon which to scope the planning effort.	Fully implemented	
Estimate the project effort and cost for the work products and tasks based on estimation rationale.	Fully implemented	
Goal: A project plan is established and maintained as the basis for managing the project.	Satisfied	
Establish and maintain the project's budget and schedule.	Fully implemented	
Identify and analyze project risks.	Fully implemented	
Plan for the management of project data.	Largely implemented	The project team plans for the management of data, but internal documents, such as the project plan, have yet to be placed under formal configuration management control.
Plan for necessary resources to perform the project.	Largely implemented	Although the project team provides resources to perform the project, such as staff and tools, there is no evidence that these are managed and controlled.
Plan for knowledge and skills needed to perform the project.	Fully implemented	
Plan the involvement of identified stakeholders.	Fully implemented	
Establish and maintain the overall project plan content.	Fully implemented	
Goal: Commitments to the project plan are established and maintained.	Satisfied	
Review all plans that affect the project to understand project commitments.	Fully implemented	
Reconcile the project plan to reflect available and estimated resources.	Fully implemented	
Obtain commitment from relevant stakeholders responsible for performing and supporting plan execution.	Fully implemented	
Capability level 1 achieved		

## Table 12: ASDE-X Project Planning: Detailed Findings on Level 2 Goals and Practices

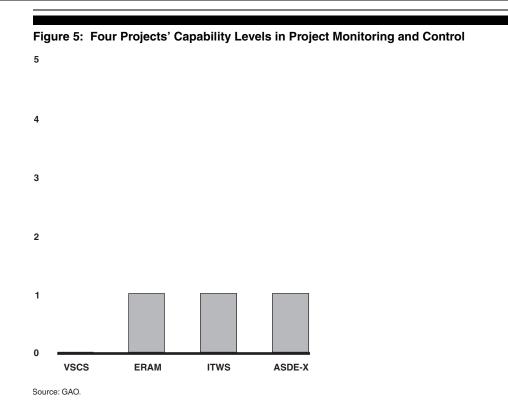
Goal and desired practice	Rating	Comment
Goal: The process is institutionalized as a managed process.	Unsatisfied	The goal is unsatisfied because one of the practices is partially implemented.
Establish and maintain an organizational policy for planning and performing the project planning process.	Fully implemented	
Establish and maintain the plan for performing the project planning process.	Fully implemented	
Provide adequate resources for performing the project planning process, developing the work products, and providing the services of the process.	Fully implemented	
Assign responsibility and authority for performing the process, developing the work products, and providing the services of the project planning process.	Largely implemented	The project team has assigned responsibility for the project planning process to various groups, but it does not assign duties to individuals.
Train the people performing or supporting the project planning process as needed.	Fully implemented	
Place designated work products of the project planning process under appropriate levels of configuration management.	Largely implemented	The project team places designated contractor-related work products of the project planning process under appropriate levels of configuration management; however, internal documents have yet to be placed under configuration management control.
Identify and involve the relevant stakeholders of the project planning process as planned.	Fully implemented	
Monitor and control the project planning process against the plan for performing the process, and take appropriate corrective action.	Largely implemented	The project team monitors and controls the project planning process against the plan for performing the process; however, the metrics are collected by the contractor, and the project team does not maintain, record, or track the metrics on a monthly basis.
Objectively evaluate adherence of the project planning process to its process description, standards, and procedures, and address noncompliance.	Partially implemented	The project team has just begun its quality assurance process, which is expected to objectively evaluate the adherence of the project planning process to its process description, standards, and procedures and to address noncompliance.
Review the activities, status, and results of the project planning process with higher level management, and resolve issues.	Fully implemented	
Capability level 2 not achieved		

# FAA Is Performing Most Project Monitoring and Control Practices, but It Is Not Yet Fully Managing the Process

The purpose of project monitoring and control is to provide an understanding of the project's progress so that appropriate corrective actions can be taken when the project's performance deviates significantly from the plan. Key activities include monitoring activities, communicating status, taking corrective action, and determining progress.

As shown in figure 5, three of the four FAA projects satisfied all criteria for the "performing" capability level (level 1) in this process area. The fourth project would have achieved level 1 if it had performed one more practice (see the overview in table 13 for details). None of the four projects satisfied all criteria for the "managing" capability level (level 2). While the projects had differing weaknesses that contributed to this result, a common weakness across most of the projects occurred in the area of ensuring quality assurance of the process. As a result of this weakness, FAA is exposed to increased risks that projects will not meet cost, schedule, or performance goals and that projects will not meet mission needs.

Looked at another way, of the 80 practices we evaluated in this process area, FAA projects had 74 practices that were fully or largely implemented and 6 practices that were partially or not implemented.



#### Table 13: Four Projects' Appraisal Results in Project Monitoring and Control

Goals and desired practices	VSCS	ERAM	ITWS	ASDE-X
Needed to achieve capability level 1:				
Goal: Actual performance and progress of the project are monitored against the project plan.		$\checkmark$	✓	✓
Monitor the actual values of the project planning parameters against the project plan.	О	$\bullet$	•	$\bullet$
Monitor commitments against those identified in the project plan.	•	•	•	٠
Monitor risks against those identified in the project plan.	•	٠	•	۲
Monitor the management of project data against the project plan.	•	•	۲	۲
Monitor stakeholder involvement against the project plan.	•	۲	•	٠
Periodically review the project's progress, performance, and issues.	•	•		
Review the accomplishments and results of the project at selected project milestones.	•	•	•	•

Chapter 3 FAA Is Performing Most Project Monitoring and Control Practices, but It Is Not Yet Fully Managing the Process

(Continued From Previous Page)				
Goals and desired practices	VSCS	ERAM	ITWS	ASDE-X
<b>Goal:</b> Corrective actions are managed to closure when the project's performance or results deviate significantly from the plan.	✓	✓	✓	$\checkmark$
Collect and analyze the issues and determine the corrective actions necessary to address the issues.	•	•	•	•
Take corrective action on identified issues.	$\bullet$	$\bullet$	$\bullet$	
Manage corrective actions to closure.	٠	•	•	•
Capability level 1 achieved?	No	Yes	Yes	Yes
Additional needed to achieve capability level 2:				
Goal: The process is institutionalized as a managed process.				_
Establish and maintain an organizational policy for planning and performing the project monitoring and control process.	•	•	•	•
Establish and maintain the plan for performing the project monitoring and control process.	۲	•	٠	٠
Provide adequate resources for performing the project monitoring and control process, developing the work products, and providing the services of the process.	•	•	•	•
Assign responsibility and authority for performing the process, developing the work products, and providing the services of the project monitoring and control process.	•	•	•	۲
Train the people performing or supporting the project monitoring and control process as needed.	•	•	•	•
Place designated work products of the project monitoring and control process under appropriate levels of configuration management.	•	•	O	۲
Identify and involve the relevant stakeholders of the project monitoring and control process as planned.	•	•	•	•
Monitor and control the project monitoring and control process against the plan for performing the process, and take appropriate corrective action.	0	•	۲	۲
Objectively evaluate adherence of the project monitoring and control process to its process description, standards, and procedures, and address noncompliance.	٠	O	O	O
Review the activities, status, and results of the project monitoring and control process with higher level management, and resolve issues.	٠	•	•	•
Capability level 2 achieved?	No	No	No	No

- ✓ Goal satisfied
- Goal not satisfied
- Practice fully implemented
- Practice largely implemented
- O Practice partially implemented
- O Practice not implemented

Sources: GAO, SEI.

Additional details on each project's appraisal results at successive capability levels are provided in tables 14 through 21. Specifically, tables 14 and 15 provide results for VSCS; tables 16 and 17 provide results for ERAM;

tables 18 and 19 provide results for ITWS; and tables 20 and 21 provide results for ASDE-X.

## Table 14: VSCS Project Monitoring and Control: Detailed Findings on Level 1 Goals and Practices

Goal and desired practice	Rating	Comment
Goal: Actual performance and progress of the project are monitored against the project plan.	Unsatisfied	The goal is unsatisfied because one of the practices below is partially implemented.
Monitor the actual values of the project planning parameters against the project plan.	Partially implemented	The project team discusses project parameters at various meetings. However, it does not monitor the actual values of the parameters against the project plan.
Monitor commitments against those identified in the project plan.	Fully implemented	
Monitor risks against those identified in the project plan.	Fully implemented	
Monitor the management of project data against the project plan.	Fully implemented	
Monitor stakeholder involvement against the project plan.	Fully implemented	
Periodically review the project's progress, performance, and issues.	Fully implemented	
Review the accomplishments and results of the project at selected project milestones.	Fully implemented	
Goal: Corrective actions are managed to closure when the project's performance or results deviate significantly from the plan.	Satisfied	
Collect and analyze the issues and determine the corrective actions necessary to address the issues.	Fully implemented	
Take corrective action on identified issues.	Fully implemented	
Manage corrective actions to closure.	Fully implemented	

#### Table 15: VSCS Project Monitoring and Control: Detailed Findings on Level 2 Goals and Practices

Goal and desired practice	Rating	Comment
Goal: The process is institutionalized as a managed process.	Unsatisfied	The goal is unsatisfied because one of the practices below is not implemented.
Establish and maintain an organizational policy for planning and performing the project monitoring and control process.	Fully implemented	
Establish and maintain the plan for performing the project monitoring and control process.	Largely implemented	The project team conducts project monitoring and control practices; however, there is no specific plan for performing the project monitoring and control process. In addition, the project team has developed a handbook that provides guidelines on what should be done. This handbook was not available for the current projects.
Provide adequate resources for performing the project monitoring and control process, developing the work products, and providing the services of the process.	Fully implemented	
Assign responsibility and authority for performing the process, developing the work products, and providing the services of the project monitoring and control process.	Fully implemented	
Train the people performing or supporting the project monitoring and control process as needed.	Fully implemented	
Place designated work products of the project monitoring and control process under appropriate levels of configuration management.	Fully implemented	
Identify and involve the relevant stakeholders of the project monitoring and control process as planned.	Fully implemented	
Monitor and control the project monitoring and control process against the plan for performing the process, and take appropriate corrective action.	Not implemented	The project team does not monitor and control the project monitoring and control process against the plan.
Objectively evaluate adherence of the project monitoring and control process to its process description, standards, and procedures, and address noncompliance.	Fully implemented	
Review the activities, status, and results of the project monitoring and control process with higher level management, and resolve issues.	Fully implemented	
Capability level 2 not achieved		

## Table 16: ERAM Project Monitoring and Control: Detailed Findings on Level 1 Goals and Practices

Goal and desired practice	Rating	Comment
Goal: Actual performance and progress of the project are monitored against the project plan.	Satisfied	
Monitor the actual values of the project planning parameters against the project plan.	Fully implemented	
Monitor commitments against those identified in the project plan.	Fully implemented	
Monitor risks against those identified in the project plan.	Fully implemented	
Monitor the management of project data against the project plan.	Fully implemented	
Monitor stakeholder involvement against the project plan.	Largely implemented	The project team stated that it monitors stakeholder involvement against the plan by recording stakeholder participation in program meetings, user team meetings, and in the review of documents. However, the team did not have a checklist at each meeting that stated which stakeholders should be present.
Periodically review the project's progress, performance, and issues.	Fully implemented	
Review the accomplishments and results of the project at selected project milestones.	Fully implemented	
Goal: Corrective actions are managed to closure when the project's performance or results deviate significantly from the plan.	Satisfied	
Collect and analyze the issues and determine the corrective actions necessary to address the issues.	Fully implemented	
Take corrective action on identified issues.	Fully implemented	
Manage corrective actions to closure.	Fully implemented	
Capability level 1 achieved		

## Table 17: ERAM Project Monitoring and Control: Detailed Findings on Level 2 Goals and Practices

Goal and desired practice	Rating	Comment
Goal: The process is institutionalized as a managed process.	Unsatisfied	The goal is unsatisfied because one of the practices below is partially implemented.
Establish and maintain an organizational policy for planning and performing the project monitoring and control process.	Fully implemented	
Establish and maintain the plan for performing the project monitoring and control process.	Fully implemented	
Provide adequate resources for performing the project monitoring and control process, developing the work products, and providing the services of the process.	Fully implemented	
Assign responsibility and authority for performing the process, developing the work products, and providing the services of the project monitoring and control process.	Fully implemented	
Train the people performing or supporting the project monitoring and control process as needed.	Fully implemented	
Place designated work products of the project monitoring and control process under appropriate levels of configuration management.	Fully implemented	
Identify and involve the relevant stakeholders of the project monitoring and control process as planned.	Fully implemented	
Monitor and control the project monitoring and control process against the plan for performing the process, and take appropriate corrective action.	Fully implemented	
Objectively evaluate adherence of the project monitoring and control process to its process description, standards, and procedures, and address noncompliance.	Partially implemented	The project team has just started defining the quality assurance process that is expected to objectively evaluate adherence of the project monitoring and control process to its process description, standards, and procedures and to address noncompliance.
Review the activities, status, and results of the project monitoring and control process with higher level management, and resolve issues.	Fully implemented	
Capability level 2 not achieved		

## Table 18: ITWS Project Monitoring and Control: Detailed Findings on Level 1 Goals and Practices

Goal and desired practice	Rating	Comment
Goal: Actual performance and progress of the project are monitored against the project plan.	Satisfied	
Monitor the actual values of the project planning parameters against the project plan.	Fully implemented	
Monitor commitments against those identified in the project plan.	Fully implemented	
Monitor risks against those identified in the project plan.	Fully implemented	
Monitor the management of project data against the project plan.	Largely implemented	The project team monitors the management of project data against the project plan; however, it does not identify and document significant issues and impacts.
Monitor stakeholder involvement against the project plan.	Fully implemented	
Periodically review the project's progress, performance, and issues.	Fully implemented	
Review the accomplishments and results of the project at selected project milestones.	Fully implemented	
Goal: Corrective actions are managed to closure when the project's performance or results deviate significantly from the plan.	Satisfied	
Collect and analyze the issues and determine the corrective actions necessary to address the issues.	Fully implemented	
Take corrective action on identified issues.	Fully implemented	
Manage corrective actions to closure.	Fully implemented	
Capability level 1 achieved		

## Table 19: ITWS Project Monitoring and Control: Detailed Findings on Level 2 Goals and Practices

Unsatisfied	The goal is unsatisfied because two of the practices below are partially implemented.
Fully I implemented	
Fully implemented	
Fully implemented	
Fully implemented	
Fully implemented	
Partially implemented	The project team places designated work products of the project monitoring and control process under some levels of configuration management; however, the controls on these products are not adequate because all support contractors have full access to the system.
t Fully implemented	
Largely implemented	The project team monitors the process, but it does not use the data to control the process and take appropriate corrective action.
Partially implemented	The project team has just begun its quality assurance process, which is expected to objectively evaluate adherence of the project monitoring and control process to its process description, standards, and procedures and to address noncompliance.
Fully implemented	
	ol implemented t Fully implemented Fully implemented Fully e implemented fully implemented p Partially implemented Largely implemented Partially implemented Fully

#### Table 20: ASDE-X Project Monitoring and Control: Detailed Findings on Level 1 Goals and Practices

Goal and desired practice	Rating	Comment
Goal: Actual performance and progress of the project are monitored against the project plan.	Satisfied	
Monitor the actual values of the project planning parameters against the project plan.	Fully implemented	
Monitor commitments against those identified in the project plan.	Fully implemented	
Monitor risks against those identified in the project plan.	Fully implemented	
Monitor the management of project data against the project plan.	Largely implemented	The project team monitors the contractor documents, but internal documents, such as the project plan, have yet to be placed under formal configuration management control.
Monitor stakeholder involvement against the project plan.	Fully implemented	
Periodically review the project's progress, performance, and issues.	Fully implemented	
Review the accomplishments and results of the project at selected project milestones.	Fully implemented	
Goal: Corrective actions are managed to closure when the project's performance or results deviate significantly from the plan.	Satisfied	
Collect and analyze the issues and determine the corrective actions necessary to address the issues.	Fully implemented	
Take corrective action on identified issues.	Fully implemented	
Manage corrective actions to closure.	Fully implemented	
Capability level 1 achieved		

#### Table 21: ASDE-X Project Monitoring and Control: Detailed Findings on Level 2 Goals and Practices

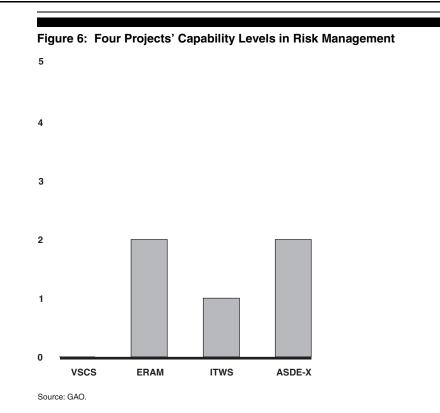
Goal and desired practice	Rating	Comment
Goal: The process is institutionalized as a managed process.	Unsatisfied	The goal is unsatisfied because one of the practices below is partially implemented.
Establish and maintain an organizational policy for blanning and performing the project monitoring and control process.	Fully implemented	
Establish and maintain the plan for performing the project nonitoring and control process.	Fully implemented	
Provide adequate resources for performing the project nonitoring and control process, developing the work products, and providing the services of the process.	Fully implemented	
Assign responsibility and authority for performing the process, developing the work products, and providing the services of the project monitoring and control process.	Largely implemented	The project team has assigned responsibility for the project planning process to various groups; however, it does not assign duties to individuals.
Frain the people performing or supporting the project nonitoring and control process as needed.	Fully implemented	
Place designated work products of the project monitoring and control process under appropriate levels of configuration management.	Largely implemented	The project team places designated contractor-related work products of the project monitoring and control process under appropriate levels of configuration management; however, internal documents have yet to be placed under configuration management control.
dentify and involve the relevant stakeholders of the project nonitoring and control process as planned.	Fully implemented	
Monitor and control the project monitoring and control process against the plan for performing the process, and ake appropriate corrective action.	Largely implemented	The project team monitors and controls the project monitoring and control process against the plan for performing the process; however, the metrics are collected by the contractor, and the project team does not maintain, record, or track the metrics on a monthly basis.
Dbjectively evaluate adherence of the project monitoring and control process to its process description, standards, and procedures, and address noncompliance.	Partially implemented	The project team has just begun its quality assurance process, which is expected to objectively evaluate adherence of the project monitoring and control process to its process description, standards, and procedures and to address noncompliance.
Review the activities, status, and results of the project nonitoring and control process with higher level nanagement, and resolve issues.	Fully implemented	
Capability level 2 not achieved		

# FAA Is Performing Most Risk Management Practices, but It Is Not Yet Fully Managing the Process

The purpose of risk management is to identify potential problems before they occur, so that risk-handling activities may be planned and invoked as needed across the life of the product or project to mitigate adverse impacts on achieving objectives. Effective risk management includes early and aggressive identification of risks through the involvement of relevant stakeholders. Early and aggressive detection of risk is important, because it is typically easier, less costly, and less disruptive to make changes and correct work efforts during the earlier phases of the project.

As shown in figure 6, three of the four FAA projects satisfied all criteria for the "performing" capability level (level 1) in this process area. The fourth project would have achieved level 1 if it had performed one more practice (see the overview in table 22 for details). Two of the four FAA projects also satisfied all criteria for the "managed" capability level (level 2) in this process area. While the other projects had differing weaknesses that contributed to this result, common weaknesses across some of the projects occurred in the area of monitoring and controlling the risk management process and in ensuring quality assurance of the process. As a result of these weaknesses, FAA faces increased likelihood that project risks will not be identified and addressed in a timely manner—thereby increasing the likelihood that projects will not meet cost, schedule, or performance goals.

Looked at another way, of the 68 practices we evaluated in this key process area, FAA projects had 59 practices that were fully or largely implemented and 9 practices that were partially or not implemented.



## Table 22: Four Projects' Appraisal Results in Risk Management

Goals and desired practices	VSCS	ERAM	ITWS	ASDE-)
Needed to achieve capability level 1:				
Goal: Preparation for risk management is conducted.	$\checkmark$	$\checkmark$	$\checkmark$	$\checkmark$
Determine risk sources and categories.	•	•	•	•
Define the parameters used to analyze and categorize risks and the parameters used to control the risk management effort.	٠	٠	•	•
Establish and maintain the strategy to be used for risk management.	•	•	•	•
Goal: Risks are identified and analyzed to determine their relative importance.	✓	✓	✓	✓
Identify and document the risks.	•	•	•	•
Evaluate and categorize each identified risk using the defined risk categories and parameters, and determine its relative priority.	٠	٠	٠	٠

(Continued From Previous Page)				
Goals and desired practices	VSCS	ERAM	ITWS	ASDE-X
<b>Goal:</b> Risks are handled and mitigated, where appropriate, to reduce adverse impacts on achieving objectives.		$\checkmark$	$\checkmark$	$\checkmark$
Develop a risk mitigation plan for the most important risks to the project, as defined by the risk management strategy.	۲	•	•	٠
Monitor the status of each risk periodically and implement the risk mitigation plan as appropriate.	О	•	•	٠
Capability level 1 achieved?	No	Yes	Yes	Yes
Additional needed to achieve capability level 2:				
Goal: The process is institutionalized as a managed process.	_	$\checkmark$	_	$\checkmark$
Establish and maintain an organizational policy for planning and performing the risk management process.	•	•	•	•
Establish and maintain the plan for performing the risk management process.	٠	•	•	•
Provide adequate resources for performing the risk management process, developing the work products, and providing the services of the process.	О	•	•	•
Assign responsibility and authority for performing the process, developing the work products, and providing the services of the risk management process.	۲	•	•	•
Train the people performing or supporting the risk management process as needed.	•	$\bullet$	۲	$\bullet$
Place designated work products of the risk management process under appropriate levels of configuration management.	٠	•	O	۲
Identify and involve the relevant stakeholders of the risk management process as planned.	0	•	۲	•
Monitor and control the risk management process against the plan for performing the process, and take appropriate corrective action.		۲	0	۲
Objectively evaluate adherence of the risk management process to its process description, standards, and procedures, and address noncompliance.	О	۲	O	•
Review the activities, status, and results of the risk management process with higher level management, and resolve issues.	О	•	•	٠
Capability level 2 achieved?	No	Yes	No	Yes

- ✓ Goal satisfied
- Goal not satisfied
- Practice fully implemented
- Practice largely implemented
- **O** Practice partially implemented
- O Practice not implemented

Sources: GAO, SEI.

Additional details on each project's appraisal results at successive capability levels are provided in tables 23 through 30. Specifically, tables 23 and 24 provide results for VSCS; tables 25 and 26 provide results for ERAM; tables 27 and 28 provide results for ITWS; and tables 29 and 30 provide results for ASDE-X.

## Table 23: VSCS Risk Management: Detailed Findings on Level 1 Goals and Practices

Goal and desired practice	Rating	Comment
Goal: Preparation for risk management is conducted.	Satisfied	
Determine risk sources and categories.	Fully implemented	
Define the parameters used to analyze and categorize risks and the parameters used to control the risk management effort.	Fully implemented	
Establish and maintain the strategy to be used for risk management.	Fully implemented	
Goal: Risks are identified and analyzed to determine their relative importance.	Satisfied	
Identify and document the risks.	Fully implemented	
Evaluate and categorize each identified risk using the defined risk categories and parameters, and determine its relative priority.	Fully implemented	
Goal: Risks are handled and mitigated, where appropriate, to reduce adverse impacts on achieving objectives.	Unsatisfied	The goal is unsatisfied because one of the practices below is partially implemented.
Develop a risk mitigation plan for the most important risks to the project, as defined by the risk management strategy.	Largely implemented	The project team has a high level risk mitigation plan that was developed as part of the project plan. However, this plan is not sufficiently detailed.
Monitor the status of each risk periodically and implement the risk mitigation plan as appropriate.	Partially implemented	While project officials stated that risks are discussed at meetings, there is little evidence that the project team monitors the status of each risk periodically or implements the risk mitigation plan.
Capability level 1 not achieved		

## Table 24: VSCS Risk Management: Detailed Findings on Level 2 Goals and Practices

Goal and desired practice	Rating	Comment
Goal: The process is institutionalized as a managed process.	Unsatisfied	The goal is unsatisfied because four of the practices below are partially implemented and one is not implemented.
Establish and maintain an organizational policy for planning and performing the risk management process.	Fully implemented	
Establish and maintain the plan for performing the risk management process.	Fully implemented	
Provide adequate resources for performing the risk management process, developing the work products, and providing the services of the process.	Partially implemented	Resources for performing the risk management process are not adequate. Some practices for this process area are not being performed because of a lack of resources.
Assign responsibility and authority for performing the process, developing the work products, and providing the services of the risk management process.	Largely implemented	The project team has assigned responsibility and authority for performing the process, developing the work products, and providing the services of the risk management process. However, all of these responsibilities have been assigned to a single individual, who also has other duties, thereby increasing the risk that these activities will not be robust.
Train the people performing or supporting the risk management process as needed.	Fully implemented	
Place designated work products of the risk management process under appropriate levels of configuration management.	Fully implemented	
Identify and involve the relevant stakeholders of the risk management process as planned.	Partially implemented	The project team stated that risks are identified and discussed periodically during meetings with relevant stakeholders; however, meeting minutes did not always document that risks were discussed with relevant stakeholders.
Monitor and control the risk management process against the plan for performing the process, and take appropriate corrective action.	Not implemented	The project team does not monitor and control the risk management process against the plan for performing the process or take appropriate corrective action.
Objectively evaluate adherence of the risk management process to its process description, standards, and procedures, and address noncompliance.	Partially implemented	The project team subjectively evaluates adherence to the risk management process. The project team does not objectively evaluate adherence of the risk management process to its process description, standards, and procedures, and it does not address noncompliance.
Review the activities, status, and results of the risk management process with higher level management, and resolve issues.	Partially implemented	Project personnel stated that risk management activities are discussed with higher level management. However, the meeting minutes generally did not show that the project team reviews the activities, status, and results of the risk management process with higher level management and resolves issues.

Capability level 2 not achieved

## Table 25: ERAM Risk Management: Detailed Findings on Level 1 Goals and Practices

Goal and desired practice	Rating	Comment
Goal: Preparation for risk management is conducted.	Satisfied	
Determine risk sources and categories.	Fully implemented	
Define the parameters used to analyze and categorize risks and the parameters used to control the risk management effort.	Fully implemented	
Establish and maintain the strategy to be used for risk management.	Fully implemented	
Goal: Risks are identified and analyzed to determine their relative importance.	Satisfied	
Identify and document the risks.	Fully implemented	
Evaluate and categorize each identified risk using the defined risk categories and parameters, and determine its relative priority.	Fully implemented	
Goal: Risks are handled and mitigated, where appropriate, to reduce adverse impacts on achieving objectives.	Satisfied	
Develop a risk mitigation plan for the most important risks to the project, as defined by the risk management strategy.	Fully implemented	
Monitor the status of each risk periodically and implement the risk mitigation plan as appropriate.	Fully implemented	
Capability level 1 achieved		

## Table 26: ERAM Risk Management: Detailed Findings on Level 2 Goals and Practices

Goal and desired practice	Rating	Comment
Goal: The process is institutionalized as a managed process.	Satisfied	
Establish and maintain an organizational policy for planning and performing the risk management process.	Fully implemented	
Establish and maintain the plan for performing the risk management process.	Fully implemented	
Provide adequate resources for performing the risk management process, developing the work products, and providing the services of the process.	Fully implemented	
Assign responsibility and authority for performing the process, developing the work products, and providing the services of the risk management process.	Fully implemented	
Train the people performing or supporting the risk management process as needed.	Fully implemented	
Place designated work products of the risk management process under appropriate levels of configuration management.	Fully implemented	
Identify and involve the relevant stakeholders of the risk management process as planned.	Fully implemented	
Monitor and control the risk management process against the plan for performing the process, and take appropriate corrective action.	Largely implemented	The project team monitors the risk management process against the plan for performing the process and takes appropriate corrective action. However, the team is not using the available data on a monthly basis to control the process.
Objectively evaluate adherence of the risk management process to its process description, standards, and procedures, and address noncompliance.	Largely implemented	The project team recently performed an audit on the risk management process that objectively evaluated adherence of the process to its process description, standards, and procedures, and addressed noncompliance; however, the team has just started defining its quality assurance process.
Review the activities, status, and results of the risk management process with higher level management, and resolve issues.	Fully implemented	
Capability level 2 achieved		
Sources: GAO	SEL	

#### Table 27: ITWS Risk Management: Detailed Findings on Level 1 Goals and Practices

Goal and desired practice	Rating	Comment
Goal: Preparation for risk management is conducted.	Satisfied	
Determine risk sources and categories.	Fully implemented	
Define the parameters used to analyze and categorize risks and the parameters used to control the risk management effort.	Fully implemented	
Establish and maintain the strategy to be used for risk management.	Fully implemented	
Goal: Risks are identified and analyzed to determine their relative importance.	Satisfied	
Identify and document the risks.	Fully implemented	
Evaluate and categorize each identified risk using the defined risk categories and parameters, and determine its relative priority.	Fully implemented	
Goal: Risks are handled and mitigated, where appropriate, to reduce adverse impacts on achieving objectives.	Satisfied	
Develop a risk mitigation plan for the most important risks to the project, as defined by the risk management strategy.	Fully implemented	
Monitor the status of each risk periodically and implement the risk mitigation plan as appropriate.	Fully implemented	
Capability level 1 achieved		

## Table 28: ITWS Risk Management: Detailed Findings on Level 2 Goals and Practices

Goal and desired practice	Rating	Comment
Goal: The process is institutionalized as a managed process.	Unsatisfied	The goal is unsatisfied because three of the practices below are partially implemented.
Establish and maintain an organizational policy for planning and performing the risk management process.	Fully implemented	
Establish and maintain the plan for performing the risk nanagement process.	Fully implemented	
Provide adequate resources for performing the risk nanagement process, developing the work products, and providing the services of the process.	Fully implemented	
Assign responsibility and authority for performing the process, developing the work products, and providing he services of the risk management process.	Fully implemented	
Frain the people performing or supporting the risk nanagement process as needed.	Largely implemented	Key members of the project team are trained on the risk management process; however, other project team members have yet to be trained.
Place designated work products of the risk management process under appropriate levels of configuration nanagement.	Partially implemented	The project team places designated work products of the risk management process under some levels of configuration management; however, the controls on these products are not adequate because all support contractors have full access to the system.
dentify and involve the relevant stakeholders of the risk nanagement process as planned.	Largely implemented	The project team has involved certain individuals in the monitoring of risks; however, stakeholders are not identified in the risk management plan, and the project lead has not approved the list of stakeholders.
Monitor and control the risk management process against the plan for performing the process, and take appropriate corrective action.	Partially implemented	The project team is using a risk management database; however, there is no evidence that the project team is monitoring and controlling the risk management process against the plan for performing the risk management process and taking appropriate corrective action.
Dbjectively evaluate adherence of the risk management process to its process description, standards, and procedures, and address noncompliance.	Partially implemented	The project team has just begun its quality assurance process, which is expected to objectively evaluate adherence of the risk management process to its process description, standards, and procedures and to address noncompliance.
Review the activities, status, and results of the risk nanagement process with higher level management, and resolve issues.	Fully implemented	
Capability level 2 not achieved		

## Table 29: ASDE-X Risk Management: Detailed Findings on Level 1 Goals and Practices

Goal and desired practice	Rating	Comment
Goal: Preparation for risk management is conducted.	Satisfied	
Determine risk sources and categories.	Fully implemented	
Define the parameters used to analyze and categorize risks and the parameters used to control the risk management effort.	Fully implemented	
Establish and maintain the strategy to be used for risk management.	Fully implemented	
Goal: Risks are identified and analyzed to determine their relative importance.	Satisfied	
Identify and document the risks.	Fully implemented	
Evaluate and categorize each identified risk using the defined risk categories and parameters, and determine its relative priority.	Fully implemented	
Goal: Risks are handled and mitigated, where appropriate, to reduce adverse impacts on achieving objectives.	Satisfied	
Develop a risk mitigation plan for the most important risks to the project, as defined by the risk management strategy.	Fully implemented	
Monitor the status of each risk periodically and implement the risk mitigation plan as appropriate.	Fully implemented	
Capability level 1 achieved		

## Table 30: ASDE-X Risk Management: Detailed Findings on Level 2 Goals and Practices

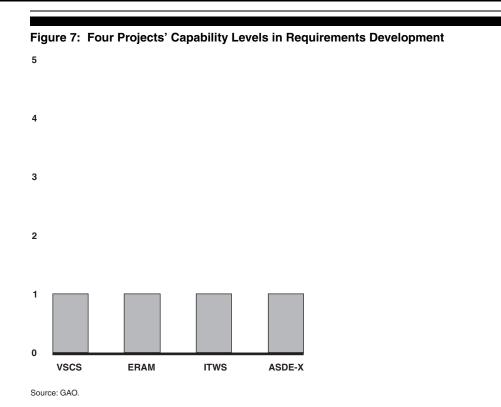
Goal and desired practice	Rating	Comment
Goal: The process is institutionalized as a managed process.	Satisfied	
Establish and maintain an organizational policy for planning and performing the risk management process.	Fully implemented	
Establish and maintain the plan for performing the risk management process.	Fully implemented	
Provide adequate resources for performing the risk management process, developing the work products, and providing the services of the process.	Fully implemented	
Assign responsibility and authority for performing the process, developing the work products, and providing the services of the risk management process.	Fully implemented	
Train the people performing or supporting the risk management process as needed.	Fully implemented	
Place designated work products of the risk management process under appropriate levels of configuration management.	Largely implemented	The project team places designated contractor-related work products of the risk management process under appropriate levels of configuration management; however, internal documents have yet to be placed under configuration management control.
Identify and involve the relevant stakeholders of the risk management process as planned.	Fully implemented	
Monitor and control the risk management process against the plan for performing the process, and take appropriate corrective action.	Largely implemented	The project team monitors and controls the risk management process against the plan for performing the process; however, the metrics are collected by the contractor, and the project team does not maintain, record, or track the metrics on a monthly basis, therefore making it difficult to take appropriate corrective action.
Objectively evaluate adherence of the risk management process to its process description, standards, and procedures, and address noncompliance.	Fully implemented	
Review the activities, status, and results of the risk management process with higher level management, and resolve issues.	Fully implemented	
Capability level 2 achieved		

## FAA Is Performing Requirements Development Practices, but It Is Not Yet Fully Managing the Process

The purpose of requirements development is to produce and analyze customer, product, and product-component needs. This process area addresses the needs of relevant stakeholders, including those pertinent to various product life-cycle phases. It also addresses constraints caused by the selection of design solutions. The development of requirements includes elicitation, analysis, validation, and communication of customer and stakeholder needs and expectations.

As shown in figure 7, all four FAA projects satisfied all criteria for the "performing" capability level (level 1) in this process area. None of the four projects satisfied all criteria for the "managing" capability level (level 2). While all four projects had differing weaknesses that contributed to this result, common weaknesses across multiple projects occurred in the areas of training people and in ensuring quality assurance of the requirements development process, as shown in the overview in table 31. As a result of these weaknesses, FAA is exposed to increased risks that projects will not fulfill mission and user needs.

Looked at another way, of the 84 practices we evaluated in this key process area, FAA projects had 77 practices that were fully or largely implemented and 7 practices that were partially or not implemented.



## Table 31: Four Projects' Appraisal Results in Requirements Development

Goals and desired practices		ERAM	ITWS	ASDE-X
Needed to achieve capability level 1:				
<b>Goal:</b> Stakeholder needs, expectations, constraints, and interfaces are collected and translated into customer requirements.	√	✓	√	✓
Identify and collect stakeholder needs, expectations, constraints, and interfaces for all phases of the product life cycle.	•	•	•	•
Transform stakeholder needs, expectations, constraints, and interfaces into customer requirements.	۲	•	•	٠
<b>Goal:</b> Customer requirements are refined and elaborated to develop product and product- component requirements.	√	✓	√	✓
Establish and maintain product and product-component requirements that are based on the customer requirements.	۲	•	•	٠
Allocate the requirements for each product component.	۲	•	•	•

Chapter 5 FAA Is Performing Requirements Development Practices, but It Is Not Yet Fully Managing the Process

Goals and desired practices	VSCS	ERAM	ITWS	ASDE-X
Identify interface requirements.	•	•	•	•
<b>Goal</b> : The requirements are analyzed and validated, and a definition of required functionality s developed.	$\checkmark$	$\checkmark$	$\checkmark$	$\checkmark$
Establish and maintain operational concepts and associated scenarios.		$\bullet$	$\bullet$	$\bullet$
Establish and maintain a definition of required functionality.	۲	•	$\bullet$	•
Analyze requirements to ensure that they are necessary and sufficient.	۲	•	•	•
Validate requirements to ensure that the resulting product will perform appropriately in its intended-use environment.	٠	•	•	•
Capability level 1 achieved?	Yes	Yes	Yes	Yes
Additional needed to achieve capability level 2:				
Goal: Stakeholder needs, expectations, constraints, and interfaces are collected and aranslated into customer requirements. <sup>a</sup>	✓	✓	✓	✓
Elicit stakeholder needs, expectations, constraints, and interfaces for all phases of the product life cycle.	•	•	۲	•
<b>Goal:</b> The requirements are analyzed and validated, and a definition of required functionality s developed. <sup>a</sup>	✓	✓	✓	✓
Validate requirements to ensure that the resulting product will perform as intended in the user's environment using multiple techniques as appropriate.	۲	•	•	•
Goal: The process is institutionalized as a managed process.	_	_	_	_
Establish and maintain an organizational policy for planning and performing the requirements development process.	•	•	•	•
Establish and maintain the plan for performing the requirements development process.	•	•	$\bullet$	•
Provide adequate resources for performing the requirements development process, developing the work products, and providing the services of the process.	•	•	۲	•
Assign responsibility and authority for performing the process, developing the work products and providing the services of the requirements development process.		•	•	۲
Train the people performing or supporting the requirements development process as needed.	•	•	О	O
Place designated work products of the requirements development process under appropriate levels of configuration management.		٠	0	۲
Identify and involve the relevant stakeholders of the requirements development process as planned.	٠	٠	•	٠
Monitor and control the requirements development process against the plan for performing the process, and take appropriate corrective action.	O	۲	۲	•
Objectively evaluate adherence of the requirements development process to its process description, standards, and procedures, and address noncompliance.	٠	0	0	O
Review the activities, status, and results of the requirements development process with higher level management, and resolve issues.	٠	٠	۲	•
Capability level 2 achieved?	No	No	No	No

✓ Goal satisfied

Goal not satisfied

• Practice fully implemented

• Practice largely implemented

O Practice partially implemented

O Practice not implemented

Sources: GAO, SEI.

<sup>a</sup>This goal is repeated at both capability levels 1 and 2, but it comprises more advanced practices at level 2.

Additional details on each project's appraisal results at successive capability levels are provided in tables 32 through 39. Specifically, tables 32 and 33 provide results for VSCS; tables 34 and 35 provide results for ERAM; tables 36 and 37 provide results for ITWS; and tables 38 and 39 provide results for ASDE-X.

### Table 32: VSCS Requirements Development: Detailed Findings on Level 1 Goals and Practices

Goal and desired practice	Rating	Comment
Goal: Stakeholder needs, expectations, constraints, and interfaces are collected and translated into customer requirements.	Satisfied	
Identify and collect stakeholder needs, expectations, constraints, and interfaces for all phases of the product life cycle.	Fully implemented	
Transform stakeholder needs, expectations, constraints, and interfaces into customer requirements.	Largely implemented	The project team usually—but not always—transforms stakeholder needs, expectations, constraints, and interfaces into customer requirements.
Goal: Customer requirements are refined and elaborated to develop product and product- component requirements.	Satisfied	
Establish and maintain product and product-component requirements that are based on the customer requirements.	Largely implemented	The project team has established and usually—but not always—maintains product and product-component requirements that are based on the customer requirements.
Allocate the requirements for each product component.	Largely implemented	The project team usually—but not always—allocates the requirements for each product component.
Identify interface requirements.	Fully implemented	
Goal: The requirements are analyzed and validated, and a definition of required functionality is developed.	Satisfied	
Establish and maintain operational concepts and associated scenarios.	Fully implemented	
Establish and maintain a definition of required functionality.	Largely implemented	The project team has established and usually—but not always—maintains a definition of required functionality.

Goal and desired practice	Rating	Comment
Analyze requirements to ensure that they are necessary and sufficient.	Largely implemented	The project team usually—but not always—analyzes requirements to ensure that they are necessary and sufficient.
Validate requirements to ensure that the resulting product will perform appropriately in its intended-use environment.	Fully implemented	
Capability level 1 achieved		
Sources: GAO, SI	EI.	

## Table 33: VSCS Requirements Development: Detailed Findings on Level 2 Goals and Practices

Goal and desired practice	Rating	Comment
Goal: Stakeholder needs, expectations, constraints, and interfaces are collected and translated into customer requirements.	Satisfied	
Elicit stakeholder needs, expectations, constraints, and interfaces for all phases of the product life cycle.	Fully implemented	
Goal: The requirements are analyzed and validated, and a definition of required functionality is developed.	Satisfied	
Validate requirements to ensure that the resulting product will perform as intended in the user's environment using multiple techniques as appropriate.	Largely implemented	The project team usually—but not always—validates requirements to ensure that the resulting product will perform as intended in the user's environment using multiple techniques as appropriate.
Goal: The process is institutionalized as a managed process.	Unsatisfied	The goal is unsatisfied because one of the practices below is partially implemented.
Establish and maintain an organizational policy for planning and performing the requirements development process.	Fully implemented	
Establish and maintain the plan for performing the requirements development process.	Fully implemented	
Provide adequate resources for performing the requirements development process, developing the work products, and providing the services of the process.	Fully implemented	
Assign responsibility and authority for performing the process, developing the work products, and providing the services of the requirements development process.	Fully implemented	
Train the people performing or supporting the requirements development process as needed.	Fully implemented	
Place designated work products of the requirements development process under appropriate levels of configuration management.	Fully implemented	
Identify and involve the relevant stakeholders of the requirements development process as planned.	Fully implemented	

(Continued From Previous Page)		
Goal and desired practice	Rating	Comment
Monitor and control the requirements development process against the plan for performing the process, and take appropriate corrective action.	Partially implemented	The project team does not consistently monitor and control the requirements development process against the plan for performing the process and take appropriate corrective action, although it does some of these activities.
Objectively evaluate adherence of the requirements development process to its process description, standards, and procedures, and address noncompliance.	Fully implemented	
Review the activities, status, and results of the requirements development process with higher level management, and resolve issues.	Fully implemented	
Capability level 2 not achieved		
	-1	

#### Table 34: ERAM Requirements Development: Detailed Findings on Level 1 Goals and Practices

Goal and desired practice	red practice Rating Com		
Goal: Stakeholder needs, expectations, constraints, and interfaces are collected and translated into customer requirements.	Satisfied		
Identify and collect stakeholder needs, expectations, constraints, and interfaces for all phases of the product life cycle.	Fully implemented		
Transform stakeholder needs, expectations, constraints, and interfaces into customer requirements.	Fully implemented		
Goal: Customer requirements are refined and elaborated to develop product and product-component requirements.	Satisfied		
Establish and maintain product and product-component requirements that are based on the customer requirements.	Fully implemented		
Allocate the requirements for each product component.	Fully implemented		
Identify interface requirements.	Fully implemented		
Goal: The requirements are analyzed and validated, and a definition of required functionality is developed.	Satisfied		
Establish and maintain operational concepts and associated scenarios.	Fully implemented		
Establish and maintain a definition of required functionality.	Fully implemented		
Analyze requirements to ensure that they are necessary and sufficient.	Fully implemented		
Validate requirements to ensure that the resulting product will perform appropriately in its intended-use environment.	Fully implemented		
Capability level 1 achieved			

## Table 35: ERAM Requirements Development: Detailed Findings on Level 2 Goals and Practices

Goal and desired practice	Rating	Comment
Goal: Stakeholder needs, expectations, constraints, and interfaces are collected and translated into customer requirements.	Satisfied	
Elicit stakeholder needs, expectations, constraints, and interfaces for all phases of the product life cycle.	Fully implemented	
Goal: The requirements are analyzed and validated, and a definition of required functionality is developed.	Satisfied	
Validate requirements to ensure that the resulting product will perform as intended in the user's environment using multiple techniques as appropriate.	Fully implemented	
Goal: The process is institutionalized as a managed process.	Unsatisfied	The goal is unsatisfied because one of the practices below is partially implemented.
Establish and maintain an organizational policy for planning and performing the requirements development process.	Fully implemented	
Establish and maintain the plan for performing the requirements development process.	Fully implemented	
Provide adequate resources for performing the requirements development process, developing the work products, and providing the services of the process.	Fully implemented	
Assign responsibility and authority for performing the process, developing the work products, and providing the services of the requirements development process.	Fully implemented	
Train the people performing or supporting the requirements development process as needed.	Fully implemented	
Place designated work products of the requirements development process under appropriate levels of configuration management.	Fully implemented	
Identify and involve the relevant stakeholders of the requirements development process as planned.	Fully implemented	
Monitor and control the requirements development process against the plan for performing the process, and take appropriate corrective action.	Largely implemented	The project team monitors the requirements development process against the plan by reviewing periodic data; however, the project team does not always use these data to control the requirements development process.
Objectively evaluate adherence of the requirements development process to its process description, standards, and procedures, and address noncompliance.	Partially implemented	The project team has just started defining its quality assurance process, which is expected to objectively evaluate adherence of the requirements development process to its description, standards, and procedures and to address noncompliance.

(Continued From Previous Page)				
Goal and desired practice	Rating	Comment		
Review the activities, status, and results of the requirements development process with higher level management, and resolve issues.	Fully implemented			
Capability level 2 not achieved				
Sources: GAO,	SEI.			

## Table 36: ITWS Requirements Development: Detailed Findings on Level 1 Goals and Practices

Goal: Stakeholder needs, expectations, constraints, and interfaces are collected and translated into customer requirements.	Satisfied	
customer requirements.		
Identify and collect stakeholder needs, expectations, constraints, and interfaces for all phases of the product life cycle.	Fully implemented	
Transform stakeholder needs, expectations, constraints, and interfaces into customer requirements.	Fully implemented	
Goal: Customer requirements are refined and elaborated to develop product and product- component requirements.	Satisfied	
Establish and maintain product and product-component requirements that are based on the customer requirements.	Fully implemented	
Allocate the requirements for each product component.	Fully implemented	
Identify interface requirements.	Fully implemented	
Goal: The requirements are analyzed and validated, and a definition of required functionality is developed.	Satisfied	
Establish and maintain operational concepts and associated scenarios.	Fully implemented	
Establish and maintain a definition of required functionality.	Fully implemented	
Analyze requirements to ensure that they are necessary and sufficient.	Fully implemented	
Validate requirements to ensure that the resulting product will perform appropriately in its intended-use environment.	Fully implemented	
Capability level 1 achieved		

## Table 37: ITWS Requirements Development: Detailed Findings on Level 2 Goals and Practices

Goal and desired practice	Rating	Comment
Goal: Stakeholder needs, expectations, constraints, and interfaces are collected and translated into customer requirements.	Satisfied	
Elicit stakeholder needs, expectations, constraints, and interfaces for all phases of the product life cycle.	Largely implemented	The project team has outlined a process for eliciting stakeholder needs, expectations, constraints, and interfaces for all phases of the product life cycle through the system engineering plan; however, the team did not provide evidence that this practice is performed.
Goal: The requirements are analyzed and validated, and a definition of required functionality is developed.	Satisfied	
Validate requirements to ensure that the resulting product will perform as intended in the user's environment using multiple techniques as appropriate.	Fully implemented	
Goal: The process is institutionalized as a managed process.	Unsatisfied	The goal is unsatisfied because three of the practices below are partially implemented.
Establish and maintain an organizational policy for planning and performing the requirements development process.	Fully implemented	
Establish and maintain the plan for performing the requirements development process.	Fully implemented	
Provide adequate resources for performing the requirements development process, developing the work products, and providing the services of the process.	Largely implemented	The project team has adequate personnel resources; however, the project team does not have adequate software resources for performing and providing the services of the requirements development process.
Assign responsibility and authority for performing the process, developing the work products, and providing the services of the requirements development process.	Fully implemented	
Train the people performing or supporting the requirements development process as needed.	Partially implemented	The project team did not provide adequate supporting evidence that FAA personnel are trained on performing or supporting the requirements development process as needed.
Place designated work products of the requirements development process under appropriate levels of configuration management.	Partially implemented	The project team places designated work products of the requirements development process under some levels of configuration management; however, the controls on these products are not adequate because all support contractors have full access to the system.
Identify and involve the relevant stakeholders of the requirements development process as planned.	Fully implemented	
Monitor and control the requirements development process against the plan for performing the process, and take appropriate corrective action.	Largely implemented	The project team is using metrics for monitoring the process, and project officials reported that the team was controlling the process; however, the team did not provide sufficient evidence that it is controlling the requirements development process against the plan and taking appropriate corrective action.

(Continued From Previous Page)		
Goal and desired practice	Rating	Comment
Objectively evaluate adherence of the requirements development process to its process description, standards, and procedures, and address noncompliance.	Partially implemented	The project team has just begun its quality assurance process, which is expected to objectively evaluate adherence of the requirements development process to its process description, standards, and procedures and to address noncompliance.
Review the activities, status, and results of the requirements development process with higher level management, and resolve issues.	Largely implemented	At the beginning of the project, the project team reviewed the status and the results of the requirements development process during the product team meetings. However, the project team did not provide adequate support that the status of the requirements development process was currently being reviewed.

#### Table 38: ASDE-X Requirements Development: Detailed Findings on Level 1 Goals and Practices

Goal and desired practice	Rating	Comment
Goal: Stakeholder needs, expectations, constraints, and interfaces are collected and translated into customer requirements.	Satisfied	
Identify and collect stakeholder needs, expectations, constraints, and interfaces for all phases of the product life cycle.	Fully implemented	
Transform stakeholder needs, expectations, constraints, and interfaces into customer requirements.	Fully implemented	
Goal: Customer requirements are refined and elaborated to develop product and product- component requirements.	Satisfied	
Establish and maintain product and product-component requirements that are based on the customer requirements.	Fully implemented	
Allocate the requirements for each product component.	Fully implemented	
Identify interface requirements.	Fully implemented	
Goal: The requirements are analyzed and validated, and a definition of required functionality is developed.	Satisfied	
Establish and maintain operational concepts and associated scenarios.	Fully implemented	
Establish and maintain a definition of required functionality.	Fully implemented	
Analyze requirements to ensure that they are necessary and sufficient.	Fully implemented	
Validate requirements to ensure that the resulting product will perform appropriately in its intended-use environment.	Fully implemented	
Capability level 1 achieved		

## Table 39: ASDE-X Requirements Development: Detailed Findings on Level 2 Goals and Practices

Goal and desired practice	Rating	Comment
Goal: Stakeholder needs, expectations, constraints, and interfaces are collected and translated into customer requirements.	Satisfied	
Elicit stakeholder needs, expectations, constraints, and interfaces for all phases of the product life cycle.	Fully implemented	
Goal: The requirements are analyzed and validated, and a definition of required functionality is developed.	Satisfied	
Validate requirements to ensure that the resulting product will perform as intended in the user's environment using multiple techniques as appropriate.	Fully implemented	
Goal: The process is institutionalized as a managed process.	Unsatisfied	The goal is unsatisfied because two of the practices below are partially implemented.
Establish and maintain an organizational policy for planning and performing the requirements development process.	Fully implemented	
Establish and maintain the plan for performing the requirements development process.	Fully implemented	
Provide adequate resources for performing the requirements development process, developing the work products, and providing the services of the process.	Fully implemented	
Assign responsibility and authority for performing the process, developing the work products, and providing the services of the requirements development process.	Largely implemented	The project team assigns responsibility and authority to various groups to perform the requirements development process. However, there is no single document that identifies specific requirements development duties by project team individual.
Train the people performing or supporting the requirements development process as needed.	Partially implemented	The project team is in the process of designing a training class, but it has not yet trained the people performing or supporting the requirements development process.
Place designated work products of the requirements development process under appropriate levels of configuration management.	Largely implemented	The project team places designated work products of the requirements development process under appropriate levels of configuration management; however, internal documents have yet to be placed under configuration management control.
Identify and involve the relevant stakeholders of the requirements development process as planned.	Fully implemented	
Monitor and control the requirements development process against the plan for performing the process, and take appropriate corrective action.	Fully implemented	
Objectively evaluate adherence of the requirements development process to its process description, standards, and procedures, and address noncompliance.	Partially implemented	The project team has just begun its quality assurance process, which is expected to objectively evaluate adherence of the requirements development process to its process description, standards, and procedures and to address noncompliance.

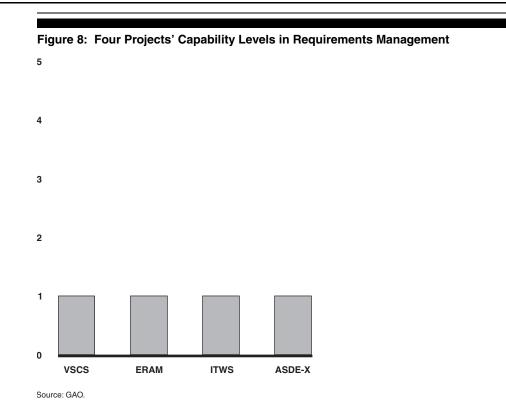
(Continued From Previous Page)		
Goal and desired practice	Rating	Comment
Review the activities, status, and results of the requirements development process with higher level management, and resolve issues.	Fully implemented	
Capability level 2 not achieved		

# FAA Is Performing Requirements Management Practices, but It Is Not Yet Fully Managing the Process

The purpose of requirements management is to manage the project's product components and to identify inconsistencies between requirements and the project's plans and work products. This process area includes managing all technical and nontechnical requirements and any changes to these requirements as they evolve.

As shown in figure 8, all four FAA projects satisfied all criteria for the "performing" capability level (level 1) in this process area, but none satisfied all criteria for achieving a "managed" capability level (level 2). While the projects had differing weaknesses that contributed to this result, a common weakness across most of the projects occurred in the area of ensuring quality assurance of the requirements management process, as shown in the overview in table 40. As a result of these weaknesses, FAA is exposed to increased risks that projects will not fulfill mission and user needs.

Looked at another way, of the 60 practices we evaluated in this key process area, FAA projects had 54 practices that were fully or largely implemented and 6 practices that were partially or not implemented.



#### Table 40: Four Projects' Appraisal Results in Requirements Management

Goals and desired practices	VSCS	ERAM	ITWS	ASDE-X
Needed to achieve capability level 1:				
<b>Goal:</b> Requirements are managed, and inconsistencies with project plans and work products are identified.	~	✓	~	✓
Develop an understanding with the requirements providers on the meaning of the requirements.	•	•	•	٠
Manage changes to the requirements as they evolve during the project.	•	•	•	•
Identify inconsistencies between the project plans and work products and the requirements.	۲	٠	$\bullet$	$\bullet$
Capability level 1 achieved?	Yes	Yes	Yes	Yes

#### Chapter 6 FAA Is Performing Requirements Management Practices, but It Is Not Yet Fully Managing the Process

(Continued From Previous Page)				
Goals and desired practices	VSCS	ERAM	ITWS	ASDE-X
Additional needed to achieve capability level 2:				
<b>Goal:</b> Requirements are managed, and inconsistencies with project plans and work products are identified. <sup>a</sup>	~	✓	~	$\checkmark$
Obtain commitment to the requirements from the project participants.	•	•	•	•
Maintain bidirectional traceability between the requirements and the project plans and work products.	۲	•	•	•
Goal: The process is institutionalized as a managed process.	_	_	_	_
Establish and maintain an organizational policy for planning and performing the requirements management process.	•	•	•	•
Establish and maintain the plan for performing the requirements management process.	•	•	•	•
Provide adequate resources for performing the requirements management process, developing the work products, and providing the services of the process.	•	•	۲	•
Assign responsibility and authority for performing the process, developing the work products, and providing the services of the requirements management process.		•	•	۲
Train the people performing or supporting the requirements management process as needed.	•	•	0	۲
Place designated work products of the requirements management process under appropriate levels of configuration management.	•	•	0	۲
Identify and involve the relevant stakeholders of the requirements management process as planned.	•	٠	•	٠
Monitor and control the requirements management process against the plan for performing the process, and take appropriate corrective action.		۲	۲	٠
Objectively evaluate adherence of the requirements management process to its process description, standards, and procedures, and address noncompliance.	•	О	O	O
Review the activities, status, and results of the requirements management process with higher level management, and resolve issues.	•	٠	۲	٠
Capability level 2 achieved?	No	No	No	No

✓ Goal satisfied

Goal not satisfied

• Practice fully implemented

• Practice largely implemented

**O** Practice partially implemented

O Practice not implemented

Source: GAO, SEI.

<sup>a</sup>This goal is repeated at both capability levels 1 and 2, but it comprises more advanced practices at level 2.

Additional details on each project's appraisal results at successive capability levels are provided in tables 41 through 48. Specifically, tables 41 and 42 provide results for VSCS; tables 43 and 44 provide results for ERAM;

tables 45 and 46 provide results for ITWS; and tables 47 and 48 provide results for ASDE-X.

## Table 41: VSCS Requirements Management: Detailed Findings on Level 1 Goals and Practices

Rating	Comment
Satisfied	
Fully implemented	
Fully implemented	
Largely implemented	The project team usually—but not always—identifies inconsistencies between the project plans and work products and the requirements.
	Satisfied Fully implemented Fully implemented Largely

Sources: GAO, SEI.

### Table 42: VSCS Requirements Management: Detailed Findings on Level 2 Goals and Practices

Goal and desired practice	Rating	Comment
Goal: Requirements are managed and inconsistencies with project plans and work products are identified.	Satisfied	
Obtain commitment to the requirements from the project participants.	Fully implemented	
Maintain bidirectional traceability between the requirements and the project plans and work products.	Largely implemented	The project team usually—but not always—maintains bidirectional traceability between the requirements and the project plans and work products.
Goal: The process is institutionalized as a managed process.	Unsatisfied	The goal is unsatisfied because one of the practices below is partially implemented.
Establish and maintain an organizational policy for planning and performing the requirements management process.	Fully implemented	
Establish and maintain the plan for performing the requirements management process.	Fully implemented	
Provide adequate resources for performing the requirements management process, developing the work products, and providing the services of the process.	Fully implemented	

(Continued From Previous Page)		
Goal and desired practice	Rating	Comment
Assign responsibility and authority for performing the process, developing the work products, and providing the services of the requirements management process.	Fully implemented	
Train the people performing or supporting the requirements management process as needed.	Fully implemented	
Place designated work products of the requirements management process under appropriate levels of configuration management.	Fully implemented	
Identify and involve the relevant stakeholders of the requirements management process as planned.	Fully implemented	
Monitor and control the requirements management process against the plan for performing the process, and take appropriate corrective action.	Partially implemented	The project team does not consistently monitor or control the requirements management process against the plan for performing the process or take appropriate corrective action.
Objectively evaluate adherence of the requirements management process to its process description, standards, and procedures, and address noncompliance.	Fully implemented	
Review the activities, status, and results of the requirements management process with higher level management, and resolve issues.	Fully implemented	
Capability level 2 not achieved		

Sources: GAO, SEI.

## Table 43: ERAM Requirements Management: Detailed Findings on Level 1 Goals and Practices

Goal and desired practice	Rating	Finding
Goal: Requirements are managed and inconsistencies with project plans and work products are identified.	Satisfied	
Develop an understanding with the requirements providers on the meaning of the requirements.	Fully implemented	
Manage changes to the requirements as they evolve during the project.	Fully implemented	
Identify inconsistencies between the project plans and work products and the requirements.	Fully implemented	
Capability level 1 achieved		

## Table 44: ERAM Requirements Management: Detailed Findings on Level 2 Goals and Practices

Goal and desired practice	Rating	Comment
Goal: Requirements are managed and inconsistencies with project plans and work products are identified.	Satisfied	
Obtain commitment to the requirements from the project participants.	Fully implemented	
Maintain bidirectional traceability between the requirements and the project plans and work products.	Fully implemented	
Goal: The process is institutionalized as a managed process.	Unsatisfied	
Establish and maintain an organizational policy for planning and performing the requirements management process.	Fully implemented	
Establish and maintain the plan for performing the requirements management process.	Fully implemented	
Provide adequate resources for performing the requirements management process, developing the work products, and providing the services of the process.	Fully implemented	
Assign responsibility and authority for performing the process, developing the work products, and providing the services of the requirements management process.	Fully implemented	
Train the people performing or supporting the requirements management process as needed.	Fully implemented	
Place designated work products of the requirements management process under appropriate levels of configuration management.	Fully implemented	
Identify and involve the relevant stakeholders of the requirements management process as planned.	Fully implemented	
Monitor and control the requirements management process against the plan for performing the process, and take appropriate corrective action.	Largely implemented	The project team usually—but not always—monitors and controls the requirements management process against the plan for performing the process and takes appropriate corrective action.
Objectively evaluate adherence of the requirements management process to its process description, standards, and procedures, and address noncompliance.	Partially implemented	The project team has just started defining its quality assurance process, which is expected to objectively evaluate adherence of the requirements management process to its process description, standards, and address noncompliance.
Review the activities, status, and results of the requirements management process with higher level management, and resolve issues.	Fully implemented	
Capability level 2 not achieved		

### Table 45: ITWS Requirements Management: Detailed Findings on Level 1 Goals and Practices

Goal and desired practice	Rating	Comment
Goal: Requirements are managed and inconsistencies with project plans and work products are identified.	Satisfied	
Develop an understanding with the requirements providers on the meaning of the requirements.	Fully implemented	
Manage changes to the requirements as they evolve during the project.	Fully implemented	
Identify inconsistencies between the project plans and work products and the requirements.	Fully implemented	
Capability level 1 achieved		

Sources: GAO, SEI.

#### Table 46: ITWS Requirements Management: Detailed Findings on Level 2 Goals and Practices

Goal and desired practice	Rating	Comment
Goal: Requirements are managed and inconsistencies with project plans and work products are identified.	Satisfied	
Obtain commitment to the requirements from the project participants.	Fully implemented	
Maintain bidirectional traceability between the requirements and the project plans and work products.	Fully implemented	
Goal: The process is institutionalized as a managed process.	Unsatisfied	The goal is unsatisfied because three of the practices below are partially implemented.
Establish and maintain an organizational policy for planning and performing the requirements management process.	Fully implemented	
Establish and maintain the plan for performing the requirements management process.	Fully implemented	
Provide adequate resources for performing the requirements management process, developing the work products, and providing the services of the process.	Largely implemented	The project team has adequate resources to review requirements and assign requirements management responsibilities to resources; however, the project team does not have adequate software resources for performing and providing the services of the requirements management process.
Assign responsibility and authority for performing the process, developing the work products, and providing the services of the requirements management process.	Fully implemented	

#### Chapter 6 FAA Is Performing Requirements Management Practices, but It Is Not Yet Fully Managing the Process

(Continued From Previous Page)		
Goal and desired practice	Rating	Comment
Train the people performing or supporting the requirements management process as needed.	Partially implemented	The project team stated that training was conducted; however, the team did not provide sufficient evidence that FAA personnel are trained as needed on performing or supporting the requirements management process.
Place designated work products of the requirements management process under appropriate levels of configuration management.	Partially implemented	The project team places designated work products of the requirements management process under some levels of configuration management; however, the controls on these products are not adequate because all of the support contractors have full access to the system.
Identify and involve the relevant stakeholders of the requirements management process as planned.	Fully implemented	
Monitor and control the requirements management process against the plan for performing the process, and take appropriate corrective action.	Largely implemented	The project team is using metrics for monitoring the process but did not provide sufficient evidence that it is controlling the requirements management process against the plan and taking appropriate corrective action.
Objectively evaluate adherence of the requirements management process to its process description, standards, and procedures, and address noncompliance.	Partially implemented	The project team has just begun its quality assurance process, which is expected to objectively evaluate adherence of the requirements management process to its process description, standards, and procedures and to address noncompliance.
Review the activities, status, and results of the requirements management process with higher level management, and resolve issues.	Largely implemented	At the beginning of the project, the project team reviewed the status and the results of the requirements management process during meetings. However, the project team did not provide adequate evidence that the status of the requirements management process was currently being reviewed.

#### Table 47: ASDE-X Requirements Management: Detailed Findings on Level 1 Goals and Practices

Rating	Comment
Satisfied	
Fully implemented	
Fully implemented	
Fully implemented	
	Satisfied Fully implemented Fully Fully

Sources: GAO, SEI.

#### Table 48: ASDE-X Requirements Management: Detailed Findings on Level 2 Goals and Practices

Goal and desired practice	Rating	Comment
Goal: Requirements are managed and inconsistencies with project plans and work products are identified.	Satisfied	
Obtain commitment to the requirements from the project participants.	Fully implemented	
Maintain bidirectional traceability between the requirements and the project plans and work products.	Fully implemented	
Goal: The process is institutionalized as a managed process.	Unsatisfied	The goal is unsatisfied because one of the practices below is partially implemented.
Establish and maintain an organizational policy for planning and performing the requirements management process.	Fully implemented	
Establish and maintain the plan for performing the equirements management process.	Fully implemented	
Provide adequate resources for performing the requirements management process, developing the work products, and providing the services of the process.	Fully implemented	
Assign responsibility and authority for performing the process, developing the work products, and providing the services of the requirements management process.	Largely implemented	The project team assigns responsibility and authority to various groups to perform the requirements management process. However, it does not assign duties to project team individuals.

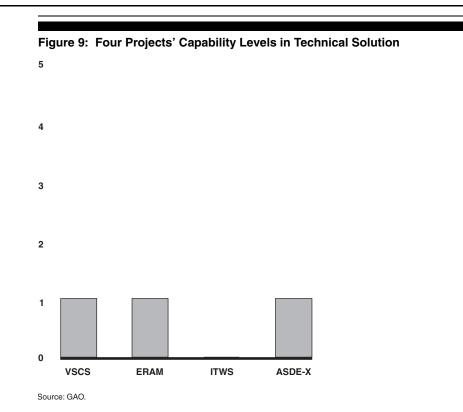
(Continued From Previous Page)		
Goal and desired practice	Rating	Comment
Train the people performing or supporting the requirements management process as needed.	Largely implemented	The project team is composed of individuals with previous requirements management process experience and is in the process of designing a requirements management training class; however, no project team members have received project-specific requirements management training.
Place designated work products of the requirements management process under appropriate levels of configuration management.	Largely implemented	The project team places designated contractor-related work products of the requirements management process under appropriate levels of configuration management; however, internal documents have yet to be placed under configuration management control.
Identify and involve the relevant stakeholders of the requirements management process as planned.	Fully implemented	
Monitor and control the requirements management process against the plan for performing the process, and take appropriate corrective action.	Fully implemented	
Objectively evaluate adherence of the requirements management process to its process description, standards, and procedures, and address noncompliance.	Partially implemented	The project team has just begun its quality assurance process, which is expected to objectively evaluate adherence of the requirements management process to its process description, standards, and procedures and to address noncompliance.
Review the activities, status, and results of the requirements management process with higher level management, and resolve issues.	Fully implemented	
Capability level 2 not achieved		

# FAA Is Performing Most Technical Solution Practices, but It Is Not Yet Fully Managing the Process

The purpose of the technical solution process area is to design, develop, and implement products, product components, and product-related lifecycle processes to meet requirements. This process involves evaluating and selecting solutions that potentially satisfy an appropriate set of allocated requirements, developing detailed designs, and implementing the design.

As shown in figure 9, three FAA projects satisfied all criteria for the "performing" capability level (level 1) in this process area. The fourth project would have achieved level 1 if it had performed two more practices (see the overview in table 49 for details). None of the four projects satisfied all criteria for the "managing" capability level (level 2). While all four projects had differing weaknesses that contributed to this result, common weaknesses across most of the projects occurred in the area of ensuring quality assurance of the technical solution process. As a result of this weakness, FAA is exposed to increased risks that projects will not meet mission needs.

Looked at another way, of the 72 practices we evaluated in this key process area, FAA projects had 62 practices that were fully or largely implemented and 10 practices that were partially or not implemented.



## Table 49: Four Projects' Appraisal Results in Technical Solution

Goals and desired practices	VSCS	ERAM	ITWS	ASDE->
Needed to achieve capability level 1:				
Goal: Product or product-component solutions are selected from alternative solutions.	✓	~	_	✓
Develop alternative solutions and selection criteria.	•	•	0	•
Select the product-component solutions that best satisfy the criteria established.	۲	٠	0	•
Goal: Product or product-component designs are developed.	✓	$\checkmark$	✓	✓
Develop a design for the product or product component.	۲	٠	•	•
Establish and maintain the solution for product-component interfaces.	•	•	•	•
<b>Goal:</b> Product components, and associated support documentation, are implemented from their designs.		√	✓	✓
Implement the designs of the product components.		۲		•
Develop and maintain the end-use documentation.		۲	$\bullet$	•
Capability level 1 achieved?	Yes	Yes	No	Yes

(Continued From Previous Page)				
Goals and desired practices	VSCS	ERAM	ITWS	ASDE-X
Additional needed to achieve capability level 2:				
Goal: Product or product-component solutions are selected from alternative solutions. <sup>a</sup>	✓	✓	_	✓
Develop detailed alternative solutions and selection criteria.	•	•	0	•
Evolve the operational concept, scenarios, and environments to describe the conditions, operating modes, and operating states specific to each product component.	۲	•	•	•
Goal: The process is institutionalized as a managed process.	_	_	_	_
Establish and maintain an organizational policy for planning and performing the technical solution process.	•	•	•	•
Establish and maintain the plan for performing the technical solution process.	•	•	•	•
Provide adequate resources for performing the technical solution process, developing the work products, and providing the services of the process.		•	0	•
Assign responsibility and authority for performing the process, developing the work products, and providing the services of the technical solution process.		•	O	•
Train the people performing or supporting the technical solution process as needed.	•	•	$\bullet$	۲
Place designated work products of the technical solution process under appropriate levels of configuration management.	•	•	O	۲
Identify and involve the relevant stakeholders of the technical solution process as planned.	•	•	•	•
Monitor and control the technical solution process against the plan for performing the process, and take appropriate corrective action.	O	٠	•	•
Objectively evaluate adherence of the technical solution process to its process description, standards, and procedures, and address noncompliance.	•	O	O	O
Review the activities, status, and results of the technical solution process with higher level management, and resolve issues.	•	٠	•	•
Capability level 2 achieved?	No	No	No	No

Goal satisfied

- Goal not satisfied
- Practice fully implemented
- Practice largely implemented
- O Practice partially implemented
- O Practice not implemented
- Sources: GAO, SEI.
- <sup>a</sup>This goal is repeated at both capability levels 1 and 2, but it comprises more advanced practices at level 2.

Additional details on each project's appraisal results at successive capability levels are provided in tables 50 through 57. Specifically, tables 50 and 51 provide results for VSCS; tables 52 and 53 provide results for ERAM; tables 54 and 55 provide results for ITWS; and tables 56 and 57 provide results for ASDE-X.

#### Table 50: VSCS Technical Solution: Detailed Findings on Level 1 Goals and Practices

Goal and desired practice	Rating	Comment
Goal: Product or product-component solutions are selected from alternative solutions.	Satisfied	
Develop alternative solutions and selection criteria.	Fully implemented	
Select the product-component solutions that best satisfy the criteria established.	Largely implemented	The project team selects the product-component solutions that best satisfy the criteria established, but it does not provide sufficient detail regarding how it selected them.
Goal: Product or product-component designs are developed.	Satisfied	
Develop a design for the product or product component.	Largely implemented	The project team usually—but not always—develops designs for the product and product components.
Establish and maintain the solution for product- component interfaces.	Fully implemented	
Goal: Product components, and associated support documentation, are implemented from their designs.	Satisfied	
Implement the designs of the product components.	Fully implemented	
Develop and maintain the end-use documentation.	Fully implemented	
Capability level 1 achieved		

Sources: GAO, SEI.

## Table 51: VSCS Technical Solution: Detailed Findings on Level 2 Goals and Practices

Goal and desired practice	Rating	Comment
Goal: Product or product-component solutions are selected from alternative solutions.	Satisfied	
Develop detailed alternative solutions and selection criteria.	Fully implemented	
Evolve the operational concept, scenarios, and environments to describe the conditions, operating modes, and operating states specific to each product component.	Largely implemented	The project team usually—but not always—evolves the operational concept, scenarios, and environments to describe the conditions, operating modes, and operating states specific to each product component.
Goal: The process is institutionalized as a managed process.	Unsatisfied	The goal is unsatisfied because one of the practices below is partially implemented.
Establish and maintain an organizational policy for planning and performing the technical solution process.	Fully implemented	
Establish and maintain the plan for performing the technical solution process.	Fully implemented	

(Continued From Previous Page)		
Goal and desired practice	Rating	Comment
Provide adequate resources for performing the technical solution process, developing the work products, and providing the services of the process.	Fully implemented	
Assign responsibility and authority for performing the process, developing the work products, and providing the services of the technical solution process.	Fully implemented	
Train the people performing or supporting the technical solution process as needed.	Fully implemented	
Place designated work products of the technical solution process under appropriate levels of configuration management.	Fully implemented	
dentify and involve the relevant stakeholders of the echnical solution process as planned.	Fully implemented	
Monitor and control the technical solution process against he plan for performing the process, and take appropriate corrective action.	Partially implemented	The project team does not consistently monitor and control the technical solution process against the plan for performing the process or take appropriate corrective action.
Objectively evaluate adherence of the technical solution process to its process description, standards, and procedures, and address noncompliance.	Fully implemented	
Review the activities, status, and results of the technical solution process with higher level management, and resolve issues.	Fully implemented	
Capability level 2 not achieved		

#### Table 52: ERAM Technical Solution: Detailed Findings on Level 1 Goals and Practices

Goal and desired practice	Rating	Comment
Goal: Product or product-component solutions are selected from alternative solutions.	Satisfied	
Develop alternative solutions and selection criteria.	Fully implemented	
Select the product-component solutions that best satisfy the criteria established.	Fully implemented	
Goal: Product or product-component designs are developed.	Satisfied	
Develop a design for the product or product component.	Fully implemented	
Establish and maintain the solution for product- component interfaces.	Fully implemented	
Goal: Product components, and associated support documentation, are implemented from their designs.	Satisfied	
Implement the designs of the product components.	Largely implemented	The project team is working on the product-component designs and has contracted the implementation of the designs in the statement of work. However, the project has not yet fully reached the design implementation stage.
Develop and maintain the end-use documentation.	Largely implemented	The project team has defined and contracted the development and maintenance of the end-use documentation in the statement of work. However, the project has not reached the end-use documentation phase.
Capability level 1 achieved		

Sources: GAO, SEI.

## Table 53: ERAM Technical Solution: Detailed Findings on Level 2 Goals and Practices

Goal and desired practice	Rating	Comment
Goal: Product or product-component solutions are selected from alternative solutions.	Satisfied	
Develop detailed alternative solutions and selection criteria.	Fully implemented	
Evolve the operational concept, scenarios, and environments to describe the conditions, operating modes, and operating states specific to each product component.	Fully implemented	

(Continued From Previous Page)	Dating	Comment
Goal and desired practice Goal: The process is institutionalized as a managed	Rating Unsatisfied	The goal is unsatisfied because one of the practices below is
process. Establish and maintain an organizational policy for planning and performing the technical solution process.	Fully implemented	partially implemented.
Establish and maintain the plan for performing the technical solution process.	Fully implemented	
Provide adequate resources for performing the technical solution process, developing the work products, and providing the services of the process.	Fully implemented	
Assign responsibility and authority for performing the process, developing the work products, and providing the services of the technical solution process.	Fully implemented	
Train the people performing or supporting the technical solution process as needed.	Fully implemented	
Place designated work products of the technical solution process under appropriate levels of configuration management.	Fully implemented	
Identify and involve the relevant stakeholders of the technical solution process as planned.	Fully implemented	
Monitor and control the technical solution process against the plan for performing the process, and take appropriate corrective action.	Fully implemented	
Objectively evaluate adherence of the technical solution process to its process description, standards, and procedures, and address noncompliance.	Partially implemented	The project team has just started defining its quality assurance process, which will objectively evaluate adherence of the technical solution process to its process description, standards, and procedures and address noncompliance.
Review the activities, status, and results of the technical solution process with higher level management, and resolve issues	Fully implemented	
Capability level 2 not achieved		

## Table 54: ITWS Technical Solution: Detailed Findings on Level 1 Goals and Practices

Goal and desired practice	Rating	Comment
Goal: Product or product-component solutions are selected from alternative solutions.	Unsatisfied	The goal is unsatisfied because two of the practices below are partially implemented.
Develop alternative solutions and selection criteria.	Partially implemented	The project team developed alternative solutions; however, it did not develop alternative selection criteria.
Select the product-component solutions that best satisfy the criteria established.	Partially implemented	Although the project team selected product components by approving critical design reviews, no criteria were established to choose between product-component alternatives.
Goal: Product or product-component designs are developed.	Satisfied	
Develop a design for the product or product component.	Fully implemented	
Establish and maintain the solution for product- component interfaces.	Fully implemented	
Goal: Product components, and associated support documentation, are implemented from their designs.	Satisfied	
Implement the designs of the product components.	Fully implemented	
Develop and maintain the end-use documentation.	Fully implemented	
Capability level 1 not achieved		

## Table 55: ITWS Technical Solution: Detailed Findings on Level 2 Goals and Practices

Goal and desired practice	Rating	Comment			
Goal: Product or product-component solutions are selected from alternative solutions.	Unsatisfied	The goal is unsatisfied because one of the practices below is partially implemented.			
Develop detailed alternative solutions and selection criteria.	Partially implemented	The project team developed detailed alternative solutions; however, it did not develop detailed alternative selection criteria.			
Evolve the operational concept, scenarios, and environments to describe the conditions, operating modes, and operating states specific to each product component.	Fully implemented				
Goal: The process is institutionalized as a managed process.	Unsatisfied	The goal is unsatisfied because four of the practices below are partially implemented.			
Establish and maintain an organizational policy for planning and performing the technical solution process.	Fully implemented				
Establish and maintain the plan for performing the technical solution process.	Fully implemented				
Provide adequate resources for performing the technical solution process, developing the work products, and providing the services of the process.	Partially implemented	The project team provided adequate resources and documentation for performing the technical solution process in 1998; however, the documentation has not been updated since it was initially created.			
Assign responsibility and authority for performing the process, developing the work products, and providing the services of the technical solution process.	Partially implemented	The project team assigned responsibility and authority for performing the technical solution process and developing the work products in 1998; however, the documentation has not been updated since it was initially created.			
Train the people performing or supporting the technical solution process as needed.	Fully implemented				
Place designated work products of the technical solution process under appropriate levels of configuration management.	Partially implemented	The project team places designated work products of the technical solution process under some levels of configuration management; however, the controls on these products are not adequate because all the support contractors have full access to the system.			
Identify and involve the relevant stakeholders of the technical solution process as planned.	Fully implemented				
Monitor and control the technical solution process against the plan for performing the process, and take appropriate corrective action.	Fully implemented				
Objectively evaluate adherence of the technical solution process to its process description, standards, and procedures, and address noncompliance.	Partially implemented	The project team has just begun its quality assurance process, which is expected to objectively evaluate adherence of the technical solution process to its process description, standards, and procedures and to address noncompliance.			
Review the activities, status, and results of the technical solution process with higher level management, and resolve issues.	Fully implemented				
Capability level 2 not achieved					
Sources: GAO, SEI.					

## Table 56: ASDE-X Technical Solution: Detailed Findings on Level 1 Goals and Practices

Goal and desired practice	Rating	Comment
Goal: Product or product-component solutions are selected from alternative solutions.	Satisfied	
Develop alternative solutions and selection criteria.	Fully implemented	
Select the product-component solutions that best satisfy the criteria established.	Fully implemented	
Goal: Product or product-component designs are developed.	Satisfied	
Develop a design for the product or product component.	Fully implemented	
Establish and maintain the solution for product- component interfaces.	Fully implemented	
Goal: Product components, and associated support documentation, are implemented from their designs.	Satisfied	
Implement the designs of the product components.	Fully implemented	
Develop and maintain the end-use documentation.	Fully implemented	
Capability level 1 achieved		

## Table 57: ASDE-X Technical Solution: Detailed Findings on Level 2 Goals and Practices

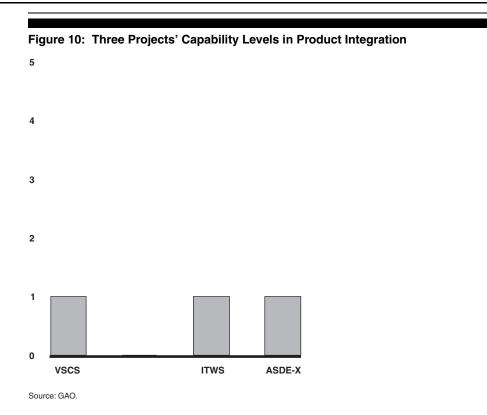
Goal and desired practice	Rating	Finding
Goal: Product or product-component solutions are selected from alternative solutions.	Satisfied	
Develop detailed alternative solutions and selection criteria.	Fully implemented	
Evolve the operational concept, scenarios, and environments to describe the conditions, operating modes, and operating states specific to each product component.	Fully implemented	
Goal: The process is institutionalized as a managed process.	Unsatisfied	The goal is unsatisfied because one of the practices below is partially implemented.
Establish and maintain an organizational policy for planning and performing the technical solution process.	Fully implemented	
Establish and maintain the plan for performing the technical solution process.	Fully implemented	
Provide adequate resources for performing the technical solution process, developing the work products, and providing the services of the process.	Fully implemented	
Assign responsibility and authority for performing the process, developing the work products, and providing the services of the technical solution process.	Fully implemented	
Train the people performing or supporting the technical solution process as needed.	Largely implemented	The prime contractor's personnel are trained in design, development, and testing activities, with FAA personnel overseeing these activities; however, the FAA personnel are not trained in the technical solution process.
Place designated work products of the technical solution process under appropriate levels of configuration management.	Largely implemented	The project team places designated work products of the technical solution process under appropriate levels of configuration management; however, internal documents are not yet placed under configuration management control.
Identify and involve the relevant stakeholders of the technical solution process as planned.	Fully implemented	
Monitor and control the technical solution process against the plan for performing the process, and take appropriate corrective action.	Fully implemented	
Objectively evaluate adherence of the technical solution process to its process description, standards, and procedures, and address noncompliance.	Partially implemented	The project team has just begun its quality assurance process, which is expected to objectively evaluate adherence of the technical solution process to its process description, standards, and procedures and to address noncompliance.
Review the activities, status, and results of the technical solution process with higher level management, and resolve issues.	Fully implemented	
Capability level 2 not achieved		
Sources: GAO	SEI.	

# FAA Is Performing Product Integration Practices, but It Is Not Yet Fully Managing the Process

The purpose of the product integration process is to assemble the product components, ensure that the integrated product functions properly, and deliver the product. A critical aspect of this process is managing the internal and external interfaces of the products and product components, in one stage or in incremental stages.

For this process area, we did not perform an appraisal for the ERAM project, because it was at a stage in which product integration was not applicable. As shown in figure 10, the three remaining projects satisfied all criteria for the "performing" capability level (level 1) in this process area. None of the projects satisfied all criteria for the "managing" capability level (level 2). While the projects had differing weaknesses that contributed to this result, common weaknesses across most of the projects occurred in the areas of monitoring and controlling the product integration process and ensuring quality assurance of the process, as shown in the overview in table 58. As a result of this weakness, FAA is exposed to increased risk that product components will not be compatible, resulting in projects that will not meet cost, schedule, or performance goals.

Looked at another way, of the 54 practices we evaluated in this process area, FAA projects had 49 practices that were fully or largely implemented and 5 practices that were partially or not implemented.



## Table 58: Three Projects' Appraisal Results in Product Integration

Goals and desired practices		ERAM	ITWS	ASDE-X
Needed to achieve capability level 1:				
Goal: Preparation for product integration is conducted.	$\checkmark$	N/A	$\checkmark$	$\checkmark$
Determine the product-component integration sequence.		N/A	٠	•
Goal: The product-component interfaces, both internal and external, are compatible.		N/A	$\checkmark$	$\checkmark$
Review interface descriptions for coverage and completeness.		N/A	•	•
Manage internal and external interface definitions, designs, and changes for products and product components.		N/A	٠	٠

(Continued From Previous Page)				
Goals and desired practices	VSCS	ERAM	ITWS	ASDE-X
<b>Goal:</b> Verified product components are assembled, and the integrated, verified, and validated product is delivered.	✓	N/A	~	✓
Confirm, before assembly, that each product component required to assemble the product has been properly identified and functions according to its description, and that the product-component interfaces comply with the interface descriptions.	•	N/A	•	•
Assemble product components according to the product integration sequence and available procedures.	•	N/A	•	•
Evaluate assembled product components for interface compatibility.	•	N/A	$\bullet$	$\bullet$
Package the assembled product or product component and deliver it to the appropriate customer.	•	N/A	•	•
Capability level 1 achieved?	Yes	N/A	Yes	Yes
Additional needed to achieve capability level 2:				
Goal: Preparation for product integration is conducted. <sup>a</sup>	✓	N/A	✓	✓
Establish and maintain the environment needed to support the integration of the product components.	۲	N/A	•	•
Goal: The process is institutionalized as a managed process.	_	N/A	_	
Establish and maintain an organizational policy for planning and performing the product integration process.		N/A	•	•
Establish and maintain the plan for performing the product integration process.		N/A	•	$\bullet$
Provide adequate resources for performing the product integration process, developing the work products, and providing the services of the process.	•	N/A	۲	•
Assign responsibility and authority for performing the process, developing the work products, and providing the services of the product integration process.		N/A	•	•
Train the people performing or supporting the product integration process as needed.	•	N/A	•	$\bullet$
Place designated work products of the product integration process under appropriate levels of configuration management.		N/A	0	۲
Identify and involve the relevant stakeholders of the product integration process as planned.	•	N/A	•	•
Monitor and control the product integration process against the plan for performing the process, and take appropriate corrective action.		N/A	0	۲
Objectively evaluate adherence of the product integration process to its process description, standards, and procedures, and address noncompliance.		N/A	0	C
Review the activities, status, and results of the product integration process with higher level management, and resolve issues.	•	N/A	•	•
Capability level 2 achieved?	No	N/A	No	No

✓ Goal satisfied

Goal not satisfied

- Practice fully implemented
- Practice largely implemented
- Practice partially implemented
- O Practice not implemented

Sources: GAO, SEI.

Note: N/A represents not applicable; project not appraised in this process area.

<sup>a</sup>This goal is repeated at both capability levels 1 and 2, but it comprises more advanced practices at level 2.

Additional details on each project's appraisal results at successive capability levels are provided in tables 59 through 64. Specifically, tables 59 and 60 provide results for VSCS; tables 61 and 62 provide results for ITWS; and tables 63 and 64 provide results for ASDE-X.

### Table 59: VSCS Product Integration: Detailed Findings on Level 1 Goals and Practices

Goal and desired practice	Rating	Comment
Goal: Preparation for product integration is conducted.	Satisfied	
Determine the product-component integration sequence.	Fully implemented	
Goal: The product-component interfaces, both internal and external, are compatible.	Satisfied	
Review interface descriptions for coverage and completeness.	Fully implemented	
Manage internal and external interface definitions, designs, and changes for products and product components.	Fully implemented	
Goal: Verified product components are assembled, and the integrated, verified, and validated product is delivered.	Satisfied	
Confirm, before assembly, that each product component required to assemble the product has been properly identified and functions according to its description and that the product-component interfaces comply with the interface descriptions.	Fully implemented	
Assemble product components according to the product integration sequence and available procedures.	Fully implemented	
Evaluate assembled product components for interface compatibility.	Fully implemented	
Package the assembled product or product component and deliver it to the appropriate customer.	Fully implemented	
Capability level 1 achieved		

# Table 60: VSCS Product Integration: Detailed Findings on Level 2 Goals and Practices

omment
e project team has established the environment needed to pport the integration of the product components. However, e project team does not maintain this environment.
e goal is unsatisfied because one of the practices below is t implemented.
e project team does not monitor and control the product egration process against the plan for performing the pcess or take appropriate corrective action.

# Table 61: ITWS Product Integration: Detailed Findings on Level 1 Goals and Practices

Satisfied Fully implemented Satisfied Fully implemented implemented	
implemented Satisfied Fully implemented Fully	
Fully implemented Fully	
implemented Fully	
,	
Satisfied	
Fully implemented	
Fully implemented	
Fully implemented	
Fully implemented	
Fin Fin Fin	ully nplemented ully nplemented ully nplemented ully

# Table 62: ITWS Product Integration: Detailed Findings on Level 2 Goals and Practices

Goal and desired practice	Rating	Finding
Goal: Preparation for product integration is conducted.	Satisfied	
Establish and maintain the environment needed to support the integration of the product components.	Fully implemented	
Goal: The process is institutionalized as a managed process.	Unsatisfied	The goal is unsatisfied because two of the practices below are partially implemented and another is not implemented.
Establish and maintain an organizational policy for planning and performing the product integration process.	Fully implemented	
Establish and maintain the plan for performing the product integration process.	Fully implemented	
Provide adequate resources for performing the product integration process, developing the work products, and providing the services of the process.	Largely implemented	The project team has conducted product integration activities, but the resources needed to support these activities were not defined.
Assign responsibility and authority for performing the process, developing the work products, and providing the services of the product integration process.	Fully implemented	
Train the people performing or supporting the product integration process as needed.	Fully implemented	
Place designated work products of the product integration process under appropriate levels of configuration management.	Partially implemented	The project team places designated work products of the product integration process under some levels of configuration management; however, the controls on these products are not adequate because all the support contractors have full access to the system.
Identify and involve the relevant stakeholders of the product integration process as planned.	Fully implemented	
Monitor and control the product integration process against the plan for performing the process, and take appropriate corrective action.	Not implemented	The project team does not monitor and control the product integration process against the plan for performing the process or take appropriate corrective action.
Objectively evaluate adherence of the product integration process to its process description, standards, and procedures, and address noncompliance.	Partially implemented	The project team has just begun its quality assurance process, which is expected to objectively evaluate adherence of the product integration process to its process description, standards, and procedures and to address noncompliance.
Review the activities, status, and results of the product integration process with higher level management, and resolve issues.	Fully implemented	
Capability level 2 not achieved		

### Table 63: ASDE-X Product Integration: Detailed Findings on Level 1 Goals and Practices

Goal and desired practice	Rating	Comment
Goal: Preparation for product integration is conducted.	Satisfied	
Determine the product-component integration sequence.	Fully implemented	
Goal: The product-component interfaces, both internal and external, are compatible.	Satisfied	
Review interface descriptions for coverage and completeness.	Fully implemented	
Manage internal and external interface definitions, designs, and changes for products and product components.	Fully implemented	
Goal: Verified product components are assembled, and the integrated, verified, and validated product is delivered.	Satisfied	
Confirm, before assembly, that each product component required to assemble the product has been properly identified and functions according to its description and that the product-component interfaces comply with the interface descriptions.	Fully implemented	
Assemble product components according to the product integration sequence and available procedures.	Fully implemented	
Evaluate assembled product components for interface compatibility.	Fully implemented	
Package the assembled product or product component and deliver it to the appropriate customer.	Fully implemented	
Capability level 1 achieved		

# Table 64: ASDE-X Product Integration: Detailed Findings on Level 2 Goals and Practices

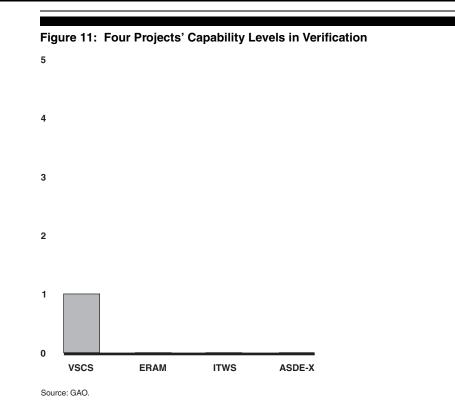
oal and desired practice	Rating	Comment
oal: Preparation for product integration is onducted.	Satisfied	
stablish and maintain the environment needed to upport the integration of the product components.	Fully implemented	
oal: The process is institutionalized as a managed rocess.	Unsatisfied	The goal is unsatisfied because one of the practices below is partially implemented.
stablish and maintain an organizational policy for lanning and performing the product integration process.	Fully implemented	
stablish and maintain the plan for performing the roduct integration process.	Fully implemented	
rovide adequate resources for performing the product tegration process, developing the work products, and roviding the services of the process.	Fully implemented	
ssign responsibility and authority for performing the rocess, developing the work products, and providing the ervices of the product integration process.	Fully implemented	
ain the people performing or supporting the product tegration process as needed.	Fully implemented	
lace designated work products of the product integration rocess under appropriate levels of configuration anagement.	Largely implemented	The project team places designated contractor-related work products of the product integration process under appropriate levels of configuration management; however, internal documents have yet to be placed under configuration management control.
lentify and involve the relevant stakeholders of the roduct integration process as planned.	Fully implemented	
lonitor and control the product integration process gainst the plan for performing the process, and take opropriate corrective action.	Largely implemented	The project team monitors and controls the product integration process against the plan for performing the process; however, the metrics are collected by the contractor, and the project team does not maintain, record, or track the metrics on a monthly basis.
bjectively evaluate adherence of the product integration rocess to its process description, standards, and rocedures, and address noncompliance.	Partially implemented	The project team has just begun its quality assurance process, which is expected to objectively evaluate adherence of the project integration process to its process description, standards, and procedures and to address noncompliance.
eview the activities, status, and results of the product tegration process with higher level management, and solve issues.	Fully implemented	

# FAA Is Not Performing Key Verification Practices or Fully Managing the Process

The purpose of verification is to ensure that selected work products meet their specified requirements. This process area involves preparing for and performing tests and identifying corrective actions. Verification of work products substantially increases the likelihood that the product will meet the customer, product, and product-component requirements.

As shown in figure 11, only one of four FAA projects satisfied all criteria for the "performing" capability level (level 1) in this process area. As shown in the overview in table 65, key weaknesses in preparing and conducting peer reviews prevented the other three projects from achieving level 1. None of the four projects satisfied all criteria for the "managing" capability level (level 2). While all four projects had differing weaknesses that contributed to this result, common weaknesses across most of the projects occurred in the areas of monitoring and controlling the verification process and in ensuring quality assurance of the process. As a result of these weaknesses, FAA is exposed to increased risk that the product will not meet the user and mission requirements, increasing the likelihood that projects that will not meet cost, schedule, or performance goals.

Looked at another way, of the 68 practices we evaluated in this process area, FAA projects had 51 practices that were fully or largely implemented and 17 practices that were partially or not implemented.



## Table 65: Four Projects' Appraisal Results in Verification

Goals and desired practices	VSCS	ERAM	ITWS	ASDE-X
Needed to achieve capability level 1:				
Goal: Preparation for verification is conducted.	$\checkmark$	$\checkmark$	$\checkmark$	✓
Select the work products to be verified and the verification methods that will be used for each.	•	۲	۲	۲
Goal: Peer reviews are performed on selected work products.	$\checkmark$	_		_
Prepare for peer reviews of selected work products.	•	۲	О	0
Conduct peer reviews on selected work products and identify issues resulting from the peer review.	۲	O	0	0
Goal: Selected work products are verified against their specified requirements.	✓	✓	✓	✓
Perform verification on the selected work products.	•	۲	۲	۲
Capability level 1 achieved?	Yes	No	No	No

#### Chapter 9 FAA Is Not Performing Key Verification Practices or Fully Managing the Process

(Continued From Previous Page)				
Goals and desired practices	VSCS	ERAM	ITWS	ASDE-X
Additional needed to achieve capability level 2:				
<b>Goal:</b> Preparation for verification is conducted. <sup>a</sup>	✓	✓	✓	✓
Establish and maintain the environment needed to support verification.	•	۲	۲	۲
Goal: Peer reviews are performed on selected work products. <sup>a</sup>			_	
Analyze data about preparation, conduct, and results of the peer reviews.	О	0	0	0
Goal: Selected work products are verified against their specified requirements. <sup>a</sup>	$\checkmark$	$\checkmark$	✓	✓
Analyze the results of all verification activities and identify corrective action.	•	۲	•	۲
Goal: The process is institutionalized as a managed process.		_	_	_
Establish and maintain an organizational policy for planning and performing the verification process.	•	•	•	•
Establish and maintain the plan for performing the verification process.	•	•	۲	۲
Provide adequate resources for performing the verification process, developing the work products, and providing the services of the process.	•	۲	۲	۲
Assign responsibility and authority for performing the process, developing the work products, and providing the services of the verification process.	•	•	•	۲
Train the people performing or supporting the verification process as needed.	۲	•	0	•
Place designated work products of the verification process under appropriate levels of configuration management.	•	•	O	۲
Identify and involve the relevant stakeholders of the verification process as planned.	•	•	$\bullet$	•
Monitor and control the verification process against the plan for performing the process, and take appropriate corrective action.		۲	0	0
Objectively evaluate adherence of the verification process to its process description, standards, and procedures, and address noncompliance.	•	0	O	O
Review the activities, status, and results of the verification process with higher level management, and resolve issues.	•	•	•	•
Capability level 2 achieved?	No	No	No	No

✓ Goal satisfied

Goal not satisfied

Practice fully implemented

Practice largely implemented

O Practice partially implemented

O Practice not implemented

Sources: GAO, SEI.

<sup>a</sup>This goal is repeated at both capability levels 1 and 2, but it comprises more advanced practices at level 2.

Additional details on each project's appraisal results at successive capability levels are provided in tables 66 through 73. Specifically, tables 66 and 67 provide results for VSCS; tables 68 and 69 provide results for ERAM;

tables 70 and 71 provide results for ITWS; and tables 72 and 73 provide results for ASDE-X.

# Table 66: VSCS Verification: Detailed Findings on Level 1 Goals and Practices

Goal and desired practice	Rating	Comment
Goal: Preparation for verification is conducted.	Satisfied	
Select the work products to be verified and the verification methods that will be used for each.	Fully implemented	
Goal: Peer reviews are performed on selected work products.	Satisfied	
Prepare for peer reviews of selected work products.	Fully implemented	
Conduct peer reviews on selected work products and identify issues resulting from the peer review.	Largely implemented	The project team usually—but not always—conducts peer reviews on selected work products and identifies issues resulting from the peer review.
Goal: Selected work products are verified against their specified requirements.	Satisfied	
Perform verification on the selected work products.	Fully implemented	
Capability level 1 achieved		
Source	s: GAO, SEI.	

### Table 67: VSCS Verification: Detailed Findings on Level 2 Goals and Practices

Goal and desired practice	Rating	Comment
Goal: Preparation for verification is conducted.	Satisfied	
Establish and maintain the environment needed to support verification.	Fully implemented	
Goal: Peer reviews are performed on selected work products.	Unsatisfied	The goal is unsatisfied because the practice below is partially implemented.
Analyze data about preparation, conduct, and results of the peer reviews.	Partially implemented	The project team analyzes data about the results of peer reviews, but it does not collect or record data about the preparation or conduct of the peer reviews.
Goal: Selected work products are verified against their specified requirements.	Satisfied	
Analyze the results of all verification activities and identify corrective action.	Fully implemented	
Goal: The process is institutionalized as a managed process.	Unsatisfied	The goal is unsatisfied because one of the practices below is not implemented.

(Continued From Previous Page)		
Goal and desired practice	Rating	Comment
Establish and maintain an organizational policy for planning and performing the verification process.	Fully implemented	
Establish and maintain the plan for performing the verification process.	Fully implemented	
Provide adequate resources for performing the verification process, developing the work products, and providing the services of the process.	Fully implemented	
Assign responsibility and authority for performing the process, developing the work products, and providing the services of the verification process.	Fully implemented	
Train the people performing or supporting the verification process as needed.	Largely implemented	The project team trains the people performing and supporting the process, but does not consistently document individuals' training to ensure that standards are met.
Place designated work products of the verification process under appropriate levels of configuration management.	Fully implemented	
Identify and involve the relevant stakeholders of the verification process as planned.	Fully implemented	
Monitor and control the verification process against the plan for performing the process, and take appropriate corrective action.	Not implemented	The project team does not monitor and control the verification process against the plan in order to take appropriate corrective action.
Objectively evaluate adherence of the verification process to its process description, standards, and procedures, and address noncompliance.	Fully implemented	
Review the activities, status, and results of the verification process with higher level management, and resolve issues.	Fully implemented	
Capability level 2 not achieved		
Sources: GAO	SEI.	

### Table 68: ERAM Verification: Detailed Findings on Level 1 Goals and Practices

Goal and desired practice	Rating	Comment
Goal: Preparation for verification is conducted.	Satisfied	
Select the work products to be verified and the verification methods that will be used for each.	Largely implemented	Although the project team does not verify internally generated documents, it selects other work products to be verified and the verification methods that will be used.
Goal: Peer reviews are performed on selected work products.	Unsatisfied	The goal is unsatisfied because one of the practices below is partially implemented.
Prepare for peer reviews of selected work products.	Largely implemented	The project team is preparing for peer reviews of software; however, other peer reviews for selected work products have not yet been addressed.
Conduct peer reviews on selected work products and identify issues resulting from the peer review.	Partially implemented	The project has awarded a contract to conduct peer reviews, but has not conducted any peer reviews to date.
Goal: Selected work products are verified against their specified requirements.	Satisfied	
Perform verification on the selected work products.	Largely implemented	The project team has performed verification on selected documents delivered under contract deliverable requirements but not on internal documents. The project has not reached the verification testing phase.

Sources: GAO, SEI.

# Table 69: ERAM Verification: Detailed Findings on Level 2 Goals and Practices

Goal and desired practice	Rating	Comment			
Goal: Preparation for verification is conducted.	Satisfied				
port verification. implemented environment needed but detailed environment		The project team has established and maintains a generic environment needed to support verification of work products, but detailed environments for verification will be developed and delivered later in the program.			
Goal: Peer reviews are performed on selected work products.	Unsatisfied	The goal is unsatisfied because the practice below is not implemented.			
Analyze data about preparation, conduct, and results of the peer reviews.	Not implemented	The project team has not yet received any software peer review data to analyze.			
Goal: Selected work products are verified against their specified requirements.	Satisfied				
Analyze the results of all verification activities and identify corrective action.	Largely implemented	The project team analyzes the results of the verification activities and identifies corrective actions for selected documents delivered under contract deliverable requirements; however, the team does not analyze or identify corrective actions on internal documents.			

(Continued From Previous Page)		
Goal and desired practice	Rating	Comment
Goal: The process is institutionalized as a managed process.	Unsatisfied	The goal is unsatisfied because one of the practices below is partially implemented.
Establish and maintain an organizational policy for planning and performing the verification process.	Fully implemented	
Establish and maintain the plan for performing the verification process.	Fully implemented	
Provide adequate resources for performing the verification process, developing the work products, and providing the services of the process.	Largely implemented	The project team has provided most of the resources for performing the verification process, developing the work products, and providing the services of the process; however, the project team does not explicitly describe the resources required for the testing environment.
Assign responsibility and authority for performing the process, developing the work products, and providing the services of the verification process.	Fully implemented	
Train the people performing or supporting the verification process as needed.	Fully implemented	
Place designated work products of the verification process under appropriate levels of configuration management.	Fully implemented	
Identify and involve the relevant stakeholders of the verification process as planned.	Fully implemented	
Monitor and control the verification process against the plan for performing the process, and take appropriate corrective action.	Largely implemented	The project team monitors the process by looking at periodic data on change request activity, but it does not always use these data to control the verification process.
Objectively evaluate adherence of the verification process to its process description, standards, and procedures, and address noncompliance.	Partially implemented	The project team has just started defining its quality assurance process, which is expected to objectively evaluate adherence of the verification process to its process description, standards, and procedures and to address noncompliance.
Review the activities, status, and results of the verification process with higher level management, and resolve issues.	Fully implemented	
Capability level 2 not achieved		

# Table 70: ITWS Verification: Detailed Findings on Level 1 Goals and Practices

Goal and desired practice	Rating	Comment
Goal: Preparation for verification is conducted.	Satisfied	
Select the work products to be verified and the verification methods that will be used for each.	Largely implemented	The project team selects some work products, including contractor documents and software products, to be verified and the verification methods that will be used for each. The project team does not select or verify internally generated documents.
Goal: Peer reviews are performed on selected work products.	Unsatisfied	The goal is unsatisfied because one of the practices below is partially implemented and the other is not implemented.
Prepare for peer reviews of selected work products.	Partially implemented	The project team has just established, but not yet implemented, a peer review plan that is expected to prepare for the peer review of selected products.
Conduct peer reviews on selected work products and identify issues resulting from the peer review.	Not implemented	The project team has not yet conducted peer reviews on selected work products or identified issues resulting from the peer review.
Goal: Selected work products are verified against their specified requirements.	Satisfied	
Perform verification on the selected work products.	Largely implemented	The project team performs verification on the software and contractor delivered documents; however, it does not verify internally generated work products.
Capability level 1 not achieved		

Sources: GAO, SEI.

# Table 71: ITWS Verification: Detailed Findings on Level 2 Goals and Practices

Goal and desired practice	Rating	Comment			
Goal: Preparation for verification is conducted.	Satisfied				
Establish and maintain the environment needed to support verification.	Largely implemented	The project team has established and maintains the environment needed to support verification for the software and contractor products. However, the environment to support the verification of internally generated documents has not been established.			
Goal: Peer reviews are performed on selected work products.	Unsatisfied	The goal is unsatisfied because the practice below is not implemented.			
Analyze data about preparation, conduct, and results of the peer reviews.	Not implemented	The project team has not yet identified how it will analyze data about the preparation, conduct, and results of the peer reviews.			
Goal: Selected work products are verified against their specified requirements.	Satisfied				
Analyze the results of all verification activities and identify corrective action.	Fully implemented				

(Continued From Previous Page)	D'	
Goal and desired practice	Rating	Comment
Goal: The process is institutionalized as a managed process.	Unsatisfied	The goal is unsatisfied because three of the practices below are partially implemented and one is not implemented.
Establish and maintain an organizational policy for planning and performing the verification process.	Fully implemented	
Establish and maintain the plan for performing the verification process.	Largely implemented	The project team has established and maintains the plan for performing the verification process for software and contractor delivered work products. However, the plan for internally generated work products has not been established or maintained.
Provide adequate resources for performing the verification process, developing the work products, and providing the services of the process.	Largely implemented	The project team provides adequate personnel resources for performing the verification process, developing the work products, and providing the services of the process for software and contractor delivered work products. However, there is no evidence of software resources (tools) for tracking the software verification efforts.
Assign responsibility and authority for performing the process, developing the work products, and providing the services of the verification process.	Fully implemented	
Train the people performing or supporting the verification process as needed.	Partially implemented	The project team reported that it hires trained contractors. However, the project team does not train the people performing or supporting the verification process as needed.
Place designated work products of the verification process under appropriate levels of configuration management.	Partially implemented	The project team places designated work products of the verification process under some levels of configuration management; however, the controls on these products are not adequate because all support contractors have full access to the system.
Identify and involve the relevant stakeholders of the verification process as planned.	Fully implemented	
Monitor and control the verification process against the plan for performing the process, and take appropriate corrective action.	Not implemented	Although the project team monitors the verification progress through the program management review briefings and other mechanisms for documentation, there are no measures used by the project team to monitor or control the process against the plan for performing the process.
Objectively evaluate adherence of the verification process to its process description, standards, and procedures, and address noncompliance.	Partially implemented	The project team has just begun its quality assurance process, which is expected to objectively evaluate adherence of the verification process to its process description, standards, and procedures and to address noncompliance.
Review the activities, status, and results of the verification process with higher level management, and resolve issues.	Fully implemented	

Capability level 2 not achieved

# Table 72: ASDE-X Verification: Detailed Findings on Level 1 Goals and Practices

Goal and desired practice	Rating	Comment
Goal: Preparation for verification is conducted.	Satisfied	
Select the work products to be verified and the verification methods that will be used for each.	Largely implemented	The project team performs verification on the software and contractor delivered documents; however, it does not verify internally generated work products.
Goal: Peer reviews are performed on selected work products.	Unsatisfied	The goal is unsatisfied because the two practices below are not implemented.
Prepare for peer reviews of selected work products.	Not implemented	The project team has not prepared for peer reviews of selected work products.
Conduct peer reviews on selected work products and identify issues resulting from the peer review.	Not implemented	The project team has not conducted peer reviews on selected work products or identified issues resulting from the peer review.
Goal: Selected work products are verified against their specified requirements.	Satisfied	
Perform verification on the selected work products.	Largely implemented	The project team performs verification on the software and contractor-delivered documents; however, it does not verify internally generated work products.

Sources: GAO, SEI.

# Table 73: ASDE-X Verification: Detailed Findings on Level 2 Goals and Practices

Goal and desired practice	Rating	Comment				
Goal: Preparation for verification is conducted.	Satisfied					
Establish and maintain the environment needed to support verification.	Largely implemented	The project team has established and maintains the environment needed to support verification of the software high level; however, detailed environments for verification h not been established. In addition, the project team has not established an environment to support the verification of internally generated documents.				
Goal: Peer reviews are performed on selected work products.	Unsatisfied	The goal is unsatisfied because the practice below is not implemented.				
Analyze data about preparation, conduct, and results of the peer reviews.	Not implemented	The project team has not analyzed data about preparation, conduct, and results of the peer reviews.				
Goal: Selected work products are verified against their specified requirements.	Satisfied					
Analyze the results of all verification activities and identify corrective action.	Largely implemented	The project team analyzes the results of the software and contractor-delivered documentation verification activities and identifies corrective actions needed.				
Goal: The process is institutionalized as a managed process.	Unsatisfied	The goal is unsatisfied because one of the practices below is partially implemented and another is not implemented.				

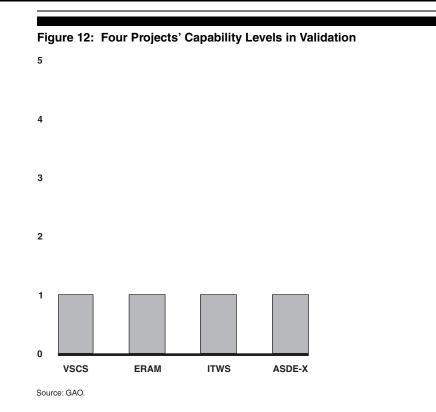
(Continued From Previous Page)		
Goal and desired practice	Rating	Comment
Establish and maintain an organizational policy for planning and performing the verification process.	Fully implemented	
Establish and maintain the plan for performing the verification process.	Largely implemented	The project team has established and maintains the plan for performing the verification process for software and contractor delivered work products. However, the plan for internally generated work products has not been established or maintained.
Provide adequate resources for performing the verification process, developing the work products, and providing the services of the process.	Largely implemented	The project team provides adequate personnel resources for performing the verification process, developing the work products, and providing the services of the process for software and other work products. However, the project team did not provide evidence of adequate software resources for performing the verification process.
Assign responsibility and authority for performing the process, developing the work products, and providing the services of the verification process.	Largely implemented	The project team has assigned responsibility for the verification process to various groups, but it does not assign duties to individuals.
Train the people performing or supporting the verification process as needed.	Fully implemented	
Place designated work products of the verification process under appropriate levels of configuration management.	Largely implemented	The project team places designated work products of the process under appropriate levels of configuration management; however, internal documents have yet to be placed under configuration management control.
Identify and involve the relevant stakeholders of the verification process as planned.	Fully implemented	
Monitor and control the verification process against the plan for performing the process, and take appropriate corrective action.	Not implemented	The project team does not monitor and control the verification process against the plan for performing the process or take appropriate corrective action.
Objectively evaluate adherence of the verification process to its process description, standards, and procedures, and address noncompliance.	Partially implemented	The project team has just begun its quality assurance process, which is expected to objectively evaluate adherence of the verification process to its process description, standards, and procedures and to address noncompliance.
Review the activities, status, and results of the verification process with higher level management, and resolve issues.	Fully implemented	
Capability level 2 not achieved		

# FAA Is Performing Validation Practices, but It Is Not Yet Fully Managing the Process

The purpose of validation is to demonstrate that a product or product component fulfills its intended use when placed in its intended environment. Validation activities are vital to ensuring that the products are suitable for use in their intended operating environment.

As shown in figure 12, all four FAA projects satisfied all criteria for the "performing" capability level (level 1) in this process area. None of the four projects satisfied all criteria for the "managing" capability level (level 2). While all four projects had differing weaknesses that contributed to this result, common weaknesses across most of the projects occurred in the areas of monitoring and controlling the validation process and in ensuring quality assurance of the process, as shown in the overview in table 74. As a result of these weaknesses, FAA is exposed to increased risk that the project will not fulfill its intended use, thereby increasing the likelihood that the projects will not meet cost, schedule, or performance goals.

Looked at another way, of the 56 practices we evaluated in this process area, FAA projects had 47 practices that were fully or largely implemented and 9 practices that were partially or not implemented.



# Table 74: Four Projects' Appraisal Results in Validation

Goals and desired practices	VSCS	ERAM	ITWS	ASDE-X
Needed to achieve capability level 1:				
Goal: Preparation for validation is conducted.	✓	✓	$\checkmark$	$\checkmark$
Select products and product components to be validated and the validation methods that will be used for each.	•	•	•	٠
<b>Goal:</b> The product or product components are validated to ensure that they are suitable for use in their intended operating environment.	$\checkmark$	√	√	$\checkmark$
Perform validation on the selected products and product components.		۲	•	•
Analyze the results of the validation activities and identify issues.	•	۲	•	•
Capability level 1 achieved?	Yes	Yes	Yes	Yes

#### Chapter 10 FAA Is Performing Validation Practices, but It Is Not Yet Fully Managing the Process

(Continued From Previous Page)				
Goals and desired practices	VSCS	ERAM	ITWS	ASDE-X
Additional needed to achieve capability level 2:				
Goal: Preparation for validation is conducted. <sup>a</sup>	$\checkmark$	$\checkmark$	✓	✓
Establish and maintain the environment needed to support validation.	•	۲	•	۲
Goal: The process is institutionalized as a managed process.	_	_	_	_
Establish and maintain an organizational policy for planning and performing the validation process.	•	•	•	•
Establish and maintain the plan for performing the validation process.	•	•	•	٠
Provide adequate resources for performing the validation process, developing the work products, and providing the services of the process.	•	۲	۲	۲
Assign responsibility and authority for performing the process, developing the work products, and providing the services of the validation process.	•	•	•	۲
Train the people performing or supporting the validation process as needed.	۲	•	0	•
Place designated work products of the validation process under appropriate levels of configuration management.	•	•	0	۲
Identify and involve the relevant stakeholders of the validation process as planned.	۲	۲	•	•
Monitor and control the validation process against the plan for performing the process, and take appropriate corrective action.	0	0	0	0
Objectively evaluate adherence of the validation process to its process description, standards, and procedures, and address noncompliance.	•	0	0	O
Review the activities, status, and results of the validation process with higher level management, and resolve issues.	•	۲	•	•
Capability level 2 achieved?	No	No	No	No

- ✓ Goal satisfied
- Goal not satisfied
- Practice fully implemented
- Practice largely implemented
- **O** Practice partially implemented
- O Practice not implemented
- Sources: GAO, SEI.

<sup>a</sup>This goal is repeated at both levels 1 and 2, but it requires a more advanced practice at level 2.

Additional details on each project's appraisal results at successive capability levels are provided in tables 75 through 82. Specifically, tables 75 and 76 provide results for VSCS; tables 77 and 78 provide results for ERAM; tables 79 and 80 provide results for ITWS; and tables 81 and 82 provide results for ASDE-X.

### Table 75: VSCS Validation: Detailed Findings on Level 1 Goals and Practices

Goal and desired practice	Rating	Comment
Goal: Preparation for validation is conducted.	Satisfied	
Select products and product components to be validated and the validation methods that will be used for each.	Fully implemented	
Goal: The product or product components are validated to ensure that they are suitable for use in their intended operating environment.	Satisfied	
Perform validation on the selected products and product components.	Fully implemented	
Analyze the results of the validation activities and identify issues.	Fully implemented	
Capability level 1 achieved		
Sources: GAO, S	SEI.	

# Table 76: VSCS Validation: Detailed Findings on Level 2 Goals and Practices

Goal and desired practice	Rating	Comment
Goal: Preparation for validation is conducted.	Satisfied	
Establish and maintain the environment needed to support validation.	Fully implemented	
Goal: The process is institutionalized as a managed process.	Unsatisfied	The goal is unsatisfied because one of the practices below is not implemented.
Establish and maintain an organizational policy for planning and performing the validation process.	Fully implemented	
Establish and maintain the plan for performing the validation process.	Fully implemented	
Provide adequate resources for performing the validation process, developing the work products, and providing the services of the process.	Fully implemented	
Assign responsibility and authority for performing the process, developing the work products, and providing the services of the validation process.	Fully implemented	
Train the people performing or supporting the validation process as needed.	Largely implemented	The project team generally trains the people performing and supporting the process but does not consistently document individuals' training to ensure standards are met.
Place designated work products of the validation process under appropriate levels of configuration management.	Fully implemented	
Identify and involve the relevant stakeholders of the validation process as planned.	Fully implemented	The project team identifies and involves the relevant stakeholders of the validation process as planned.

(Continued From Previous Page)			
Goal and desired practice	Rating	Comment	
Monitor and control the validation process against the plan for performing the process, and take appropriate corrective action.	Not implemented	The project team does not monitor and control the validation process against the plan for performing the process or take appropriate corrective action.	
Objectively evaluate adherence of the validation process to its process description, standards, and procedures, and address noncompliance.	Fully implemented		
Review the activities, status, and results of the validation process with higher level management, and resolve issues.	Fully implemented		

### Table 77: ERAM Validation: Detailed Findings on Level 1 Goals and Practices

Rating	Comment
Satisfied	
Fully implemented	
Satisfied	
Largely implemented	The project team has started the validation on the selected product and product components through extensive validation plans. However, the project is not yet in the validation phase.
Largely implemented	The project team has started to analyze the results of the validation activities and identify issues. However, the project is not yet in the validation phase.
	Satisfied Fully implemented Satisfied Largely implemented Largely

Sources: GAO, SEI.

# Table 78: ERAM Validation: Detailed Findings on Level 2 Goals and Practices

Goal and desired practice	Rating	Comment
Goal: Preparation for validation is conducted.	Satisfied	
Establish and maintain the environment needed to support validation.	Largely implemented	The project team establishes a general environment needed to support validation of work products. However, detailed environments have not yet been developed.
Goal: The process is institutionalized as a managed process.	Unsatisfied	The goal is unsatisfied because one of the practices below is partially implemented.
Establish and maintain an organizational policy for planning and performing the validation process.	Fully implemented	
Establish and maintain the plan for performing the validation process.	Fully implemented	
Provide adequate resources for performing the validation process, developing the work products, and providing the services of the process.	Largely implemented	The project has provided most of the resources for performing the validation process, developing the work products, and providing the services of the process; however, the project does not explicitly describe the resources required for the testing environment.
Assign responsibility and authority for performing the process, developing the work products, and providing the services of the validation process.	Fully implemented	
Train the people performing or supporting the validation process as needed.	Fully implemented	
Place designated work products of the validation process under appropriate levels of configuration management.	Fully implemented	

Rating	Comment
Largely implemented	The project team has identified and plans to involve the relevant stakeholders of the validation process, but it has not yet done so.
Not implemented	The project team does not monitor and control its validation planning process.
Partially implemented	The project team has just started defining its quality assurance process, which is expected to objectively evaluate adherence of the validation process to its process description, standards, and procedures and to address noncompliance.
Largely implemented	The project team reviews test planning activities for the validation process with higher level management; however, the validation process has not yet reached the stage where validation issues need to be addressed and resolved.
	Largely implemented Not implemented Partially implemented Largely

### Table 79: ITWS Validation: Detailed Findings on Level 1 Goals and Practices

Goal and desired practice	Rating	Comment
Goal: Preparation for validation is conducted.	Satisfied	
Select products and product components to be validated and the validation methods that will be used for each.	Fully implemented	
Goal: The product or product components are validated to ensure that they are suitable for use in their intended operating environment.	Satisfied	
Perform validation on the selected products and product components.	Fully implemented	
Analyze the results of the validation activities and identify issues.	Fully implemented	
Capability level 1 achieved		

Sources: GAO, SEI.

# Table 80: ITWS Validation: Detailed Findings on Level 2 Goals and Practices

Goal and desired practice	Rating	Comment
Goal: Preparation for validation is conducted.	Satisfied	
Establish and maintain the environment needed to support validation.	Fully implemented	
Goal: The process is institutionalized as a managed process.	Unsatisfied	The goal is unsatisfied because three of the practices below are partially implemented, and one is not implemented.
Establish and maintain an organizational policy for planning and performing the validation process.	Fully implemented	
Establish and maintain the plan for performing the validation process.	Fully implemented	
Provide adequate resources for performing the validation process, developing the work products, and providing the services of the process.	Largely implemented	The project team provides adequate personnel resources for performing the validation process, developing the work products, and providing the services of the process. However, team lacks the software resources (tools) to track the software validation efforts.
Assign responsibility and authority for performing the process, developing the work products, and providing the services of the validation process.	Fully implemented	
Train the people performing or supporting the validation process as needed.	Partially implemented	The project team reported that it hires trained contractors. However, the project team does not train the people performing or supporting the validation process as needed.

(Continued From Previous Page)		
Goal and desired practice	Rating	Comment
Place designated work products of the validation process under appropriate levels of configuration management.	Partially implemented	The project team places designated work products of the validation process under some levels of configuration management; however, the controls on these products are not adequate because all support contractors have access to the system.
Identify and involve the relevant stakeholders of the validation process as planned.	Fully implemented	
Monitor and control the validation process against the plan for performing the process, and take appropriate corrective action.	Not implemented	Although the project team monitors the verification progress through the program management review briefings, there are no measures used by the project team to monitor or control the process against the plan for performing the process or to take appropriate corrective action.
Objectively evaluate adherence of the validation process to its process description, standards, and procedures, and address noncompliance.	Partially implemented	The project team has just begun its quality assurance process, which is expected to objectively evaluate adherence of the validation process to its process description, standards, and procedures and to address noncompliance.
Review the activities, status, and results of the validation process with higher level management, and resolve issues.	Fully implemented	
Capability level 2 not achieved		
Sources: GAO,	SEI.	

# Table 81: ASDE-X Validation: Detailed Findings on Level 1 Goals and Practices

Goal and desired practice	Rating	Comment
Goal: Preparation for validation is conducted.	Satisfied	
Select products and product components to be validated and the validation methods that will be used for each.	Fully implemented	
Goal: The product or product components are validated to ensure that they are suitable for use in their intended operating environment.	Satisfied	
Perform validation on the selected products and product components.	Fully implemented	
Analyze the results of the validation activities and identify issues.	Fully implemented	
Capability level 1 achieved		

# Table 82: ASDE-X Validation: Detailed Findings on Level 2 Goals and Practices

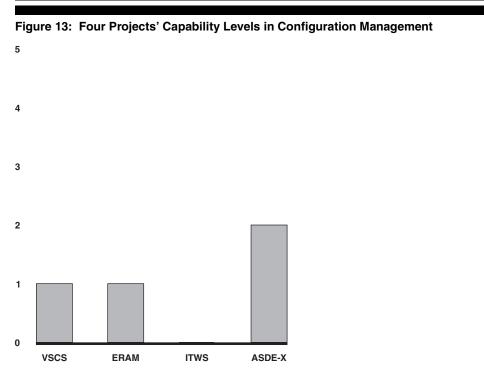
Goal and desired practice	Rating	Comment
Goal: Preparation for validation is conducted.	Satisfied	
Establish and maintain the environment needed to support validation.	Largely implemented	The project team has established and maintains the environment needed to support validation of the software at a high level; however, detailed environments for validation are not yet established.
Goal: The process is institutionalized as a managed process.	Unsatisfied	The goal is unsatisfied because one of the practices below is partially implemented and another is not implemented.
Establish and maintain an organizational policy for planning and performing the validation process.	Fully implemented	
Establish and maintain the plan for performing the validation process.	Fully implemented	
Provide adequate resources for performing the validation process, developing the work products, and providing the services of the process.	Largely implemented	The project team provides adequate personnel resources for performing the validation process, developing the work products, and providing the services of the process. However, the project team did not provide evidence of software resources.
Assign responsibility and authority for performing the process, developing the work products, and providing the services of the validation process.	Largely implemented	The project team has assigned responsibility and authority for performing the process, developing the work products, and providing the services of the validation process; however, it does not assign duties to individuals.
Train the people performing or supporting the validation process as needed.	Fully implemented	
Place designated work products of the validation process under appropriate levels of configuration management.	Largely implemented	The project team places designated work products of the process under appropriate levels of configuration management; however, internal documents have yet to be placed under configuration management control.
Identify and involve the relevant stakeholders of the validation process as planned.	Fully implemented	
Monitor and control the validation process against the plan for performing the process, and take appropriate corrective action.	Not implemented	The project team does not monitor and control the validation process against the plan for performing the process or take appropriate corrective action.
Objectively evaluate adherence of the validation process to its process description, standards, and procedures, and address noncompliance.	Partially implemented	The project team has just begun its quality assurance process, which is expected to objectively evaluate adherence of the validation process to its process description, standards, and procedures and to address noncompliance.
Review the activities, status, and results of the validation process with higher level management, and resolve issues.	Fully implemented	
Capability level 2 not achieved		
	:	

# FAA Is Performing Most Configuration Management Practices, but It Is Not Yet Fully Managing the Process

The purpose of configuration management is to establish and maintain the integrity of work products. This process area includes both the functional processes used to establish and track work product changes and the technical systems used to manage these changes. Through configuration management, accurate status and data are provided to developers, end users, and customers.

As shown in figure 13, three of the four FAA projects satisfied all criteria for the "performing" capability level (level 1) in this process area. The fourth project would have achieved level 1 if it had performed two more practices (see the overview in table 83 for details). Only one of the four projects satisfied all criteria for the "managing" capability level (level 2). While all four projects had differing weaknesses that contributed to this result, common weaknesses across some of the projects occurred in the areas of monitoring and controlling the process and in ensuring the quality assurance of the configuration management process, as shown in the overview in table 83. As a result of these weaknesses, FAA is exposed to increased risk that the project teams will not effectively manage their work products, resulting in projects that do not meet cost, schedule, or performance goals.

Looked at another way, of the 68 practices we evaluated in this process area, FAA projects had 60 practices that were fully or largely implemented and 8 practices that were partially or not implemented.



Source: GAO.

### Table 83: Four Projects' Appraisal Results in Configuration Management

Goals and desired practices	VSCS	ERAM	ITWS	ASDE-X
Needed to achieve capability level 1:				
Goal: Baselines of identified work products are established.	✓	$\checkmark$		✓
Identify the configuration items, components, and related work products that will be placed under configuration management.	٠	•	•	•
Establish and maintain a configuration management and change management system for controlling work products.	٠	•	O	•
Create or release baselines for internal use and for delivery to the customer.	•	۲	•	•
<b>Goal:</b> Changes to the work products under configuration management are tracked and controlled.	$\checkmark$	√	_	√
Track change requests for the configuration items.	•	•		•
Control changes to the configuration items.	٠	•	0	•

#### Chapter 11 FAA Is Performing Most Configuration Management Practices, but It Is Not Yet Fully Managing the Process

(Continued From Previous Page)				
Goals and desired practices	VSCS	ERAM	ITWS	ASDE-X
Goal: Integrity of baselines is established and maintained.	✓	✓	✓	✓
Establish and maintain records describing configuration items.	$\bullet$	•	•	$\bullet$
Perform configuration audits to maintain integrity of the configuration baselines.	•	۲	•	•
Capability level 1 achieved?	Yes	Yes	No	Yes
Additional needed to achieve capability level 2:				
Goal: The process is institutionalized as a managed process.	_			$\checkmark$
Establish and maintain an organizational policy for planning and performing the configuration management process.	•	•	•	•
Establish and maintain the plan for performing the configuration management process.	$\bullet$	•	•	$\bullet$
Provide adequate resources for performing the configuration management process, developing the work products, and providing the services of the process.	•	•	O	٠
Assign responsibility and authority for performing the process, developing the work products, and providing the services of the configuration management process.	•	•	•	٠
Train the people performing or supporting the configuration management process as needed.	۲	•	•	•
Place designated work products of the configuration management process under appropriate levels of configuration management.	•	•	O	۲
Identify and involve the relevant stakeholders of the configuration management process as planned.	•	•	•	٠
Monitor and control the configuration management process against the plan for performing the process, and take appropriate corrective action.	0	•	0	•
Objectively evaluate adherence of the configuration management process to its process description, standards, and procedures, and address noncompliance.	•	O	O	٠
Review the activities, status, and results of the configuration management process with higher level management, and resolve issues.	٠	٠	•	٠
Capability level 2 achieved?	No	No	No	Yes

- ✓ Goal satisfied
- Goal not satisfied
- Practice fully implemented
- Practice largely implemented
- Practice partially implemented
- O Practice not implemented
- Sources: GAO, SEI.

Additional details on each project's appraisal results at successive capability levels are provided in tables 84 through 91. Specifically, tables 84 and 85 provide results for VSCS; tables 86 and 87 provide results for ERAM; tables 88 and 89 provide results for ITWS; and tables 90 and 91 provide results for ASDE-X.

### Table 84: VSCS Configuration Management: Detailed Findings on Level 1 Goals and Practices

Goal and desired practice	Rating	Comment
Goal: Baselines of identified work products are established.	Satisfied	
Identify the configuration items, components, and related work products that will be placed under configuration management.	Fully implemented	
Establish and maintain a configuration management and change management system for controlling work products.	Fully implemented	
Create or release baselines for internal use and for delivery to the customer.	Fully implemented	
Goal: Changes to the work products under configuration management are tracked and controlled.	Satisfied	
Track change requests for the configuration items.	Fully implemented	
Control changes to the configuration items.	Fully implemented	
Goal: Integrity of baselines is established and maintained.	Satisfied	
Establish and maintain records describing configuration items.	Fully implemented	
Perform configuration audits to maintain integrity of the configuration baselines.	Fully implemented	
Capability level 1 achieved		

### Table 85: VSCS Configuration Management: Detailed Findings on Level 2 Goals and Practices

Goal and desired practice	Rating	Comment
Goal: The process is institutionalized as a managed process.	Unsatisfied	The goal is unsatisfied because one of the practices below is not implemented.
Establish and maintain an organizational policy for planning and performing the configuration management process.	Fully implemented	
Establish and maintain the plan for performing the configuration management process.	Fully implemented	
Provide adequate resources for performing the configuration management process, developing the work products, and providing the services of the process.	Fully implemented	
Assign responsibility and authority for performing the process, developing the work products, and providing the services of the configuration management process.	Fully implemented	
Train the people performing or supporting the configuration management process as needed.	Largely implemented	The project team generally trains the people performing and supporting the configuration management process, but does not document individuals' training to ensure standards are met.
Place designated work products of the configuration management process under appropriate levels of configuration management.	Fully implemented	
Identify and involve the relevant stakeholders of the configuration management process as planned.	Fully implemented	
Monitor and control the configuration management process against the plan for performing the process, and take appropriate corrective action.	Not implemented	The project team does not monitor and control the configuration management process against the plan for performing the process.
Objectively evaluate adherence of the configuration management process to its process description, standards, and procedures, and address noncompliance.	Fully implemented	
Review the activities, status, and results of the configuration management process with higher level management, and resolve issues.	Fully implemented	
Capability level 2 not achieved		

# Table 86: ERAM Configuration Management: Detailed Findings on Level 1 Goals and Practices

The project team generally creates or releases baselines for internal use and for delivery to the customer; however, the team does not yet have baselines for the current project.
internal use and for delivery to the customer; however, the
internal use and for delivery to the customer; however, the
internal use and for delivery to the customer; however, the
The project team performs configuration audits to maintain integrity of the configuration baselines; however, the current project has not yet been subject to audits.
d d

### Table 87: ERAM Configuration Management: Detailed Findings on Level 2 Goals and Practices

Goal and desired practice	Rating	Comment
Goal: The process is institutionalized as a managed process.	Unsatisfied	The goal is unsatisfied because one of the practices below is partially implemented.
Establish and maintain an organizational policy for planning and performing the configuration management process.	Fully implemented	
Establish and maintain the plan for performing the configuration management process.	Fully implemented	
Provide adequate resources for performing the configuration management process, developing the work products, and providing the services of the process.	Fully implemented	
Assign responsibility and authority for performing the process, developing the work products, and providing the services of the configuration management process.	Fully implemented	
Train the people performing or supporting the configuration management process as needed.	Fully implemented	
Place designated work products of the configuration management process under appropriate levels of configuration management.	Fully implemented	
Identify and involve the relevant stakeholders of the configuration management process as planned.	Fully implemented	
Monitor and control the configuration management process against the plan for performing the process, and take appropriate corrective action.	Fully implemented	
Objectively evaluate adherence of the configuration management process to its process description, standards, and procedures, and address noncompliance.	Partially implemented	The project team has just started defining its quality assurance process, which is expected to objectively evaluate adherence of the configuration management process to its process description, standards, and procedures and to address noncompliance.
Review the activities, status, and results of the configuration management process with higher level management, and resolve issues.	Fully implemented	
Capability level 2 not achieved		

#### Table 88: ITWS Configuration Management: Detailed Findings on Level 1 Goals and Practices

Goal and desired practice	Rating	Comment
Goal: Baselines of identified work products are established.	Unsatisfied	The goal is unsatisfied because one of the practices below is partially implemented.
Identify the configuration items, components, and related work products that will be placed under configuration management.	Fully implemented	
Establish and maintain a configuration management and change management system for controlling work products.	Partially implemented	The project team has established and maintains a configuration management system for controlling work products; however, the system does not have adequate controls in place because all support contractors have full access to the system.
Create or release baselines for internal use and for delivery to the customer.	Fully implemented	
Goal: Changes to the work products under configuration management are tracked and controlled.	Unsatisfied	The goal is unsatisfied because one of the practices below is not implemented.
Track change requests for the configuration items.	Fully implemented	
Control changes to the configuration items.	Not implemented	The project team does not control all changes to the configuration items.
Goal: Integrity of baselines is established and maintained.	Satisfied	
Establish and maintain records describing configuration items.	Fully implemented	
Perform configuration audits to maintain integrity of the configuration baselines.	Fully implemented	

#### Table 89: ITWS Configuration Management: Detailed Findings on Level 2 Goals and Practices

Goal and desired practice	Rating	Comment
Goal: The process is institutionalized as a managed process.	Unsatisfied	The goal is unsatisfied because three of the practices below are partially implemented and one is not implemented.
Establish and maintain an organizational policy for planning and performing the configuration management process.	Fully implemented	
Establish and maintain the plan for performing the configuration management process.	Fully implemented	
Provide adequate resources for performing the configuration management process, developing the work products, and providing the services of the process.	Partially implemented	The project team provides some resources, such as staffing, for performing the configuration management process, developing the work products, and providing the services of the process. However, the team does not provide sufficient software tools to support the configuration management process.
Assign responsibility and authority for performing the process, developing the work products, and providing the services of the configuration management process.	Fully implemented	
Train the people performing or supporting the configuration management process as needed.	Fully implemented	
Place designated work products of the configuration management process under appropriate levels of configuration management.	Partially implemented	The project team places designated work products of the configuration management process under configuration management; however, the controls on these products are not adequate because all support contractors have full access to the system.
Identify and involve the relevant stakeholders of the configuration management process as planned.	Fully implemented	
Monitor and control the configuration management process against the plan for performing the process, and take appropriate corrective action.	Not implemented	The project team does not monitor and control the configuration management process against the plan for performing the process or take appropriate corrective action. The only metrics that the team records are start and stop dates of the change proposal process.
Objectively evaluate adherence of the configuration management process to its process description, standards, and procedures, and address noncompliance.	Partially implemented	The project team has just begun its quality assurance process, which is expected to objectively evaluate adherence of the configuration management process to its process description, standards, and procedures and to address noncompliance.
Review the activities, status, and results of the configuration management process with higher level management, and resolve issues.	Fully implemented	
Capability level 2 not achieved		

#### Table 90: ASDE-X Configuration Management: Detailed Findings on Level 1 Goals and Practices

Goal and desired practice	Rating	Comment
Goal: Baselines of identified work products are established.	Satisfied	
Identify the configuration items, components, and related work products that will be placed under configuration management.	Fully implemented	
Establish and maintain a configuration management and change management system for controlling work products.	Fully implemented	
Create or release baselines for internal use and for delivery to the customer.	Fully implemented	
Goal: Changes to the work products under configuration management are tracked and controlled.	Satisfied	
Track change requests for the configuration items.	Fully implemented	
Control changes to the configuration items.	Fully implemented	
Goal: Integrity of baselines is established and maintained.	Satisfied	
Establish and maintain records describing configuration items.	Fully implemented	
Perform configuration audits to maintain integrity of the configuration baselines.	Fully implemented	
Capability level 1 achieved		

Sources: GAO, SEI.

### Table 91: ASDE-X Configuration Management: Detailed Findings on Level 2 Goals and Practices

Goal and desired practice	Rating	Comment
Goal: The process is institutionalized as a managed process.	Satisfied	
Establish and maintain an organizational policy for planning and performing the configuration management process.	Fully implemented	
Establish and maintain the plan for performing the configuration management process.	Fully implemented	
Provide adequate resources for performing the configuration management process, developing the work products, and providing the services of the process.	Fully implemented	

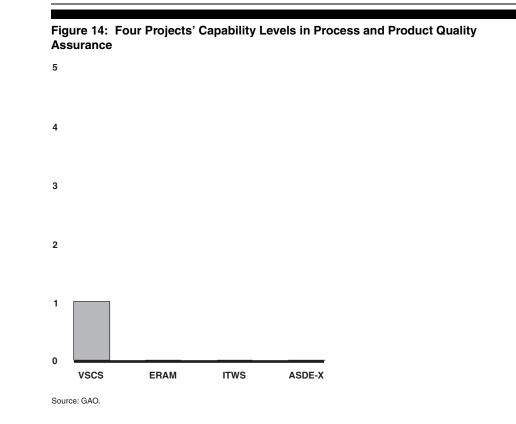
Continued From Previous Page)		
Coal and desired practice	Rating	Comment
ssign responsibility and authority for performing the rocess, developing the work products, and providing the ervices of the configuration management process.	Fully implemented	
rain the people performing or supporting the onlight of the onligh	Fully implemented	
Place designated work products of the configuration nanagement process under appropriate levels of onfiguration management.	Largely implemented	The project team places designated contractor-related work products of the configuration management process under appropriate levels of configuration management; however, internal documents have yet to be placed under configuration management control.
dentify and involve the relevant stakeholders of the onliguration management process as planned.	Fully implemented	
Monitor and control the configuration management rocess against the plan for performing the process, and ake appropriate corrective action.	Fully implemented	
Descrively evaluate adherence of the configuration nanagement process to its process description, tandards, and procedures, and address noncompliance.	Fully implemented	
Review the activities, status, and results of the onfiguration management process with higher level nanagement, and resolve issues.	Fully implemented	
Capability level 2 achieved		

# FAA Is Not Performing Key Process and Product Quality Assurance Practices or Managing the Process

The purpose of process and product quality assurance is to provide staff and management with objective insights into processes and associated work products. This process area includes the objective evaluation of project processes and products against approved descriptions and standards. Through process and product quality assurance, the project is able to identify and document noncompliance issues and provide appropriate feedback to project members.

As shown in figure 14, only one of the four FAA projects satisfied all criteria for the "performing" capability level (level 1) in this process area. Weaknesses in the objective evaluation of designated performed processes, work products, and services against the applicable process descriptions, standards, and procedures prevented the projects from achieving level 1. None of the four projects satisfied all criteria for the "managing" capability level (level 2). Table 92 provides an overview of our appraisal results. As shown in the table, while the four projects had differing weaknesses that contributed to this result, common weaknesses across multiple projects occurred in the areas of establishing a plan, providing resources, training people, providing configuration management, identifying stakeholders, monitoring and controlling the process, ensuring quality assurance, and reviewing the status of the quality assurance process with higher level managers. As a result of these weaknesses, FAA is exposed to increased risk that the projects will not effectively implement key management processes, resulting in projects that will not meet cost, schedule, or performance goals, and that will not meet mission needs.

Looked at another way, of the 56 practices we evaluated in this process area, FAA projects had 33 practices that were fully or largely implemented and 23 practices that were partially or not implemented.



## Table 92: Four Projects' Appraisal Results in Process and Product Quality Assurance

Goals and desired practices	VSCS	ERAM	ITWS	ASDE-X
Needed to achieve capability level 1:				
<b>Goal:</b> Adherence of the performed process and associated work products and services to applicable process descriptions, standards, and procedures is objectively evaluated.	√	_	_	
Objectively evaluate the designated performed processes against the applicable process descriptions, standards, and procedures.	٠	О	O	О
Objectively evaluate the designated work products and services against the applicable process descriptions, standards, and procedures.	٠	О	O	О
Goal: Noncompliance issues are objectively tracked and communicated, and resolution is ensured.	√	√	_	
Communicate quality issues and ensure resolution of noncompliance issues with the staff and managers.	۲	۲	O	O
Establish and maintain records of the quality assurance activities.	•	۲	۲	۲

(Continued From Previous Page)				
Goals and desired practices	VSCS	ERAM	ITWS	ASDE->
Capability level 1 achieved?	Yes	No	No	No
Additional needed to achieve capability level 2:				
Goal: The process is institutionalized as a managed process.	_	_	_	_
Establish and maintain an organizational policy for planning and performing the process and product quality assurance process.	•	•	•	•
Establish and maintain the plan for performing the process and product quality assurance process.	•	۲	О	O
Provide adequate resources for performing the process and product quality assurance process, developing the work products, and providing the services of the process.	•	۲	۲	O
Assign responsibility and authority for performing the process, developing the work products, and providing the services of the process and product quality assurance process.	•	۲	۲	۲
Train the people performing or supporting the process and product quality assurance process as needed.	۲	۲	О	٠
Place designated work products of the process and product quality assurance process under appropriate levels of configuration management.	٠	O	0	۲
Identify and involve the relevant stakeholders of the process and product quality assurance process as planned.	۲	۲	۲	O
Monitor and control the process and product quality assurance process against the plan for performing the process, and take appropriate corrective action.	0	0	0	0
Objectively evaluate adherence of the process and product quality assurance process to its process description, standards, and procedures, and address noncompliance.	٠	O	0	O
Review the activities, status, and results of the process and product quality assurance process with higher level management, and resolve issues.	٠	۲	٠	O
Capability level 2 achieved?	No	No	No	No

- Goal satisfied
- Goal not satisfied
- Practice fully implemented
- Practice largely implemented
- **O** Practice partially implemented
- O Practice not implemented

Sources: GAO, SEI.

Additional details on each project's appraisal results at successive capability levels are provided in tables 93 through 100. Specifically, tables 93 and 94 provide results for VSCS; tables 95 and 96 provide results for ERAM; tables 97 and 98 provide results for ITWS; and tables 99 and 100 provide results for ASDE-X.

### Table 93: VSCS Process and Product Quality Assurance: Detailed Findings on Level 1 Goals and Practices

•	Comment
es Fully implemented	
Fully implemented	
I Satisfied	
Largely implemented	The project team communicates quality issues and usually— but not always—ensures the resolution of noncompliance issues.
Fully implemented	
	e Fully implemented Fully implemented Satisfied Largely implemented Fully

Sources: GAO, SEI.

#### Table 94: VSCS Process and Product Quality Assurance: Detailed Findings on Level 2 Goals and Practices

Goal and desired practice	Rating	Comment
Goal: The process is institutionalized as a managed process.	Unsatisfied	The goal is unsatisfied because one of the practices below is not implemented.
Establish and maintain an organizational policy for planning and performing the process and product quality assurance process.	Fully implemented	
Establish and maintain the plan for performing the process and product quality assurance process.	Fully implemented	
Provide adequate resources for performing the process and product quality assurance process, developing the work products, and providing the services of the process.	Fully implemented	
Assign responsibility and authority for performing the process, developing the work products, and providing the services of the process and product quality assurance process.	Fully implemented	
Train the people performing or supporting the process and product quality assurance process as needed.	Largely implemented	The project team generally trains the people performing and supporting the process and product quality assurance process, but it does not document individuals' training to ensure standards are met.

(Continued From Previous Page)		
Goal and desired practice	Rating	Comment
Place designated work products of the process and product quality assurance process under appropriate levels of configuration management.	Fully implemented	
Identify and involve the relevant stakeholders of the process and product quality assurance process as planned.	Largely implemented	The project team has identified and involves the relevant stakeholders of the process and product quality assurance process, but it does not track noncompliance issues to closure.
Monitor and control the process and product quality assurance process against the plan for performing the process, and take appropriate corrective action.	Not implemented	The project team does not monitor and control the process and product quality assurance process against the plan for performing the process or take appropriate corrective action.
Objectively evaluate adherence of the process and product quality assurance process to its process description, standards, and procedures, and address noncompliance.	Fully implemented	
Review the activities, status, and results of the process and product quality assurance process with higher level management, and resolve issues.	Fully implemented	
Capability level 2 not achieved		
Sources: GAO,	SEI.	

#### Table 95: ERAM Process and Product Quality Assurance: Detailed Findings on Level 1 Goals and Practices

Goal and desired practice	Rating	Comment
Goal: Adherence of the performed process and associated work products and services to applicable process descriptions, standards, and procedures is objectively evaluated.	Unsatisfied	The goal is unsatisfied because the two practices below are partially implemented.
Objectively evaluate the designated performed processes against the applicable process descriptions, standards, and procedures.	Partially implemented	The project team has just started defining a quality assurance process, which is expected to objectively evaluate the designated performed processes against the applicable process descriptions, standards, and procedures.
Objectively evaluate the designated work products and services against the applicable process descriptions, standards, and procedures.	Partially implemented	The project team has just started defining a quality assurance process, which is expected to objectively evaluate the designated work products and services against the applicable process descriptions, standards, and procedures.
Goal: Noncompliance issues are objectively tracked and communicated, and resolution is ensured.	Satisfied	
Communicate quality issues and ensure resolution of noncompliance issues with the staff and managers.	Largely implemented	The project team communicates quality issues and ensures resolution of noncompliance issues with the staff and managers; however, the team has just started defining a quality assurance process.
Establish and maintain records of the quality assurance activities.	Largely implemented	The project team has established and maintains records of the quality assurance activities; however, the team has just started defining a quality assurance process.

Sources: GAO, SEI.

## Table 96: ERAM Process and Product Quality Assurance: Detailed Findings on Level 2 Goals and Practices

Goal and desired practice	Rating	Comment
Goal: The process is institutionalized as a managed process.	Unsatisfied	The goal is unsatisfied because two of the practices below are partially implemented, and one is not implemented.
Establish and maintain an organizational policy for planning and performing the process and product quality assurance process.	Fully implemented	
Establish and maintain the plan for performing the process and product quality assurance process.	Largely implemented	The project team has just started defining the quality assurance process and has established and maintains the plan for performing the process.
Provide adequate resources for performing the process and product quality assurance process, developing the work products, and providing the services of the process.	Largely implemented	The project team provides adequate resources for performing the process, developing the work products, and providing the services of the process; however, the team has just started defining the quality assurance process.

nent
oject team has assigned responsibility and authority for ming the process, developing the work products, and ing the services of the process and product quality ance process; however, the responsible party is not endent of the project team.
oject team trains the people performing or supporting ocess as needed; however, the team has just started og the quality assurance process.
oject team has just started defining a process that is ted to identify the work products of the quality assurance as that are to be placed under configuration control.
oject team has identified and involves the relevant olders as planned; however, the team has just started g a quality assurance process.
se the project team has just started defining a quality ince process, there are no provisions in the current plan hitor and control the process.
oject team has just started defining a quality assurance as that is expected to objectively evaluate adherence of ocess and product quality assurance process to its as description, standards, and procedures and to as noncompliance.
oject team reviews the activities, status, and results of ocess with higher level management and resolves ; however, the team has just started defining a quality ince process.
nce pro

#### Table 97: ITWS Process and Product Quality Assurance: Detailed Findings on Level 1 Goals and Practices

Goal and desired practice	Rating	Comment
Goal: Adherence of the performed process and associated work products and services to applicable process descriptions, standards, and procedures is objectively evaluated.	Unsatisfied	The goal is unsatisfied because the two practices below are partially implemented.
Objectively evaluate the designated performed processes against the applicable process descriptions, standards, and procedures.	Partially implemented	The project team is planning, but has not yet implemented, a quality assurance process that is expected to objectively evaluate the designated performed processes against the applicable process descriptions, standards, and procedures.
Objectively evaluate the designated work products and services against the applicable process descriptions, standards, and procedures.	Partially implemented	The project team is planning, but has not yet implemented, a quality assurance process that is expected to objectively evaluate the designated work products and services against the applicable process descriptions, standards, and procedures.
Goal: Noncompliance issues are objectively tracked and communicated, and resolution is ensured.	Unsatisfied	The goal is unsatisfied because one of the practices below is partially implemented.
Communicate quality issues and ensure resolution of noncompliance issues with the staff and managers.	Partially implemented	The project team communicates quality issues and ensures resolution of noncompliance issues with staff and managers. However, the actions are not centrally managed in the project action database.
Establish and maintain records of the quality assurance activities.	Largely implemented	The project team has established and maintains records of the quality assurance activities; however, quality assurance activities are limited.
Capability level 1 not achieved		

Sources: GAO, SEI.

## Table 98: ITWS Process and Product Quality Assurance: Detailed Findings on Level 2 Goals and Practices

Goal and desired practice	Rating	Comment
Goal: The process is institutionalized as a managed Unsatisfied process.		The goal is unsatisfied because four of the practices below are partially implemented, and one is not implemented.
Establish and maintain an organizational policy for planning and performing the process and product quality assurance process.	Fully implemented	
Establish and maintain the plan for performing the process and product quality assurance process.	Partially implemented	The project team has just started updating its quality assurance plan for performing the process and product quality assurance process. However, the plan is still in draft and has not yet been finalized.
Provide adequate resources for performing the process and product quality assurance process, developing the work products, and providing the services of the process.	Largely implemented	The project team has provided adequate personnel resources for performing the process and product quality assurance process, developing the work products, and providing the services of the process. However, the team currently has no automated tools to assist in performing the process.

(Continued From Previous Page)		
Goal and desired practice	Rating	Comment
Assign responsibility and authority for performing the process, developing the work products, and providing the services of the process and product quality assurance process.	Largely implemented	The project team has assigned responsibility and authority for performing the process, developing the work products, and providing the services of the process and product quality assurance process; however, the quality assurance point of contact is located within the project team and is not sufficiently objective.
Train the people performing or supporting the process and product quality assurance process as needed.	Partially implemented	The project team trains the personnel supporting the process and product quality assurance process in process improvement, but not in product quality assurance.
Place designated work products of the process and product quality assurance process under appropriate levels of configuration management.	Partially implemented	The project team places designated work products of the process and product quality assurance process under some levels of configuration management; however, the controls on these products are not adequate because all support contractors have full access to the system.
Identify and involve the relevant stakeholders of the process and product quality assurance process as planned.	Largely implemented	While the project team involves stakeholders in the process and product quality assurance process, the team did not identify a complete list of stakeholders.
Monitor and control the process and product quality assurance process against the plan for performing the process, and take appropriate corrective action.	Not implemented	The project team does not monitor or control the process and product quality assurance process against the plan for performing the process or take appropriate corrective action.
Objectively evaluate adherence of the process and product quality assurance process to its process description, standards, and procedures, and address noncompliance.	Partially implemented	The project team has just begun its quality assurance process, which is expected to objectively evaluate adherence of the process and product quality assurance process to its process description, standards, and procedures and to address noncompliance.
Review the activities, status, and results of the process and product quality assurance process with higher level management, and resolve issues.	Fully implemented	
Capability level 2 not achieved		

#### Table 99: ASDE-X Process and Product Quality Assurance: Detailed Findings on Level 1 Goals and Practices

Goal and desired practice	Rating	Comment
Goal: Adherence of the performed process and associated work products and services to applicable process descriptions, standards, and procedures is objectively evaluated.	Unsatisfied	The goal is unsatisfied because the two practices below are partially implemented.
Objectively evaluate the designated performed processes against the applicable process descriptions, standards, and procedures.	Partially implemented	The project team has just started updating a quality assurance process that is expected to objectively evaluate the designated performed processes against the applicable process descriptions, standards, and procedures.
Objectively evaluate the designated work products and services against the applicable process descriptions, standards, and procedures.		The project team has just started updating a quality assurance process that is expected to objectively evaluate the designated work products against the applicable process descriptions, standards, and procedures.
Goal: Noncompliance issues are objectively tracked and communicated, and resolution is ensured.	Unsatisfied	The goal is unsatisfied because one of the practices below is partially implemented.
Communicate quality issues and ensure resolution of noncompliance issues with the staff and managers.		The project team has just started updating a quality assurance process that is expected to communicate quality issues and ensure resolution of noncompliance issues with the staff and managers.
Establish and maintain records of the quality assurance activities.	Largely implemented	The project team has established and maintains records of the quality assurance activities; however, quality assurance activities are limited.

Sources: GAO, SEI.

## Table 100: ASDE-X Process and Product Quality Assurance: Detailed Findings on Level 2 Goals and Practices

Goal and desired practice	Rating	Comment
Goal: The process is institutionalized as a managed process.	Unsatisfied	The goal is unsatisfied because five of the practices below are partially implemented, and one is not implemented.
Establish and maintain an organizational policy for planning and performing the process and product quality assurance process.	Fully implemented	
Establish and maintain the plan for performing the process and product quality assurance process.	Partially implemented	The project team has just started defining a quality assurance process and has begun to establish and maintain the plan for performing the process.
Provide adequate resources for performing the process and product quality assurance process, developing the work products, and providing the services of the process.	Partially implemented	The project team has provided adequate personnel resources for performing the process, developing the work products, and providing the services of the process. However, the project team has just started defining a quality assurance process and currently has no tools to assist in performing the process.

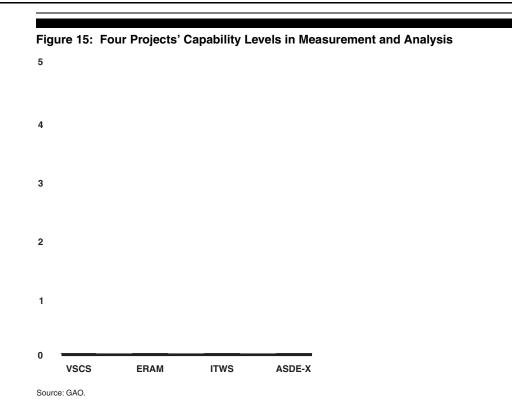
(Continued From Previous Page)		
Goal and desired practice	Rating	Comment
Assign responsibility and authority for performing the process, developing the work products, and providing the services of the process and product quality assurance process.	Largely implemented	The project team has assigned responsibility for the process and product quality assurance process to various groups, but it does not assign duties to individuals.
Train the people performing or supporting the process and product quality assurance process as needed.	Fully implemented	
Place designated work products of the process and product quality assurance process under appropriate levels of configuration management.	Largely implemented	The project team places designated work products of the process under appropriate levels of configuration management; however, internal documents have yet to be placed under configuration management control.
dentify and involve the relevant stakeholders of the process and product quality assurance process as planned.	Partially implemented	The project team has just started defining a quality assurance process. The project team has identified stakeholders, but it has not yet established formal communication processes that involve the relevant stakeholders.
Monitor and control the process and product quality assurance process against the plan for performing the process, and take appropriate corrective action.	Not implemented	The project team has just started defining a quality assurance process, and there are no provisions in the current plan to monitor and control the process.
Objectively evaluate adherence of the process and product quality assurance process to its process description, standards, and procedures, and address noncompliance.	Partially implemented	The project team has just begun its quality assurance process, which is expected to objectively evaluate adherence of the process and product quality assurance process to its process description, standards, and procedures and to address noncompliance.
Review the activities, status, and results of the process and product quality assurance process with higher level management, and resolve issues.	Partially implemented	The project team has just started defining a quality assurance process and has not established formal communication processes with higher level management.
Capability level 2 not achieved		

## FAA Is Not Performing Most Measurement and Analysis Practices or Managing the Process

The purpose of measurement and analysis is to develop and sustain a measurement capability that is used to support management information needs. This process area includes the specification of measures, data collection and storage, analysis techniques, and the reporting of these values. This process allows users to objectively plan and estimate project activities and identify and resolve potential issues.

As shown in figure 15, none of the four FAA projects satisfied all criteria for the "performing" capability level (level 1) in this process area. Weaknesses in managing and storing measurement data, measurement specifications, and analysis results kept the projects from achieving level 1. Further, none of the four projects satisfied all criteria for the "managing" capability level (level 2). As shown in the overview in table 101, while the four projects had differing weaknesses that contributed to this result, common weaknesses across multiple projects occurred in the areas of establishing an organizational policy, establishing a plan, providing resources, assigning responsibility, training people, configuration management, identifying stakeholders, monitoring and controlling the process, ensuring quality assurance, and reviewing status with higher level management of the measurement and analysis process. As a result of these weaknesses, FAA is exposed to increased risk that the projects will not have adequate estimates of work metrics or a sufficient view into actual performance. This increases the likelihood that projects will not meet cost, schedule, or performance goals, and that projects will not meet mission needs.

Looked at another way, of the 72 practices we evaluated in this process area, FAA projects had 30 practices that were fully or largely implemented and 42 practices that were partially or not implemented.



## Table 101: Four Projects' Appraisal Results in Measurement and Analysis

Goals and desired practices	VSCS	ERAM	ITWS	ASDE-X
Needed to achieve capability level 1:				
<b>Goal:</b> Measurement objectives and activities are aligned with identified information needs and objectives.	_	√	_	_
Establish and maintain measurement objectives that are derived from identified information needs and objectives.	0	۲	0	•
Specify measures to address the measurement objectives.	0	۲	О	•
Specify how measurement data will be obtained and stored.	0	۲	0	0
Specify how measurement data will be analyzed and reported.	0	۲	О	۲
<b>Goal:</b> Measurement results that address identified information needs and objectives are provided.	_	_	_	—
Obtain specified measurement data.	0	۲	О	•
Analyze and interpret measurement data.	0	О	О	•

(Continued From Previous Page)				
Goals and desired practices	VSCS	ERAM	ITWS	ASDE-X
Manage and store measurement data, measurement specifications, and analysis results.	0	О	0	0
Report results of measurement and analysis activities to all relevant stakeholders.	0	О	۲	•
Capability level 1 achieved?	No	No	No	No
Additional needed to achieve capability level 2:				
Goal: The process is institutionalized as a managed process.		_	_	_
Establish and maintain an organizational policy for planning and performing the measurement and analysis process.	0	•	•	•
Establish and maintain the plan for performing the measurement and analysis process.	0	۲	0	•
Provide adequate resources for performing the measurement and analysis process, developing the work products, and providing the services of the process.	0	۲	O	۲
Assign responsibility and authority for performing the process, developing the work products, and providing the services of the measurement and analysis process.	0	۲	0	۲
Train the people performing or supporting the measurement and analysis process as needed.	0	•	0	۲
Place designated work products of the measurement and analysis process under appropriate levels of configuration management.	0	٠	O	۲
Identify and involve the relevant stakeholders of the measurement and analysis process as planned.	0	۲	0	•
Monitor and control the measurement and analysis process against the plan for performing the process, and take appropriate corrective action.	0	0	0	O
Objectively evaluate adherence of the measurement and analysis process to its process description, standards, and procedures, and address noncompliance.	0	۲	O	O
Review the activities, status, and results of the measurement and analysis process with higher level management, and resolve issues.	0	0	۲	•
Capability level 2 achieved?	No	No	No	No

- ✓ Goal satisfied
- Goal not satisfied
- Practice fully implemented
- Practice largely implemented
- **O** Practice partially implemented
- O Practice not implemented
- Sources: GAO, SEI.

Additional details on each project's appraisal results at successive capability levels are provided in tables 102 through 109. Specifically, tables 102 and 103 provide results for VSCS; tables 104 and 105 provide results for ERAM; tables 106 and 107 provide results for ITWS; and tables 108 and 109 provide results for ASDE-X.

#### Table 102: VSCS Measurement and Analysis: Detailed Findings on Level 1 Goals and Practices

Goal and desired practice	Rating	Comment
Goal: Measurement objectives and activities are aligned with identified information needs and objectives.	Unsatisfied	The goal is unsatisfied because all four of the practices below are not implemented.
Establish and maintain measurement objectives that are derived from identified information needs and objectives.	Not implemented	The project team has neither established nor maintains measurement objectives that are derived from identified information needs and objectives for the project or organization.
Specify measures to address the measurement objectives.	Not implemented	The project team does not specify measures to address the measurement objectives.
Specify how measurement data will be obtained and stored.	Not implemented	The project team does not specify how measurement data will be obtained and stored. The project team periodically collects subjective data on the status of the project.
Specify how measurement data will be analyzed and reported.	Not implemented	The project team does not specify how measurement data will be analyzed and reported.
Goal: Measurement results that address identified information needs and objectives are provided.	Unsatisfied	The goal is unsatisfied because all four of the practices below are not implemented.
Obtain specified measurement data.	Not implemented	The project team does not obtain measurement data.
Analyze and interpret measurement data.	Not implemented	The project team does not have any measurement data to analyze and interpret.
Manage and store measurement data, measurement specifications, and analysis results.	Not implemented	The project team has no measurement data to manage, store, or analyze.
Report results of measurement and analysis activities to all relevant stakeholders.	Not implemented	The project team does not report results of measurement and analysis activities to all relevant stakeholders.

Capability level 1 not achieved

## Table 103: VSCS Measurement and Analysis: Detailed Findings on Level 2 Goals and Practices

Goal and desired practice	Rating	Comment
Goal: The process is institutionalized as a managed process.	Unsatisfied	The goal is unsatisfied because none of the 10 practices below are implemented.
Establish and maintain an organizational policy for planning and performing the measurement and analysis process.	Not implemented	The organization did not establish and maintain a policy for planning and performing the measurement and analysis process.
Establish and maintain the plan for performing the measurement and analysis process.	Not implemented	The project team does not have an established plan for performing the measurement and analysis process.
Provide adequate resources for performing the measurement and analysis process, developing the work products, and providing the services of the process.	Not implemented	The project team does not have adequate resources for performing the measurement and analysis process, developing the work products, and providing the services of the process.
Assign responsibility and authority for performing the process, developing the work products, and providing the services of the measurement and analysis process.	Not implemented	The project team has not assigned responsibility for performing the measurement and analysis process.
Train the people performing or supporting the measurement and analysis process as needed.	Not implemented	The project team has not been trained to perform the measurement and analysis process.
Place designated work products of the measurement and analysis process under appropriate levels of configuration management.	Not implemented	The project team does not conduct measurement and analysis practices. There are no work products generated.
Identify and involve the relevant stakeholders of the measurement and analysis process as planned.	Not implemented	The project team has not identified any stakeholders for the measurement and analysis process.
Monitor and control the measurement and analysis process against the plan for performing the process, and take appropriate corrective action.	Not implemented	The project team does not monitor and control the measurement and analysis process. There is no tracking to the plan.
Objectively evaluate adherence of the measurement and analysis process to its process description, standards, and procedures, and address noncompliance.	Not implemented	The project team does not objectively evaluate adherence of the measurement and analysis process to its process description, standards, and procedures, and it does not address noncompliance.
Review the activities, status, and results of the measurement and analysis process with higher level management, and resolve issues.	Not implemented	The project team does not review the activities, status, and results of the measurement and analysis process with higher level management.
Capability level 2 not achieved		

## Table 104: ERAM Measurement and Analysis: Detailed Findings on Level 1 Goals and Practices

Goal and desired practice	Rating	Comment
Goal: Measurement objectives and activities are aligned with identified information needs and objectives.	Satisfied	
Establish and maintain measurement objectives that are derived from identified information needs and objectives.	Largely implemented	The project team establishes and usually—but not always—maintains measurement objectives that are derived from identified information needs and objectives.
Specify measures to address the measurement objectives.	Largely implemented	The project team usually—but not always—specifies measures to address the measurement objectives.
Specify how measurement data will be obtained and stored.	Largely implemented	The project team specifies how measurement data will be obtained and stored for each project area. However, these specifications were only recently identified, and the team is just beginning to implement them.
Specify how measurement data will be analyzed and reported.	Largely implemented	The project team specifies how measurement data will be analyzed and reported for each project area. However, these specifications were only recently identified, and the team is just beginning to implement them.
Goal: Measurement results that address identified information needs and objectives are provided.	Unsatisfied	The goal is unsatisfied because three of the practices below are partially implemented.
Obtain specified measurement data.	Largely implemented	The project team obtains specified measurement data for each project area. However, these data were only recently identified, and the team is just beginning to obtain them.
Analyze and interpret measurement data.	Partially implemented	The project team does not consistently analyze and interpret measurement data for each project area.
Manage and store measurement data, measurement specifications, and analysis results.	Partially implemented	The project team does not consistently manage and store measurement data, measurement specifications, and analysis results.
Report results of measurement and analysis activities to all relevant stakeholders.	Partially implemented	The project team does not consistently report results of measurement and analysis activities to all relevant stakeholders.

## Table 105: ERAM Measurement and Analysis: Detailed Findings on Level 2 Goals and Practices

Goal and desired practice	Rating	Comment
Goal: The process is institutionalized as a managed process.	Unsatisfied	The goal is unsatisfied because one of the practices below is partially implemented, and one is not implemented.
Establish and maintain an organizational policy for planning and performing the measurement and analysis process.	Fully implemented	
Establish and maintain the plan for performing the measurement and analysis process.	Largely implemented	The project team establishes and usually—but not always—maintains the plan for performing the process.
Provide adequate resources for performing the measurement and analysis process, developing the work products, and providing the services of the process.	Largely implemented	The project team provides adequate resources for performing the measurement and analysis process, developing the work products, and providing the services of the process. However, these resources were only recently identified.
Assign responsibility and authority for performing the process, developing the work products, and providing the services of the measurement and analysis process.	Largely implemented	The project team assigns responsibility and authority for performing the process, developing the work products, and providing the services of the measurement and analysis process. However, these responsibilities were only recently identified, and the team is just beginning to carry them out.
Train the people performing or supporting the measurement and analysis process as needed.	Fully implemented	
Place designated work products of the measurement and analysis process under appropriate levels of configuration management.	Fully implemented	
Identify and involve the relevant stakeholders of the measurement and analysis process as planned.	Largely implemented	The project team consistently identifies the relevant stakeholders of the measurement and analysis process; however, the team does not consistently involve the stakeholders in the process.
Monitor and control the measurement and analysis process against the plan for performing the process, and take appropriate corrective action.	Not implemented	The project team does not monitor and control the measurement and analysis process against the plan for performing the process or take appropriate action.
Objectively evaluate adherence of the measurement and analysis process to its process description, standards, and procedures, and address noncompliance.	Largely implemented	The project team recently evaluated the adherence of the measurement and analysis process to its process description, and standards, but it has just started defining its quality assurance process.
Review the activities, status, and results of the measurement and analysis process with higher level management, and resolve issues.	Partially implemented	The project team does not consistently review the activities, status, and results of the measurement and analysis process with higher level management or resolve issues.
Capability level 2 not achieved		

## Table 106: ITWS Measurement and Analysis: Detailed Findings on Level 1 Goals and Practices

Rating	Comment
Unsatisfied	The goal is unsatisfied because three of the practices below are partially implemented, and one is not implemented.
Not implemented	The project team has not established or maintained measurement objectives that are derived from identified information needs and objectives.
Partially implemented	The project team previously specified measures to address measurement objectives; however, the guidance for these measures is no longer used.
Partially implemented	Although the project team is collecting data, it does not have procedures for data collection and storage.
Partially implemented	Although the project team collects and reports data, it has no procedures for analysis of these data.
Unsatisfied	The goal is unsatisfied because two of the practices below are partially implemented, and one is not implemented.
Partially implemented	Although the project team collects data, the data are not specified or linked to any measurement objectives.
Partially implemented	The project team receives project data from the contractor and performs limited analysis on the data. However, the project team does not draw conclusions, conduct additional measurement and analysis as necessary, or refine criteria for future analysis.
Not implemented	The project team does not manage or store measurement data to be used for future analysis.
Largely implemented	The project team communicates the collected data to all relevant stakeholders. However, the measurement and analysis data collected are limited to overall status, cost, and budget metrics.
	Unsatisfied Not implemented Partially implemented Partially implemented Unsatisfied Partially implemented Partially implemented Partially implemented Not implemented Largely

## Table 107: ITWS Measurement and Analysis: Detailed Findings on Level 2 Goals and Practices

managed process.implemented, and five are not implemented.Establish and maintain an organizational policy for planning and performing the measurement and analysis process.Fully implementedEstablish and maintain the plan for performing the measurement and analysis process.Not implementedThe project team has not established and does not maintain a pla performing the measurement and analysis process.Provide adequate resources for performing the neasurement and analysis process.Not implementedThe project team has not established and does not maintain a pla performing the measurement and analysis process.Provide adequate resources for performing the neasurement and analysis process.Not implementedThe project team has not established and does not maintain a pla performing the measurement and analysis process.Provide adequate resources for performing the neasurement and analysis process.Not implementedThe project team has not assigned responsibility and authority for implementedPartially neasurement and analysis process as eeded.Not implementedThe project team has not trained people performing or supporting implementedPlace designated work products of the measurement and analysis process as anangement.Not implementedThe project team places designated work products of the measurement and analysis process as support contractors have full access to the system.It is project team diameted in the peak of configuration management.Not implementedThe project team has not identified or involved the relevant stakeholders of the measurement and analysis process as alanned.Partially indentity and invo	Goal and desired practice	Rating	Comment
policy for planning and performing the measurement and analysis process.implementedEstablish and maintain the plan for performing the measurement and analysis process.Not implementedThe project team has not established and does not maintain a pla performing the measurement and analysis process.Provide adequate resources for performing the measurement and analysis process.Partially implementedThe project team has provided some personnel resources for performing the work products, and providing the services of the process.Partially implementedThe project team has not assigned responsibility and authority for performing the process, developing the work products, and providing the services of the measurement and analysis process as needed.Not implementedThe project team has not assigned responsibility and authority for performing the process, developing the work products, or providin services of the measurement and analysis process as needed.Place designated work products of the measurement and analysis process as needed.Not implementedThe project team has not trained people performing or supporting measurement and analysis process as needed.Place designated work products of the measurement and analysis process as nangement.Partially implementedThe project team places designated work products of the measure and analysis process on the set of configuration manager however, the controls on these products are not adequate becaus support contractors have full access to the system.Wort tort and control the measurement and analysis process against the plan forNot implementedThe project team has not identified or involved the relevant stakef of the measurement and analysi		Unsatisfied	The goal is unsatisfied because three of the practices below are partially implemented, and five are not implemented.
the measurement and analysis process.implementedperforming the measurement and analysis process.Provide adequate resources for performing the measurement and analysis process, developing the work products, and providing the services of the process.Partially implementedThe project team has provided some personnel resources for performing the process, developing the work products, and providing the services of the process.How work products, and providing the services of the process, developing the work products, and providing the services of the measurement and analysis process.Not implementedThe project team has not assigned responsibility and authority for performing the process, developing the work products, and providing the services of the measurement and analysis process.Not implementedThe project team has not assigned responsibility and authority for performing the process, developing the work products, or providing services of the measurement and analysis process as needed.Place designated work products of the measurement and analysis process under appropriate levels of configuration management.Not implementedThe project team has not trained people performing or supporting the project team places designated work products of the measurement and analysis process under support contractors have full access to the system.Not implementedNot implementedThe project team has not identified or involved the relevant stakeholders of the measurement and analysis process as of the measurement and analysis process as of the measurement and analysis process as of the measurement and control the measurement and analysis process against the plan forNot implementedNot implemented	policy for planning and performing the		
measurement and analysis process, developing the work products, and providing the services of the process.implemented implementedthe measurement and analysis process, developing the work products and providing the services of the process. However, the software resources used for measurement and analysis are limited.Assign responsibility and authority for performing the process, developing the work products, and providing the services of the measurement and analysis process.Not implementedThe project team has not assigned responsibility and authority for performing the process, developing the work products, or providin services of the measurement and analysis process.Train the people performing or supporting the measurement and analysis process as needed.Not implementedThe project team has not trained people performing or supporting measurement and analysis process under and analysis process under appropriate levels of configuration management.Not implementedThe project team places designated work products of the measure and analysis process under some levels of configuration manager however, the controls on these products are not adequate becaus support contractors have full access to the system.Identify and involve the relevant stakeholders of the measurement and analysis process as planned.Not implementedThe project team has not identified or involved the relevant stakeholders of the measurement and analysis process as planned.Monitor and control the measurement and analysis process against the plan forNot implementedThe project team does not monitor or control the measurement are analysis process.			The project team has not established and does not maintain a plan for performing the measurement and analysis process.
berforming the process, developing the work products, and providing the services of the measurement and analysis process.implemented implementedperforming the process, developing the work products, or providin services of the measurement and analysis process.Train the people performing or supporting the measurement and analysis process as needed.Not implementedThe project team has not trained people performing or supporting measurement and analysis process as needed.Place designated work products of the measurement and analysis process under appropriate levels of configuration management.Partially implementedThe project team places designated work products of the measure and analysis process under support contractors have full access to the system.Identify and involve the relevant stakeholders of the measurement and analysis process as anande.Not implementedThe project team has not identified or involved the relevant stakeholders of the measurement and analysis process as analysis process against the plan forNot implemented	neasurement and analysis process, leveloping the work products, and providing		and providing the services of the process. However, the software
measurement and analysis process as needed.implementedmeasurement and analysis process.Place designated work products of the measurement and analysis process under appropriate levels of configuration 	performing the process, developing the work products, and providing the services of the		
measurement and analysis process under appropriate levels of configuration management.implemented implementedand analysis process under some levels of configuration manager however, the controls on these products are not adequate becaus support contractors have full access to the system.Identify and involve the relevant stakeholders of the measurement and analysis process as olanned.Not implementedThe project team has not identified or involved the relevant stakeholders of the measurement and analysis process as planned.Monitor and control the measurement and analysis process against the plan forNot implementedThe project team does not monitor or control the measurement ar analysis process.	neasurement and analysis process as		The project team has not trained people performing or supporting the measurement and analysis process.
of the measurement and analysis process as implemented of the measurement and analysis process as planned. Delanned. Monitor and control the measurement and analysis process as planned. Monitor and control the measurement and analysis process as planned. The project team does not monitor or control the measurement ar analysis process.	neasurement and analysis process under appropriate levels of configuration		however, the controls on these products are not adequate because all
analysis process against the plan for implemented analysis process.	of the measurement and analysis process as		The project team has not identified or involved the relevant stakeholders of the measurement and analysis process as planned.
corrective action.	analysis process against the plan for performing the process, and take appropriate		The project team does not monitor or control the measurement and analysis process.
measurement and analysis process to its implemented expected to objectively evaluate adherence of the measurement a	neasurement and analysis process to its process description, standards, and	···· <b>·</b>	analysis process to its process description, standards, and procedures
	neasurement and analysis process with		measurement and analysis process with higher level management and resolves issues, but it does not collect or use a comprehensive set of
Capability level 2 not achieved	Capability level 2 not achieved		

## Table 108: ASDE-X Measurement and Analysis: Detailed Findings on Level 1 Goals and Practices

Goal and desired practice	Rating	Comment
Goal: Measurement objectives and activities are aligned with identified information needs and objectives.	Unsatisfied	The goal is unsatisfied because one of the practices below is partially implemented.
Establish and maintain measurement objectives that are derived from identified information needs and objectives.	Fully implemented	
Specify measures to address the measurement objectives.	Fully implemented	
Specify how measurement data will be obtained and stored.	Partially implemented	Although the project team specifies how measurement data will be obtained, storage procedures for each project area do not provide ready access to the data for analysis and future use.
Specify how measurement data will be analyzed and reported.	Largely implemented	The project team specifies how measurement data for each project area will be analyzed; however, documented reporting procedures are limited.
Goal: Measurement results that address identified information needs and objectives are provided.	Unsatisfied	The goal is unsatisfied because one of the practices below is partially implemented.
Obtain specified measurement data.	Fully implemented	
Analyze and interpret measurement data.	Fully implemented	
Manage and store measurement data, measurement specifications, and analysis results.	Partially implemented	Although the project team stores measurement data, it does not effectively manage this data. Specifically, the team cannot readily access the data for future use.
Report results of measurement and analysis activities to all relevant stakeholders.	Fully implemented	
Capability level 1 not achieved		

## Table 109: ASDE-X Measurement and Analysis: Detailed Findings on Level 2 Goals and Practices

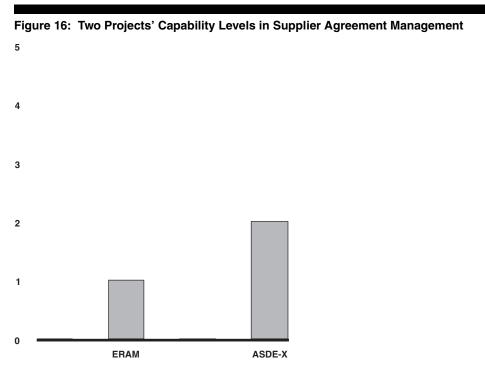
Unsatisfied	The goal is unsatisfied because two of the practices below are partially
	implemented.
Fully implemented	
Fully implemented	
Largely implemented	The project team provides resources for measurement and analysis activities, including data collection, analysis, and reporting, but it provides only limited resources for data storage and retrieval.
Largely implemented	The project team has responsibility and authority for performing the measurement and analysis process, but it has not assigned these duties to specific individuals.
e Largely implemented	The project team performs some training to support the measurement and analysis process, and more training is being implemented.
Largely implemented	The project team places designated work products of the process under appropriate levels of configuration management; however, internal documents have yet to be placed under configuration management control.
Partially implemented	Although the project team stated that it monitors and controls the process against the plan and takes action, the project has not yet resolved deficiencies in data storage, retrieval, and analysis.
Partially implemented	The project team has just begun its quality assurance process, which is expected to objectively evaluate adherence of the measurement and analysis process to its process description, standards, and procedures and to address noncompliance.
Fully implemented s.	
	Fully implemented Largely implemented Largely implemented Largely implemented Largely implemented S Fully implemented Partially implemented Partially implemented Fully

## FAA Is Performing Supplier Agreement Management Practices, but It Is Not Yet Fully Managing the Process

The purpose of supplier agreement management is to manage the acquisition of products. This process area involves determining the type of acquisition that will be used for the products acquired, selecting suppliers, establishing, maintaining, and executing agreements, accepting delivery of acquired products, and transitioning acquired products to the project, among other items.

For this process area, we did not perform an appraisal for the VSCS or ITWS projects, because these projects were at stages in which supplier agreement management was not applicable. As shown in figure 16, both of the remaining FAA projects satisfied all criteria for the "performing" capability level (level 1) in this process area. One of the two projects satisfied all criteria for the "managing" capability level (level 2). In not consistently managing this process, FAA is exposed to increased risk that projects will not be performed in accordance with contractual requirements, resulting in projects that will not meet cost, schedule, or performance goals, and systems that will not meet mission needs.

Looked at another way, of the 34 practices we evaluated in this process area, FAA projects had 33 practices that were fully or largely implemented and 1 practice that was partially implemented. Table 110 provides an overview of the appraisal results.



Source: GAO.

## Table 110: Two Projects' Appraisal Results in Supplier Agreement Management

Goals and desired practices	VSCS	ERAM	ITWS	ASDE-X
Needed to achieve capability level 1:				
Goal: Agreements with the suppliers are established and maintained.	N/A	$\checkmark$	N/A	$\checkmark$
Determine the type of acquisition for each product or product component to be acquired.	N/A	٠	N/A	•
Select suppliers based on an evaluation of their ability to meet the specified requirements and established criteria.	N/A	٠	N/A	٠
Establish and maintain formal agreements with the supplier.	N/A	•	N/A	•
Goal: Agreements with the suppliers are satisfied by both the project and the supplier.	N/A	✓	N/A	✓
Review candidate commercial, off-the-shelf (COTS) products to ensure they satisfy the specified requirements that are covered under a supplier agreement.	N/A	۲	N/A	٠
Perform activities with the supplier as specified in the supplier agreement.	N/A	•	N/A	•

(Continued From Previous Page)				
Goals and desired practices	VSCS	ERAM	ITWS	ASDE-X
Ensure that the supplier agreement is satisfied before accepting the acquired product.	N/A	٠	N/A	٠
Transition the acquired products from the supplier to the project.	N/A	۲	N/A	۲
Capability level 1 achieved?	N/A	Yes	N/A	Yes
Additional needed to achieve capability level 2:				
Goal: The process is institutionalized as a managed process.	N/A	_	N/A	✓
Establish and maintain an organizational policy for planning and performing the supplier agreement management process.	N/A	•	N/A	•
Establish and maintain the plan for performing the supplier agreement management process.	N/A	•	N/A	•
Provide adequate resources for performing the supplier agreement management process, developing the work products, and providing the services of the process.	N/A	•	N/A	•
Assign responsibility and authority for performing the process, developing the work products, and providing the services of the supplier agreement management process.	N/A	•	N/A	۲
Train the people performing or supporting the supplier agreement management process as needed.	N/A	•	N/A	۲
Place designated work products of the supplier agreement management process under appropriate levels of configuration management.	N/A	•	N/A	٠
Identify and involve the relevant stakeholders of the supplier agreement management process as planned.	N/A	•	N/A	٠
Monitor and control the supplier agreement management process against the plan for performing the process, and take appropriate corrective action.	N/A	•	N/A	۲
Objectively evaluate adherence of the supplier agreement management process to its process description, standards, and procedures, and address noncompliance.	N/A	O	N/A	۲
Review the activities, status, and results of the supplier agreement management process with higher level management, and resolve issues.	N/A	•	N/A	٠
Capability level 2 achieved?	N/A	No	N/A	Yes

- ✓ Goal satisfied
- Goal not satisfied
- Practice fully implemented
- Practice largely implemented
- **O** Practice partially implemented
- O Practice not implemented

Sources: GAO, SEI.

Note: N/A represents not applicable; project not evaluated in this process.

Additional details on each project's appraisal results at successive capability levels are provided in tables 111 through 114. Specifically, tables 111 and 112 provide results for ERAM, and tables 113 and 114 provide results for ASDE-X.

#### Table 111: ERAM Supplier Agreement Management: Detailed Findings on Level 1 Goals and Practices

Goal and desired practice	Rating	Comment
Goal: Agreements with the suppliers are established and maintained.	Satisfied	
Determine the type of acquisition for each product or product component to be acquired.	Fully implemented	
Select suppliers based on an evaluation of their ability to meet the specified requirements and established criteria.	Fully implemented	
Establish and maintain formal agreements with the supplier.	Fully implemented	
Goal: Agreements with the suppliers are satisfied by both the project and the supplier.	Satisfied	
Review candidate COTS products to ensure they satisfy the specified requirements that are covered under a supplier agreement.	Largely implemented	The project team has developed guidance for the review of COTS products to ensure they satisfy the specified requirements that are covered under a supplier agreement. However, the project team has deferred the selection of the products to later in the acquisition when it is more appropriate to do so.
Perform activities with the supplier as specified in the supplier agreement.	Fully implemented	
Ensure that the supplier agreement is satisfied before accepting the acquired product.	Fully implemented	
Transition the acquired products from the supplier to the project.	Largely implemented	The project team has plans to transition acquired products from the supplier to the project.
Capability level 1 achieved		

#### Table 112: ERAM Supplier Agreement Management: Detailed Findings on Level 2 Goals and Practices

Roal and desired practice	Rating	Comment
Goal: The process is institutionalized as a managed process.	Unsatisfied	The goal is unsatisfied because one of the practices below is partially implemented.
Establish and maintain an organizational policy for lanning and performing the supplier agreement nanagement process.	Fully implemented	
stablish and maintain the plan for performing the upplier agreement management process.	Fully implemented	
Provide adequate resources for performing the supplier igreement management process, developing the work products, and providing the services of the process.	Fully implemented	
Assign responsibility and authority for performing the process, developing the work products, and providing the ervices of the supplier agreement management process		
rain the people performing or supporting the supplier greement management process as needed.	Fully implemented	
Place designated work products of the supplier greement management process under appropriate evels of configuration management.	Fully implemented	
dentify and involve the relevant stakeholders of the upplier agreement management process as planned.	Fully implemented	
Monitor and control the supplier agreement managemen process against the plan for performing the process, and ake appropriate corrective action.		
Dbjectively evaluate adherence of the supplier agreemen nanagement process against its process description, tandards, and procedures, and address noncompliance	implemented	The project team has just started defining its quality assurance process, which is expected to objectively evaluate adherence of the supplier agreement management process against its process description, standards, and procedures and to address noncompliance.
Review the activities, status, and results of the supplier igreement management process with higher level nanagement, and resolve issues.	Fully implemented	
Capability level 2 not achieved		

### Table 113: ASDE-X Supplier Agreement Management: Detailed Findings on Level 1 Goals and Practices

Goal and desired practice	Rating	Comment
Goal: Agreements with the suppliers are established and maintained.	Satisfied	
Determine the type of acquisition for each product or product component to be acquired.	Fully implemented	
Select suppliers based on an evaluation of their ability to meet the specified requirements and established criteria.	Fully implemented	
Establish and maintain formal agreements with the supplier.	Fully implemented	
Goal: Agreements with the suppliers are satisfied by both the project and the supplier.	Satisfied	
Review candidate COTS products to ensure they satisfy the specified requirements that are covered under a supplier agreement.	Fully implemented	
Perform activities with the supplier as specified in the supplier agreement.	Fully implemented	
Ensure that the supplier agreement is satisfied before accepting the acquired product.	Fully implemented	
Transition the acquired products from the supplier to the project.	Largely implemented	The project team is planning to transition the acquired products from the supplier to the project team; however, the transition phase has not yet started.
Capability level 1 achieved		

#### Table 114: ASDE-X Supplier Agreement Management: Detailed Findings on Level 2 Goals and Practices

Goal and desired practice	Rating	Comment
Goal: The process is institutionalized as a managed process.	Satisfied	
Establish and maintain an organizational policy for planning and performing the supplier agreement management process.	Fully implemented	
Establish and maintain the plan for performing the supplier agreement management process.	Fully implemented	
Provide adequate resources for performing the supplier agreement management process, developing the work products, and providing the services of the process.	Fully implemented	
Assign responsibility and authority for performing the process, developing the work products, and providing the services of the supplier agreement management process.	Largely implemented	The project team has assigned responsibility for the project planning process to various groups, but it does not assign duties to individuals.
Train the people performing or supporting the supplier agreement management process as needed.	Largely implemented	The project team has provided training as needed to some but not all of the people performing or supporting the process.
Place designated work products of the supplier agreement management process under appropriate levels of configuration management.	Fully implemented	
Identify and involve the relevant stakeholders of the supplier agreement management process as planned.	Fully implemented	
Monitor and control the supplier agreement management process against the plan for performing the process, and take appropriate corrective action.	Largely implemented	The team collects measurements and monitors the process against the plan for performing the process; however, the project is not archiving and using the data to control the process beyond the monthly snapshots.
Objectively evaluate adherence of the supplier agreement management process to its process description, standards, and procedures, and address noncompliance.	Largely implemented	The project team objectively evaluates adherence of the products to its requirements and addresses noncompliance through the quality reliability officer. However, the project team has just begun its quality assurance process, which is expected to objectively evaluate adherence of the supplier agreement management process to its process description, standards, and procedures and to address noncompliance.
Review the activities, status, and results of the supplier agreement management process with higher level management, and resolve issues.	Fully implemented	

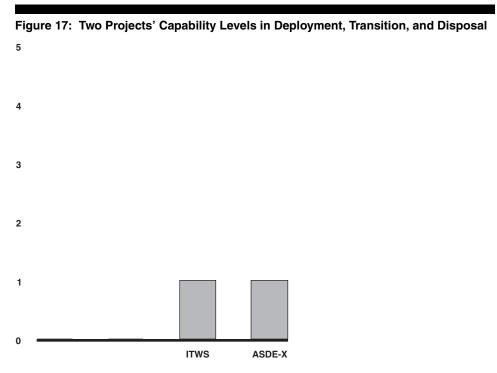
Capability level 2 achieved

# FAA Is Performing Deployment, Transition, and Disposal Practices, but It Is Not Yet Fully Managing the Process

The purpose of the deployment, transition, and disposal process area is to place a product or service into an operational environment, transfer it to the customer and to the support organization, and deactivate and dispose of the replaced product or dispense with the service. This process area includes the design and coordination of plans and procedures for placement of a product or service into an operational or support environment and bringing it into operational use. It ensures that an effective support capability is in place to manage, maintain, and modify the supplied product or service. It further ensures the successful transfer of the product or service to the customer/stakeholder and the deactivation and disposition of the replaced capability.

For this process area, we did not perform an appraisal for the VSCS or ERAM projects, because these projects were at stages in which deployment was not applicable. As shown in figure 17, both of the remaining FAA projects satisfied all criteria for the "performing" capability level (level 1) in this process area. Neither satisfied all criteria for the "managing" capability level (level 2). As shown in the overview in table 115, while the projects had differing weaknesses that contributed to this result, a common weakness across projects occurred in the area of monitoring and controlling the deployment process. As a result of this weakness, FAA is exposed to increased risk that the projects will not be delivered on time, resulting in projects that will not meet cost, schedule, or performance goals.

Looked at another way, of the 32 practices we evaluated in this process area, FAA projects had 28 practices that were fully or largely implemented and 4 practices that were partially implemented.



Source: GAO.

## Table 115: Two Projects' Appraisal Results in Deployment, Transition, and Disposal

Goals and desired practices	VSCS	ERAM	ITWS	ASDE-X
Needed to achieve capability level 1:				
<b>Goal:</b> Customer/stakeholder operation and support facilities and personnel are prepared to accept the delivery, placement, and transition of the product or service into use; customer/stakeholder operation and support organizations demonstrate their capacity to support the product or service upon assumption of responsibility; and the continuity of operational performance is maintained. <sup>a</sup>	N/A	N/A	~	~
Develop a strategy for deployment, transition, and disposal, and perform activities in accordance with the strategy.	N/A	N/A	•	۲
Establish the facility and infrastructure environment to receive and operate the product or service.	N/A	N/A	•	٠
Verify that fielded configuration items reflect the product or service baseline, and manage change control.	N/A	N/A	•	٠
Demonstrate the ability of the customer/stakeholder support organization to maintain, modify, and support the product or service.	N/A	N/A	۲	۲

Chapter 15 FAA Is Performing Deployment, Transition, and Disposal Practices, but It Is Not Yet Fully Managing the Process

(Continued From Previous Page)				
Goals and desired practices	VSCS	ERAM	ITWS	ASDE-X
Transfer the product or service to the customer/stakeholder operation and support organizations.	N/A	N/A	۲	۲
<b>Goal:</b> The replaced product or service is deactivated and disposed of and/or dispensed with, as appropriate.	N/A	N/A	$\checkmark$	$\checkmark$
Deactivate and dispose of replaced product and/or dispense with service.	N/A	N/A	$\bullet$	۲
Capability level 1 achieved?	N/A	N/A	Yes	Yes
Additional needed to achieve capability level 2:				
Goal: The process is institutionalized as a managed process.	N/A	N/A	_	_
Establish and maintain an organizational policy for planning and performing the deployment process.	N/A	N/A	•	٠
Establish and maintain the plan for performing the deployment process.	N/A	N/A	٠	۲
Provide adequate resources for performing the deployment process, developing the work products, and providing the services of the process.	N/A	N/A	•	۲
Assign responsibility and authority for performing the deployment process, developing the work products, and providing the services of the process.	N/A	N/A	•	۲
Train the people performing or supporting the deployment process as needed.	N/A	N/A	٠	•
Place designated work products of the deployment process under appropriate levels of configuration management.	N/A	N/A	0	•
Identify and involve the relevant stakeholders of the deployment process as planned.	N/A	N/A	•	٠
Monitor and control the deployment process against the plan for performing the process, and take appropriate corrective action.	N/A	N/A	0	O
Objectively evaluate adherence of the deployment process against its process description, standards, and procedures, and address noncompliance.	N/A	N/A	0	•
Review the activities, status, and results of the deployment process with higher level management, and resolve issues.	N/A	N/A	•	٠
Capability level 2 achieved?	N/A	N/A	No	No

✓ Goal satisfied

- Goal not satisfied
- Practice fully implemented
- Practice largely implemented
- **O** Practice partially implemented
- O Practice not implemented

Sources: GAO, FAA, and SEI.

Note: N/A represents not applicable; project not appraised in this process area.

<sup>a</sup>FAA's iCMM model identifies this goal as four separate goals, each with underlying practices. We combined them into one goal for our reporting purposes, because some of the practices supporting individual goals were repeated in other goals and would have skewed our summary results.

Additional details on each project's appraisal results at successive capability levels are provided in tables 116 through 119. Specifically, tables 116 and 117 provide results for ITWS, and tables 118 and 119 provide results for ASDE-X.

### Table 116: ITWS Deployment, Transition, and Disposal: Detailed Findings on Level 1 Goals and Practices

Goal and desired practice	Rating	Comment
Goal: Customer/stakeholder operation and support facilities and personnel are prepared to accept the delivery, placement, and transition of the product or service into use; customer/stakeholder operation and support organizations demonstrate their capacity to support the product or service upon assumption of responsibility; and the continuity of operational performance is maintained.	Satisfied	
Develop a strategy for deployment, transition, and disposal, and perform activities in accordance with the strategy.	Fully implemented	
Establish the facility and infrastructure environment to receive and operate the product or service.	Fully implemented	
Verify that fielded configuration items reflect the product or service baseline, and manage change control.	Fully implemented	
Demonstrate the ability of the customer/stakeholder support organization to maintain, modify, and support the product or service.	Largely implemented	The contractor support organization has demonstrated the ability to maintain, modify, and support the product or service and has trained FAA personnel to support the product or service; however, the product or service has not yet been transitioned from the contractor to FAA personnel.
Transfer the product or service to the customer/stakeholder operation and support organizations.	Largely implemented	The project team is planning to transfer the product to the FAA operation and support organization but has not yet completed this activity.
Goal: The replaced product or service is deactivated and disposed of and/or dispensed with, as appropriate.	Satisfied	
Deactivate and dispose of the replaced product and/or dispense with the replaced service.	Fully implemented	
Capability level 1 achieved		

Sources: GAO, FAA, and SEI.

#### Table 117: ITWS Deployment, Transition, and Disposal: Detailed Findings on Level 2 Goals and Practices

Rating	Comment
Unsatisfied	The goal is unsatisfied because three of the practices below are partially implemented.
Fully implemented	
Partially implemented	The project team places designated work products of the deployment process under some levels of configuration management; however, the controls on these products are not adequate because all support contractors have full access to the system.
Fully implemented	
Partially implemented	The project team reported, but provided no evidence, that it is monitoring and controlling the deployment process against the plan for performing the deployment process and taking corrective action.
Partially implemented	The project team is planning, but has not yet implemented, a quality assurance process that is expected to objectively evaluate adherence of the deployment process against its process description, standards, and procedures and to address noncompliance.
Fully implemented	
	Unsatisfied         Fully         implemented         Partially         implemented

Sources: GAO, SEI.

#### Table 118: ASDE-X Deployment, Transition, and Disposal: Detailed Findings on Level 1 Goals and Practices

Goal and desired practice	Rating	Comment
Goal: Customer/stakeholder operation and support facilities and personnel are prepared to accept the delivery, placement, and transition of the product or service into use; customer/stakeholder operation and support organizations demonstrate their capacity to support the product or service upon assumption of responsibility; and the continuity of operational performance is maintained.	Satisfied	
Develop a strategy for deployment, transition, and disposal, and perform activities in accordance with the strategy.	Largely implemented	The project team has developed and is implementing strategies for deployment, but the transition and disposal plans are still in the early stages of development.
Establish the facility and infrastructure environment to receive and operate the product or service.	Fully implemented	
Verify that fielded configuration items reflect the product or service baseline, and manage change control.	Fully implemented	
Demonstrate the ability of the customer/stakeholder support organization to maintain, modify, and support the product or service.	Largely implemented	The project team has planned to demonstrate support capability for software projects in the in-service support stages. However, the project has not reached this stage of the life cycle and has not begun to implement the support required for this practice.
Transfer the product or service to the customer/stakeholder operation and support organizations.	Largely implemented	The project team has plans to transition the product to the customer/stakeholder operation and support organization. However, the transition from the prime contractor to the government organization has not yet begun.
Goal: The replaced product or service is deactivated and disposed of and/or dispensed with, as appropriate.	Satisfied	
Deactivate and dispose of the replaced product and/or dispense with the replaced service.	Largely implemented	The project team has plans to deactivate and dispose of replaced products and dispense with services. However, the project has not reached this phase of the life cycle.
Capability level 1 achieved		Project and Provide and Provid

Sources: GAO, FAA, and SEI.

#### Table 119: ASDE-X Deployment, Transition, and Disposal: Detailed Findings on Level 2 Goals and Practices

Goal and desired practice	Rating	Comment
Goal: The process is institutionalized as a managed process.	Unsatisfied	The goal is unsatisfied because one of the practices below is partially implemented.
Establish and maintain an organizational policy for planning and performing the deployment process.	Fully implemented	
Establish and maintain the plan for performing the deployment process.	Fully implemented	
Provide adequate resources for performing the deployment process, developing the work products, and providing the services of the process.	Largely implemented	The project team provides adequate personnel resources and is planning to provide adequate tools and facilities for performing the process, developing the work products, and providing the services of the process. However, the project team has not yet begun the deployment phase, and the tools have not yet been put into use.
Assign responsibility and authority for performing the deployment process, developing the work products, and providing the services of the process.	Largely implemented	The project team has assigned responsibility for the deployment process to various groups, but it has not yet assigned duties to individuals.
Train the people performing or supporting the deployment process as needed.	Fully implemented	
Place designated work products of the deployment process under appropriate levels of configuration management.	Fully implemented	
Identify and involve the relevant stakeholders of the deployment process as planned.	Fully implemented	
Monitor and control the deployment process against the plan for performing the process, and take appropriate corrective action.	Partially implemented	The project team is monitoring the deployment process against the plan for performing the process. However, the team is not currently controlling the deployment process or taking corrective action.
Objectively evaluate adherence of the deployment process against its process description, standards, and procedures, and address noncompliance.	Fully implemented	
Review the activities, status, and results of the deployment process with higher level management, and resolve issues.	Fully implemented	
Capability level 2 not achieved		

Sources: GAO, SEI.

### FAA's Process Improvement Initiative Has Matured, but It Is Not Yet Institutionalized

	Since our 1997 report, the Federal Aviation Administration's (FAA) process improvement initiative has grown tremendously in rigor and scope. In our earlier appraisal, we found that FAA's performance of key processes was ad hoc and sometimes chaotic, whereas current results show that FAA projects are performing most key practices. However, these process improvement activities are not required throughout the air traffic organizations, and the recurring weaknesses we identified in our project- specific evaluations are due in part to the choices these projects were given in deciding whether to and how to adopt process improvement initiatives. Further, because of a recent reorganization, the new Air Traffic Organization's commitment to this process improvement initiative is not certain. As a result, FAA is not consistent in its adoption and management of process improvement efforts, so that individual projects' costs, schedules, and performance remain at risk. Without agencywide adoption of process improvement initiatives, the agency cannot increase the maturity of its organizational capabilities.
FAA's Process Improvement Initiative Has Matured	Over the past several years, FAA has made considerable progress in improving its processes for acquiring and developing software and systems. Acting on our prior recommendations, in 1999, FAA established a centralized process improvement office that reports directly to the Chief Information Officer. This office led the government in an effort to integrate various standards and models into a single maturity model, called the integrated Capability Maturity Model (iCMM). <sup>1</sup> In fact, FAA's iCMM served as a demonstration for the Software Engineering Institute's effort to integrate various models into its own Capability Maturity Model Integration (CMMI).

*Maturity Model for Software*, and the *Systems Engineering Capability Maturity Model*. FAA's iCMM version 2.0 integrates the following standards and models: International Organization for Standardization standards 9001:2000, TR 15504, 12207, and CD 15288; the National Institute of Standards and Technology's Malcolm Baldrige National Quality Award criteria; the Office of Personnel Management's President's Quality Award criteria; the Software Engineering Institute's Capability Maturity Model Integration Integrated Product and its Process Development and Capability Maturity Model Integration A Specification; and the Electronic Industries Association Interim Standard 731.

7,000 participants. The training offered ranges from overviews on how to use the model to more focused courses in such specific process areas as quality assurance, configuration management, and project management. The office also guides FAA organizations in using the model and leads appraisal teams in evaluating the process maturity of the projects and organizations that adopted the model.

In addition to the Chief Information Officer–sponsored process improvement efforts, several of FAA's business areas, including the business areas with responsibility for air traffic control (ATC) system acquisitions and operations, endorsed and set goals for process improvement activities using the iCMM. As a result, there has been a continuing growth over the years in the number of individual projects and umbrella organizations that adopted process improvement and the iCMM model. Specifically, the number of projects and organizations (which account for multiple projects) undergoing iCMM appraisals grew from 1 project in 1997, to 28 projects and 3 organizations by 2000, to 39 projects and 11 organizations by 2003.

These projects and organizations have demonstrated improvements in process maturity. Under the iCMM model, in addition to achieving capability levels in individual process areas, entities can achieve successive maturity levels by demonstrating capabilities in a core set of process areas.<sup>2</sup> FAA process improvement officials reported that by 2000, 10 projects and one organization had achieved iCMM maturity level 2. To date, 14 projects and three organizations have achieved iCMM maturity level 2, and one project and two organizations have achieved iCMM maturity level 3.<sup>3</sup> Additionally, 13 projects and four organizations achieved capability levels 2 or 3 in one or more process areas.

Moreover, in internal surveys, the programs and organizations pursuing process improvement have consistently reported enhanced productivity, higher quality, increased ability to predict schedules and resources, higher morale, and better communication and teamwork. These findings are reiterated by the Software Engineering Institute in its recent study of the

<sup>&</sup>lt;sup>2</sup>Under iCMM, version 1, an entity must achieve capability level 2 in 9 core process areas to attain maturity level 2, and it must achieve capability level 3 in 18 core process areas in order to attain maturity level 3. Version 2 is more stringent, requiring achievement of capability level 3 in 20 core process areas in order to attain maturity level 3.

<sup>&</sup>lt;sup>3</sup>All the organizations except one were assessed on iCMM v1.0.

benefits of using the CMMI model for process improvement.<sup>4</sup> According to that study, organizations that implement such process improvements can achieve better project cost and schedule performance and higher quality products. Specifically, of the 12 cases that the Software Engineering Institute assessed, there were

- nine examples of cost related benefits, including reductions in the cost to find and fix a defect, and in overall cost savings;
- eight cases of schedule related benefits, including decreased time needed to complete tasks and increased predictability in meeting schedules;
- five cases of measurable improvements in quality, mostly related to reducing defects over time;
- three cases of improvements in customer satisfaction; and
- three cases showing positive return on investment from their CMMIbased process improvements.

FAA Has Not Yet Institutionalized Process Improvement in Its ATC Organizations Leading organizations have found that in order to achieve advanced system management capabilities and to gain the benefits of more mature processes, an organization needs to institutionalize process improvement. Specifically, to be effective, an organization needs senior-level endorsement of its process improvement initiatives and consistency in the adoption and management of process improvement efforts.

In recent years, FAA's ATC-related organizations have encouraged process improvement through the iCMM model. Specifically, FAA's acquisition policy calls for continuous process improvement and endorses the use of the iCMM model. Also, the former air traffic organizations set annual goals for improving maturity using the iCMM model in selected projects and process areas. For example, in 1997, the former ATC acquisition organization set a goal of having 11 selected projects achieve iCMM maturity level 2 by 1999 and maturity level 3 by 2001. While the projects did

<sup>4</sup>Software Engineering Institute, *Demonstrating the Impact and Benefits of CMMI: An Update and Preliminary Results*, CMU/SEI-2003-SR-009 (October 2003).

not meet the 1999 goal, several projects achieved level 2 in 2000, and most made improvements in selected process areas.

However, FAA did not institutionalize the use of the iCMM model throughout the organization and, as a result, individual projects' use and application of the model has been voluntary. Individual project teams could determine whether or not they would implement the model and which process areas to work on. In addition, project teams could decide when, if ever, to seek an appraisal of their progress in implementing the model.

Because of this voluntary approach, to date less than half of the projects listed in FAA's system architecture have sought appraisals in at least one process area. Specifically, of the 48 systems listed in FAA's system architecture, only 18 have sought appraisals. Some of the mission critical systems that have not sought appraisals include an advanced radar system and air traffic information processing system.

Another result of this voluntary approach is that individual projects are making uneven progress in core areas. For example, the four projects that we appraised ranged from capability levels 0 to 2 in the risk management process area: in other words, projects varied from performing only part of the basic process, to performing the basic process, to actively managing the process. As another example, all four of the projects we appraised captured some metrics on their performance. However, these metrics varied greatly from project to project in depth, scope, and usefulness. Individual weaknesses in key processes could lead to systems that do not meet the users' needs, exceed estimated costs, or take longer than expected to complete.

While FAA encouraged process improvement in the past, the agency's current commitment to process improvement in its new Air Traffic Organization is not certain. FAA recently moved its air traffic–related organizations into a single, performance-based organization, the Air Traffic Organization, under the direction of a Chief Operating Officer. The Chief Operating Officer is currently reevaluating all policies and processes, and plans to issue new acquisition guidance in coming months. As a result, the Air Traffic Organization does not currently have a policy that requires organizations and project teams to implement process improvement initiatives such as the iCMM. It also does not have a detailed plan—including goals, metrics, and milestones—for implementing these initiatives throughout the organization, nor does it have a mechanism for enforcing compliance with any requirements—such as taking a project's

capability levels into consideration before approving new investments. Further, because the Air Traffic Organization's commitment to the iCMM is not yet certain, FAA's centralized process improvement organization is unable to define a strategy for improving and overseeing process improvement efforts in the Air Traffic Organization.

Unless the Chief Operating Officer demonstrates a strong commitment to process improvement and establishes a consistent, institutionalized approach to implementing, enforcing, and evaluating this process improvement, FAA risks taking a major step backwards in its capabilities for acquiring ATC systems and software. That is, FAA may not be able to ensure that critical projects will continue to make progress in improving systems acquisition and development capabilities, and the agency is not likely to proceed to the more advanced capability levels which focus on organizationwide management of processes. Further, FAA may miss out on the benefits that process improvement models offer, such as better managed projects and improved product quality. Should this occur, FAA will continue to be vulnerable to project management problems including cost overruns, schedule delays, and performance shortfalls.

# **Conclusions and Recommendations**

Conclusions	The Federal Aviation Administration (FAA) has made considerable progress in implementing processes for managing software acquisitions. Key projects are performing most of the practices needed to reach a basic level of capability in process areas including risk management, project planning, project monitoring and control, and configuration management. However, recurring weaknesses in the areas of verification, quality assurance, and measurement and analysis prevented the projects from achieving a basic level of performance in these areas and from effectively managing these and other process areas. These weaknesses could lead to systems that do not meet the users' needs, exceed estimated costs, or take longer than expected to complete. Further, because of the recurring weaknesses in measurement and analysis, senior executives may not receive the project status information they need to make sound decisions on major project investments.
	FAA's process improvement initiative has matured in recent years, but more can be done to institutionalize improvement efforts. The Chief Information Officer's centralized process improvement organization has developed an integrated Capability Maturity Model (iCMM) and demonstrated improvements in those using the model, but to date the agency has not ensured that projects and organizational units consistently adopt such process improvements. Specifically, the agency lacks a detailed plan—including goals, metrics, and milestones—for implementing these initiatives throughout the new Air Traffic Organization, and a mechanism for enforcing compliance with any requirements—such as taking a project's capability level into consideration before approving new investments. With the recent move of FAA's air traffic control–related organizations into a performance-based organization, the agency has an opportunity to reiterate the value of process improvement and to achieve the benefits of more mature processes. In the coming months, it will be critical for this new organization to demonstrate its commitment to process improvement through its policies, plans, goals, oversight, and enforcement mechanisms. Without such endorsement, the progress that FAA has made in recent years could dissipate.
Recommendations for Executive Action	Given the importance of software-intensive systems to FAA's air traffic control modernization program, we recommend that the Secretary of Transportation direct the FAA Administrator to ensure that the following five actions take place:

	• The four projects that we appraised should take action to fully implement the practices that we identified as not implemented or partially implemented.
	• The new Air Traffic Organization should establish
	• a policy requiring organizations and project teams to implement iCMM or equivalent process improvement initiatives and
	• a plan for implementing iCMM or equivalent process improvement initiatives throughout the organization. This plan should specify a core set of process areas for all projects, clear criteria for when appraisals are warranted, and measurable goals and time frames.
	• The Chief Information Officer's process improvement office, in consultation with the Air Traffic Organization, should develop a strategy for overseeing all air traffic projects' progress to successive levels of maturity; this strategy should specify measurable goals and time frames.
	• To enforce process improvement initiatives, FAA investment decision makers should take a project's capability level in core process areas into consideration before approving new investments in the project.
Agency Comments	In its oral comments on a draft of this report, Department of Transportation
Agency Comments	<ul> <li>and FAA officials generally concurred with our recommendations, and they indicated that FAA is pleased with the significant progress that it has achieved in improving the processes used to acquire software and systems. Further, these officials noted that FAA has already started implementing changes to address issues identified in the report. They said that progress is evident in both the improved scores, compared with our prior study, and also in the way FAA functions on a day-to-day basis. For example, these officials explained that FAA is now working better as a team because the organization is using cross-organizational teams that effectively share knowledge and best practices for systems acquisition and management. FAA officials also noted that the constructive exchange of information with us was very helpful to them in achieving progress, and they emphasized their desire to maintain a dialog with us to facilitate continued progress. Agency officials also provided technical corrections, which we have incorporated into this report as appropriate.</li> </ul>

# GAO Contacts and Staff Acknowledgments

GAO Contacts	Colleen Phillips (202) 512-6326 David Powner (202) 512-9286 Keith Rhodes (202) 512-6412
Staff Acknowledgments	In addition to those named above, Jim Belford, Dan Bennett, Barbara Collier, John Dale, Season Dietrich, Thayne Hill, Deborah Lott, Tammi Nguyen, Madhav Panwar, Andrea Smith, and Carl Urie made key contributions to this report.

GAO's Mission	The Government Accountability Office, the audit, evaluation and investigative arm of Congress, exists to support Congress in meeting its constitutional responsibilities and to help improve the performance and accountability of the federal government for the American people. GAO examines the use of public funds; evaluates federal programs and policies; and provides analyses, recommendations, and other assistance to help Congress make informed oversight, policy, and funding decisions. GAO's commitment to good government is reflected in its core values of accountability, integrity, and reliability.
Obtaining Copies of GAO Reports and Testimony	The fastest and easiest way to obtain copies of GAO documents at no cost is through GAO's Web site (www.gao.gov). Each weekday, GAO posts newly released reports, testimony, and correspondence on its Web site. To have GAO e-mail you a list of newly posted products every afternoon, go to www.gao.gov and select "Subscribe to Updates."
Order by Mail or Phone	The first copy of each printed report is free. Additional copies are \$2 each. A check or money order should be made out to the Superintendent of Documents. GAO also accepts VISA and Mastercard. Orders for 100 or more copies mailed to a single address are discounted 25 percent. Orders should be sent to:
	U.S. Government Accountability Office 441 G Street NW, Room LM Washington, D.C. 20548
	To order by Phone: Voice: (202) 512-6000 TDD: (202) 512-2537 Fax: (202) 512-6061
To Report Fraud,	Contact:
Waste, and Abuse in Federal Programs	Web site: www.gao.gov/fraudnet/fraudnet.htm E-mail: fraudnet@gao.gov Automated answering system: (800) 424-5454 or (202) 512-7470
Congressional Relations	Gloria Jarmon, Managing Director, JarmonG@gao.gov (202) 512-4400 U.S. Government Accountability Office, 441 G Street NW, Room 7125 Washington, D.C. 20548
Public Affairs	Jeff Nelligan, Managing Director, <u>NelliganJ@gao.gov</u> (202) 512-4800 U.S. Government Accountability Office, 441 G Street NW, Room 7149 Washington, D.C. 20548



United States Government Accountability Office Washington, D.C. 20548-0001

Official Business Penalty for Private Use \$300

**Address Service Requested** 

Presorted Standard Postage & Fees Paid GAO Permit No. GI00

