

Report to Congressional Requesters

October 2003

PENSION BENEFIT GUARANTY CORPORATION

Single-Employer Pension Insurance Program Faces Significant Long-Term Risks





Highlights of GAO-04-90, a report to congressional requesters

Why GAO Did This Study

More than 34 million participants in 30,000 single-employer defined benefit pension plans rely on a federal insurance program managed by the Pension Benefit Guaranty Corporation (PBGC) to protect their pension benefits, and the program's long-term financial viability is in doubt. Over the last decade, the program swung from a \$3.6 billion accumulated deficit (liabilities exceeded assets), to a \$10.1 billion accumulated surplus, and back to a \$3.6 billion accumulated deficit, in 2002 dollars. Furthermore, despite a record \$9 billion in estimated losses to the program in 2002, additional severe losses may be on the horizon. PBGC estimates that financially weak companies sponsor plans with \$35 billion in unfunded benefits, which ultimately might become losses to the program.

What GAO Recommends

GAO is not recommending executive action. However, given the long-term nature of the financial risks to PBGC's singleemployer insurance program, the Congress should consider a comprehensive response that includes changes to strengthen plan funding and improve the transparency of plan information as well as consider proposals to modify program guarantees. In addition, PBGC's premium structure should be re-examined to see whether premiums can better reflect the risk posed by various plans to the pension system.

www.gao.gov/cgi-bin/getrpt?GAO-04-90.

To view the full product, including the scope and methodology, click on the link above. For more information, contact Barbara Bovbjerg at (202) 512-7215 or bovbjergb@gao.gov.

PENSION BENEFIT GUARANTY CORPORATION

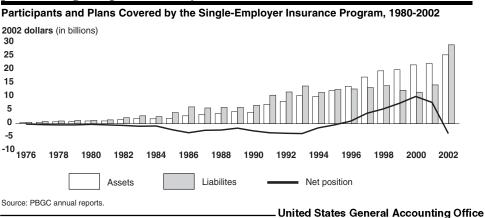
Single-Employer Pension Insurance Program Faces Significant Long-Term Risks

What GAO Found

The single-employer pension insurance program returned to an accumulated deficit in 2002 largely due to the termination, or expected termination, of several severely underfunded pension plans. Factors that contributed to the severity of the plans' underfunded condition included a sharp stock market decline, which reduced plan assets, and an interest rate decline, which increased plan termination costs. For example, PBGC estimates losses to the program from terminating the Bethlehem Steel pension plan, which was nearly fully funded in 1999 based on reports to the Internal Revenue Service (IRS), at \$3.7 billion when it was terminated in 2002. The plan's assets had decreased by over \$2.5 billion, while its liabilities had increased by about \$1.4 billion since 1999.

The single-employer program faces two primary risks to its long-term financial viability. First, the large losses in 2002 could continue or accelerate if, for example, structural problems in particular industries result in additional bankruptcies. Second, revenue from premiums and investments might be inadequate to offset program losses. Participant-based premium revenue might fall, for example, if the number of program participants decreases. Because of these risks, GAO has recently placed the single-employer insurance program on its high-risk list of agencies with significant vulnerabilities to the federal government.

While the recent decline in the single-employer program's financial condition is not an immediate crisis, the threats to the program's long-term viability should be addressed. Several reforms might be considered to reduce the risks to the program's long-term financial viability. These include strengthening funding rules applicable to poorly funded plans, modifying program guarantees, restructuring premiums, and improving the availability of information about plan investments, termination funding, and program guarantees. Under each reform, several possible actions could be taken. For example, one way to modify program guarantees is to phase-in certain unfunded benefits, such as "shutdown benefits," which may provide significant early retirement benefit subsidies to participants affected by a plant closing or a permanent layoff.



Contents

Letter		1
	Results in Brief	3
	Background	4
	Termination of Severely Underfunded Plans Was Primary Factor in	
	Financial Decline of Single-Employer Program	16
	PBGC Faces Long-Term Financial Risks from a Potential	~ .
	Imbalance of Assets and Liabilities	24
	Several Reforms Might Reduce the Risks to the Program's	20
	Financial Viability Conclusion	32 39
	Matters for Congressional Consideration	41
	Agency Comments	41
Appendix I	Scope and Methodology	43
Appendix II	Key Legislative Changes That Affected the Single-	
	Employer Program	45
Appendix III	The Administration Proposal for Pension Reform	46
Appendix IV	Differences in Interest Rate Calculations Contribute to Differences between Termination and Current Liabilities	49
Annondin V	Comments from the Dangier Danast Crearants	
Appendix V	Comments from the Pension Benefit Guaranty Corporation	53
Appendix VI	GAO Contacts and Staff Acknowledgments	54
	Contacts	54
	Staff Acknowledgments	54

Table		
Table		
	Table 1: Key Legislative Changes to the Single-Employer Insurance Program Since ERISA Was Enacted	45
Figures		
	Figure 1: Flat- and Variable-Rate Premium Income for the Single- Employer Pension Insurance Program, Fiscal Years 1975- 2002	10
	Figure 2: Participants and Plans Covered by the Single-Employer Insurance Program, 1980-2002	11
	Figure 3: Market Value of Single-Employer Program Assets in Revolving and Trust Funds at Year End, Fiscal Years 1990- 2002	13
	Figure 4: Total Return on the Investment of Single-Employer Program Assets, Fiscal Years 1990-2002	14
	Figure 5: Assets, Liabilities, and Net Position of the Single- Employer Pension Insurance Program, Fiscal Years 1976- 2002	16
	Figure 6: Assets, Liabilities, and Funded Status of the Bethlehem Steel Corporation Pension Plan, 1992-2002	18
	Figure 7: Total Return on Stocks in the S&P 500 Index, Calendar Years 1992-2002	19
	Figure 8: Interest Rates on Long-Term High-Quality Corporate Bonds, 1990-2002	21
	Figure 9: PBGC Premium and Investment Income, 1976-2002 Figure 10: Distribution of PBGC-Insured Participants by Industry,	28
	2001 Figure 11: Average Termination and Current Liability Funding Ratios for Plans Submitting Termination Liability Data to	30
	PBGC under Section 4010 of ERISA, Plan Years 1996 – 2001	50
	Figure 12: PBGC Termination, and Highest and Lowest Current Liability, Interest Rates, 1996-2002	52

Abbreviations

EBSA	Employee Benefits Security Administration
ERISA	Employee Retirement and Income Security Act

IRC Internal Revenue Code IRS Internal Revenue Service

OMB Office of Management and Budget
PIMS Pension Insurance Modeling System
PBGC Pension Benefit Guaranty Corporation

SAR Summary Annual Report

SARS Severe Acute Respiratory Syndrome

S&P 500 Standard and Poor's 500

This is a work of the U.S. government and is not subject to copyright protection in the United States. It may be reproduced and distributed in its entirety without further permission from GAO. However, because this work may contain copyrighted images or other material, permission from the copyright holder may be necessary if you wish to reproduce this material separately.



United States General Accounting Office Washington, DC 20548

October 29, 2003

The Honorable John Boehner Chairman Committee on Education and the Workforce House of Representatives

The Honorable Sam Johnson Chairman Subcommittee on Employer-Employee Relations Committee on Education and the Workforce House of Representatives

The Pension Benefit Guaranty Corporation's (PBGC) single-employer insurance program is a federal program to insure the benefits of the more than 34 million workers and retirees participating in private defined-benefit pension plans.¹ Over the last few years, the program's finances have taken a severe turn for the worse. From a \$3.6 billion accumulated deficit in 1993, the program registered a \$10.1 billion accumulated surplus (assets exceeded liabilities) in 2000 before returning to a \$3.6 billion accumulated deficit, in 2002 dollars.² More fundamentally, the long-term viability of the program is at risk. Even after assuming responsibility for several severely underfunded pension plans and recording over \$9 billion in estimated losses in 2002, PBGC estimated that as of September 30, 2002, it faced exposure to approximately \$35 billion in additional unfunded

¹A defined-benefit plan promises a benefit that is generally based on an employee's salary and years of service. The employer is responsible for funding the benefit, investing and managing plan assets, and bearing the investment risk. In contrast, under a defined contribution plan, benefits are based on the contributions to and investment returns on individual accounts, and the employee bears the investment risk. There are two federal insurance programs for defined-benefit plans: one for single-employer plans and another for multiemployer plans. Our work was limited to the PBGC program to insure the benefits promised by single-employer defined-benefit pension plans. Single-employer plans provide benefits to employees of one firm or, if plan terms are not collectively bargained, employees of several unrelated firms.

²PBGC estimates that its deficit had grown to about \$8.8 billion at the end of August 2003 based on its latest unaudited financial report.

liabilities from ongoing plans that were sponsored by financially weak companies and may terminate.³

This risk involves an issue beyond PBGC's current and future financial condition; it also relates to the need to protect the retirement security of millions of American workers and retirees. This report highlights some of the key issues in the debate about how to respond to the financial challenges facing the federal insurance program for single-employer defined-benefit plans. As you requested, we addressed the following issues: (1) what factors contributed to recent changes in the single-employer pension insurance program's financial condition, (2) what are the risks to the program's long-term financial viability, and (3) what changes to the program might be considered to reduce those risks?

To identify the factors that contributed to recent changes in the singleemployer program's financial condition, we discussed with PBGC officials, and examined annual reports and other available information related to the funding and termination of three pension plans: the Anchor Glass Container Corporation Service Retirement Plan, the Pension Plan of Bethlehem Steel Corporation and Subsidiary Companies, and the Polaroid Pension Plan. We selected these plans because they represented the largest losses to PBGC in their respective industries in fiscal year 2002. PBGC estimates that, collectively, the plans represented over \$4 billion in losses to the program at plan termination. To identify the primary risks to the long-term viability of the program and options to address the challenges facing the single-employer program, we interviewed pension experts at PBGC, at the Employee Benefits Security Administration of the Department of Labor, and in the private sector and reviewed analyses and other documents provided by them. To obtain additional information as to the risks facing PBGC from certain industries, we discussed with PBGC,

³PBGC estimates that by the end of fiscal year 2003, the amount of underfunding in financially troubled companies could exceed \$80 billion. According to PBGC, for example, companies whose credit quality is below investment grade sponsor a number of plans. PBGC classified such plans as reasonably possible terminations if the sponsors' financial condition and other factors did not indicate that termination of their plans was likely as of year-end. See PBGC 2002 Annual Report, p. 41. The independent accountants that audited PBGC's financial statement reported that PBGC needs to improve its controls over the identification and measurement of estimated liabilities for probable and reasonably possible plan terminations. According to an official, PBGC has implemented new procedures focused on improving these controls. See *Audit of the Pension Benefit Guaranty Corporation's Fiscal Year 2002 and 2001 Financial Statements* in PBGC Office of Inspector General Audit Report, 2003-3/23168-2 (Washington, D.C.: Jan. 30, 2003).

and reviewed annual and actuarial reports for the 2003 distress termination of the U.S. Airways pension plan for pilots. To determine what changes might be considered to reduce those risks, we reviewed proposals for reforming the single-employer program made by the Department of the Treasury, PBGC, and pension professionals. We performed our work from April through September 2003 in accordance with generally accepted government auditing standards. Our scope and methodology are explained more fully in appendix I.

Results in Brief

The termination, or expected termination, of several severely underfunded pension plans was the major reason for PBGC's single-employer pension insurance program's return to an accumulated deficit in 2002. Several underlying factors contributed to the severity of the plans' underfunded condition at termination, including a sharp decline in the stock market, which reduced plan asset values, and a general decline in interest rates, which increased the cost of terminating defined-benefit pension plans. Falling stock prices and interest rates can dramatically reduce plan funding as the sponsor approaches bankruptcy. For example, while annual reports indicated the Bethlehem Steel Corporation pension plan was almost fully funded in 1999 based on reports to IRS, PBGC estimates that the value of the plan's assets was less than 50 percent of the value of its guaranteed liabilities by the time it was terminated in 2002. The current minimum funding rules and other rules designed to encourage sponsors to fully fund their plans were not effective at preventing it from being severely underfunded at termination.

Two primary risks could affect the long-term financial viability of the single-employer program. First, and most worrisome, the high level of losses experienced in 2002, due to the bankruptcy of companies with large underfunded defined-benefit pension plans, could continue or accelerate. This could occur if the economy recovers slowly or weakly, returns on plan investments remain poor, interest rates remain low, or the structural problems of particular industries with pension plans insured by PBGC result in additional bankruptcies. Second, PBGC might not receive sufficient revenue from premium payments and its own investments to offset the losses experienced to date or those that may occur in subsequent years. This could happen if participation in the singleemployer program falls or if PBGC's return on assets falls below the rate it uses to calculate the present value of benefits promised in the future. Because of its current financial weaknesses, as well as the serious, longterm risks to the program's future viability, we recently placed PBGC's single-employer insurance program on our high-risk list.

Several reforms might be considered to reduce the risks to the single-employer program's long-term financial viability. These include strengthening funding rules applicable to poorly funded plans, modifying program guarantees, restructuring premiums, and improving the availability of information about plan investments, termination funding, and program guarantees. Under each reform, several possible actions could be taken. For example, one way to modify program guarantees is to phase-in certain unfunded benefits, such as "shutdown benefits." In addition, one way premiums could be restructured would be to base them, not only on the degree of plan underfunding, but also on the economic strength of the plan sponsor, the degree of risk of the plan's investment portfolio, the plan's benefit structure, and participant demographics.

Because the magnitude and uncertainty of the long-term financial risks pose particular challenges for the PBGC's single-employer insurance program and the protection of the retirement security of millions of American workers and retirees, this report considers a matter for congressional consideration regarding several reforms that might be considered to reduce the risks to the single-employer program's long-term financial viability.

Background

Before enactment of the Employee Retirement and Income Security Act (ERISA) of 1974, few rules governed the funding of defined-benefit pension plans, and participants had no guarantees that they would receive the benefits promised. When Studebaker's pension plan failed in the 1960s, for example, many plan participants lost their pensions. Such experiences prompted the passage of ERISA to better protect the retirement savings of Americans covered by private pension plans. Along with other changes, ERISA established PBGC to pay the pension benefits of participants, subject to certain limits, in the event that an employer could not. ERISA also required PBGC to encourage the continuation and

⁴The company and the union agreed to terminate the plan along the lines set out in the collective bargaining agreement: retirees and retirement-eligible employees over age 60 received full pensions and vested employees under age 60 received a lump-sum payment worth about 15 percent of the value of their pensions. Employees whose benefit accruals had not vested, including all employees under age 40, received nothing. James A. Wooten, "The Most Glorious Story of Failure in Business: The Studebaker–Packard Corporation and the Origins of ERISA." *Buffalo Law Review*, vol. 49 (Buffalo, NY: 2001): 731.

 $^{^5}$ Some defined-benefit plans are not covered by PBGC insurance; for example, plans sponsored by professional service employers, such as physicians and lawyers, with 25 or fewer employees.

maintenance of voluntary private pension plans and to maintain premiums set by the corporation at the lowest level consistent with carrying out its obligations.⁶

Under ERISA, the termination of a single-employer defined-benefit plan results in an insurance claim with the single-employer program if the plan has insufficient assets to pay all benefits accrued under the plan up to the date of plan termination. PBGC may pay only a portion of the claim because ERISA places limits on the PBGC benefit guarantee. For example, PBGC generally does not guarantee annual benefits above a certain amount, currently about \$44,000 per participant at age 65.8 Additionally, benefit increases in the 5 years immediately preceding plan termination are not fully guaranteed, though PBGC will pay a portion of these increases.9 The guarantee is limited to certain benefits, including so-called shutdown benefits—significant subsidized early retirement benefits—that are triggered by layoffs or plant closings that occur before plan termination. The guarantee does not generally include supplemental benefits, such as the temporary benefits that some plans pay to participants from the time they retire until they are eligible for Social Security benefits.

Following enactment of ERISA, however, concerns were raised about the potential losses that PBGC might face from the termination of underfunded plans. To protect PBGC, ERISA was amended in 1986 to require that plan sponsors meet certain additional conditions before terminating an underfunded plan. For example, sponsors could voluntarily

⁶See section 4002(a) of P.L. 93-406, Sept. 2, 1974.

⁷The termination of a fully funded defined-benefit pension plan is termed a standard termination. Plan sponsors may terminate fully funded plans by purchasing a group annuity contract from an insurance company under which the insurance company agrees to pay all accrued benefits or by paying lump-sum benefits to participants if permissible. Terminating an underfunded plan is termed a distress termination if the plan sponsor requests the termination or an involuntary termination if PBGC initiates the termination. PBGC may institute proceedings to terminate a plan if, among other things, the plan will be unable to pay benefits when due or the possible long-run loss to PBGC with respect to the plan may reasonably be expected to increase unreasonably if the plan is not terminated. See 29 U.S.C. 1342(a).

⁸The amount guaranteed by PBGC is reduced for participants under age 65.

⁹The guaranteed amount of the benefit increase is calculated by multiplying the number of years the benefit increase has been in effect, not to exceed 5 years, by the greater of (1) 20 percent of the monthly benefit increase calculated in accordance with PBGC regulations or (2) \$20 per month. See 29 C.F.R. 4022.25(b).

terminate their underfunded plans only if they were bankrupt or generally unable to pay their debts without the termination. Key amendments to ERISA affecting the single-employer program are listed in appendix II.

Concerns about PBGC finances also resulted in efforts to strengthen the minimum funding rules incorporated by ERISA in the Internal Revenue Code (IRC). In 1987, for example, the IRC was amended to require that plan sponsors calculate each plan's current liability, 10 and make additional contributions to the plan if it is underfunded to the extent defined in the law. 11 As discussed in a report we issued earlier this year, 12 concerns that the 30-year Treasury bond rate no longer resulted in reasonable current

¹⁰Under the IRC, current liability means all liabilities to employees and their beneficiaries under the plan. See 26 U.S.C. 412(1)(7)(A). In calculating current liabilities, the IRC requires plans to use an interest rate from within a permissible range of rates. See 26 U.S.C. 412(b)(5)(B). In 1987, the permissible range was not more than 10 percent above, and not more than 10 percent below, the weighted average of the rates of interest on 30-year Treasury bond securities during the 4-year period ending on the last day before the beginning of the plan year. The top of the permissible range was gradually reduced by 1 percent per year beginning with the 1995 plan year to not more than 5 percent above the weighted average rate effective for plan years beginning in 1999. The top of the permissible range was increased to 20 percent above the weighted average rate for 2002 and 2003. The weighted average rate is calculated as the average yield over 48 months with rates for the most recent 12 months weighted by 4, the second most recent 12 months weighted by 3, the third most recent 12 months weighted by 2, and the fourth weighted by 1.

¹¹Under the additional funding requirement rule, a single-employer plan sponsored by an employer with more than 100 employees in defined-benefit plans is subject to a deficit reduction contribution for a plan year if the value of plan assets is less than 90 percent of its current liability. However, a plan is not subject to the deficit reduction contribution if the value of plan assets (1) is at least 80 percent of current liability and (2) was at least 90 percent of current liability for each of the 2 immediately preceding years or each of the second and third immediately preceding years. To determine whether the additional funding rule applies to a plan, the IRC requires sponsors to calculate current liability using the highest interest rate allowable for the plan year. See 26 U.S.C. 412(1)(9)(C).

¹²U.S. General Accounting Office, *Private Pensions: Process Needed to Monitor the Mandated Interest Rate for Pension Calculations*, GAO-03-313 (Washington, D.C.: Feb. 27, 2003).

liability calculations has led both the Congress and the administration to propose alternative rates for these calculations. $^{\rm 13}$

Despite the 1987 amendments to ERISA, concerns about PBGC's financial condition persisted. In 1990, as part of our effort to call attention to highrisk areas in the federal government, we noted that weaknesses in the single-employer insurance program's financial condition threatened PBGC's long-term viability. 14 We stated that minimum funding rules still did not ensure that plan sponsors would contribute enough for terminating plans to have sufficient assets to cover all promised benefits. In 1992, we also reported that PBGC had weaknesses in its internal controls and financial systems that placed the entire agency, and not just the singleemployer program, at risk.¹⁵ Three years later, we reported that legislation enacted in 1994 had strengthened PBGC's program weaknesses and that we believed improvements had been significant enough for us to remove the agency's high-risk designation. 16 Since that time, we have continued to monitor PBGC's financial condition and internal controls. For example, in 1998, we reported that adverse economic conditions could threaten PBGC's financial condition despite recent improvements;¹⁷ in 2000, we reported that contracting weaknesses at PBGC, if uncorrected, could

¹³In October 2003, the House passed the *Pension Funding Equity Act of Act of 2003* (H.R. 3108), which for plan years beginning in 2004 and 2005 would temporarily change the permissible range and interest rate for current liability calculations to not above and not more than 10 percent below, the weighted average of a rate based on one or more indices of conservatively invested long-term corporate bonds. In July of 2003, the Department of the Treasury unveiled *The Administration Proposal to Improve the Accuracy and Transparency of Pension Information*. Its stated purpose is to improve the accuracy of the pension liability discount rate, increase the transparency of pension plan information, and strengthen safeguards against pension underfunding. See appendix III.

¹⁴Letter to the Chairman, Senate Committee on Governmental Affairs and House Committee on Government Operations, GAO/OCG-90-1, Jan. 23, 1990. GAO's high-risk program has increasingly focused on those major programs and operations that need urgent attention and transformation to ensure that our national government functions in the most economical, efficient, and effective manner. Agencies or programs receiving a "high risk" designation receive greater attention from GAO and are assessed in regular reports, which generally coincide with the start of each new Congress.

¹⁵U.S. General Accounting Office, *High-Risk Series: Pension Benefit Guaranty Corporation*, GAO/HR-93-5 (Washington, D.C.: Dec. 1992).

¹⁶U.S. General Accounting Office, *High-Risk Series: An Overview*, GAO/HR-95-1 (Washington, D.C.: Feb. 1995).

¹⁷U.S. General Accounting Office, Pension Benefit Guaranty Corporation: Financial Condition Improving but Long-Term Risks Remain, GAO/HEHS-99-5 (Washington, D.C.: Oct. 16, 1998).

result in PBGC paying too much for required services;¹⁸ and this year, we reported that weaknesses in the PBGC budgeting process limited its control over administrative expenses.¹⁹

In 1997, we reported that the cash-based federal budget, which focuses on annual cash flows, does not adequately reflect the cost or the economic impact of federal insurance programs, including the single-employer pension insurance program.²⁰ This is true because, generally, cost is only recognized in the budget when claims are paid rather than when the commitment is made. The cost of pension insurance is further obscured in the budget because while its annual net cash flows reduce the budget deficit, PBGC's growing long-term commitment to pay pension benefits has no effect on the deficit. For example, the liabilities from terminated underfunded pension plans taken over by PBGC are not recognized in the budget. We concluded that the use of accrual concepts in the budget for PBGC and other insurance programs has the potential to better inform budget choices. We also stated, however, that agencies, such as PBGC, might need to develop and test methodologies that would enable them to generate reasonable and unbiased cost estimates of the risk assumed by the government, which are critical to the successful implementation of accrual-based budgeting for insurance programs.²¹ As such, as a first step toward developing an accrual-based budget, we recommended that the Office of Managemeth and Budget (OMB) encourage agencies to develop methodologies and provide cost information on a risk-assumed basis in the budget document along side the cash-based budget information it currently provides. OMB agreed with our conclusions and noted that they would like to pursue such improvements but was not doing so because it did not have the expertise that would be required.

¹⁸U.S. General Accounting Office, *Pension Benefit Guaranty Corporation: Contracting Management Needs Improvement*, GAO/HEHS-00-130 (Washington, D.C.: Sept. 18, 2000).

¹⁹U.S. General Accounting Office, Pension Benefit Guaranty Corporation: Statutory Limitation on Administrative Expenses Does Not Provide Meaningful Control, GAO-03-301 (Washington, D.C.: Feb. 28, 2003).

²⁰U.S. General Accounting Office, *Budget Issues: Budgeting for Federal Insurance Programs*, GAO/AIMD-97-16 (Washington D.C.: Sept. 30, 1997).

²¹In most cases, the risk-assumed approach would be analogous to a premium rate-setting process in that it looks at the long-term expected cost of an insurance commitment at the time the insurance commitment is extended. The risk assumed by the government is essentially that portion of a full risk-based premium not charged to the insured.

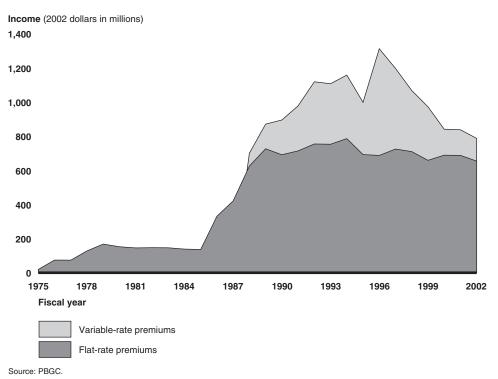
PBGC receives no direct federal tax dollars to support the single-employer pension insurance program. The program receives the assets of terminated underfunded plans and any of the sponsor's assets that PBGC recovers during bankruptcy proceedings.²² PBGC finances the unfunded liabilities of terminated plans with (1) premiums paid by plan sponsors and (2) income earned from the investment of program assets.

Initially, plan sponsors paid only a flat-rate premium of \$1 per participant per year; however, the flat rate has been increased over the years and is currently \$19 per participant per year. To provide an incentive for sponsors to better fund their plans, a variable-rate premium was added in 1987. The variable-rate premium, which started at \$6 for each \$1,000 of unfunded vested benefits, was initially capped at \$34 per participant. The variable rate was increased to \$9 for each \$1,000 of unfunded vested benefits starting in 1991, and the cap on variable-rate premiums was removed starting in 1996. Figure 1 shows that, after increasing sharply in the 1980s, flat-rate premium income declined from \$753 million in 1993 to \$654 million in 2002, in constant 2002 dollars. Income from the variable-rate premium fluctuated widely over that period.

²²According to PBGC officials, PBGC files a claim for all unfunded benefits in bankruptcy proceedings. However, PBGC generally recovers only a small portion of the total unfunded benefit amount in bankruptcy proceedings, and the recovered amount is split between PBGC (for unfunded guaranteed benefits) and participants (for unfunded nonguaranteed benefits).

 $^{^{23}\}mbox{In}$ 2002 dollars, flat-rate premium income rose from \$605 million in 1993 to \$654 million in 2002.

Figure 1: Flat- and Variable-Rate Premium Income for the Single-Employer Pension Insurance Program, Fiscal Years 1975-2002



Note: PBGC follows accrual basis accounting, and as a result, included in the fiscal year 2002 statement an estimate of variable-rate premium income for the period covering January 1 through September 30, 2002, for plans whose filings were not received by September 30, 2002. We adjusted PBGC data using the Consumer Price Index for All Urban Consumers: All Items.

The slight decline in flat-rate premium revenue over the last decade, in real dollars, indicates that the increase in insured participants has not been sufficient to offset the effects of inflation over the period. Essentially, while the number of participants has grown since 1980, growth has been sluggish. Additionally, after increasing during the early 1980s, the number of insured single-employer plans has decreased dramatically since 1986. (See fig. 2.)

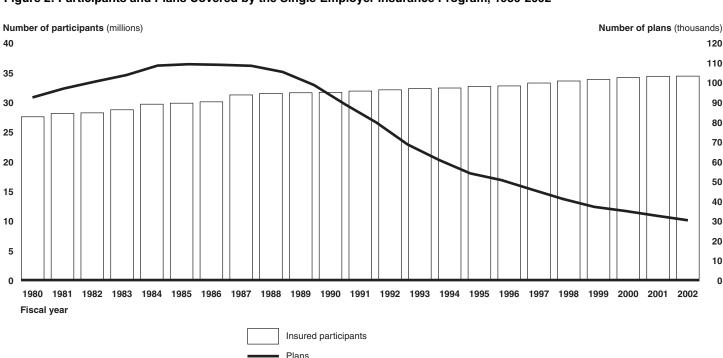


Figure 2: Participants and Plans Covered by the Single-Employer Insurance Program, 1980-2002

Source: PBGC.

The decline in variable-rate premiums in 2002 may be due to a number of factors. For example, all else equal, an increase in the rate used to determine the present value of benefits reduces the degree to which reports indicate plans are underfunded, which reduces variable-rate premium payments. The Job Creation and Worker Assistance Act of 2002 increased the statutory interest rate for variable-rate premium calculations from 85 percent to 100 percent of the interest rate on 30-year U.S. Treasury securities for plan years beginning after December 31, 2001, and before January 1, 2004. ²⁴

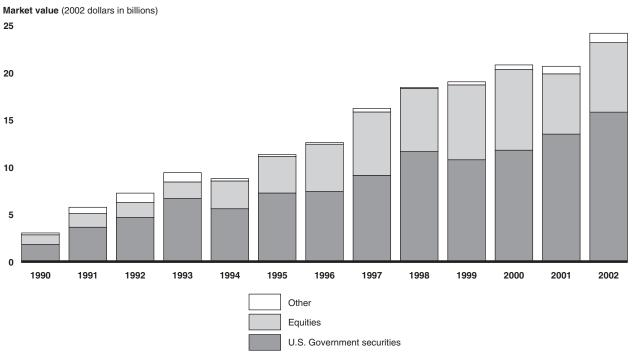
Investment income is also a large source of funds for the single-employer insurance program. The law requires PBGC to invest a portion of the funds generated by flat-rate premiums in obligations issued or guaranteed by the United States, but gives PBGC greater flexibility in the investment of other

²⁴See section 405, P.L. 107-147, Mar. 9, 2002.

assets.²⁵ For example, PBGC may invest funds recovered from terminated plans and plan sponsors in equities, real estate, or other securities and funds from variable-rate premiums in government or private fixed-income securities. According to PBGC, however, by policy, it invests all premium income in Treasury securities. As a result of the law and investment policies, the majority of the single-employer program's assets are invested in U.S. government securities. (See fig. 3.)

²⁵PBGC accounts for single-employer program assets in separate trust and revolving funds. PBGC accounts for the assets of terminated plans and plan sponsors in a trust fund, which, according to PBGC, may be invested in equities, real estate, or other securities. PBGC accounts for single-employer program premiums in two revolving funds. One revolving fund is used for all variable-rate premiums, and that portion of the flat-rate premium attributable to the flat-rate in excess of \$8.50. The law states that PBGC may invest this revolving fund in such obligations as it considers appropriate. See 29 U.S.C. 1305(f). The second revolving fund is used for the remaining flat-rate premiums, and the law restricts the investment of this revolving fund to obligations issued or guaranteed by the United States. See 29 U.S.C. 1305(b)(3).

Figure 3: Market Value of Single-Employer Program Assets in Revolving and Trust Funds at Year End, Fiscal Years 1990-2002

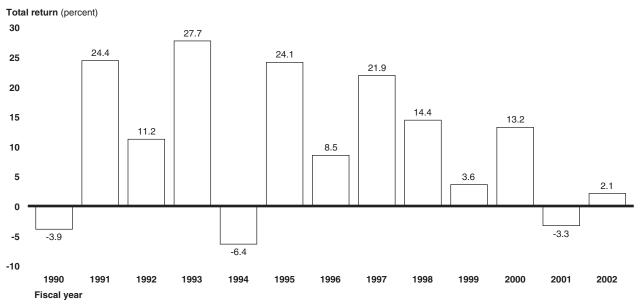


Source: PBGC annual reports.

Note: Other includes fixed-maturity securities, other than U.S. government securities, such as corporate bonds. In 2002, fixed-maturity securities, other than U.S. government securities, totaled \$946 million. We adjusted PBGC data using the Consumer Price Index for All Urban Consumers: All Itans

Since 1990, except for 3 years, PBGC has achieved a positive return on the investments of single-employer program assets. (See fig 4.) According to PBGC, over the last 10 years, the total return on these investments has averaged about 10 percent.

Figure 4: Total Return on the Investment of Single-Employer Program Assets, Fiscal Years 1990-2002



Source: PBGC annual reports.

For the most part, liabilities of the single-employer pension insurance program are comprised of the present value of insured participant benefits. PBGC calculates present values using interest rate factors that, along with a specified mortality table, reflect annuity prices, net of administrative expenses, obtained from surveys of insurance companies conducted by the American Council of Life Insurers. ²⁶ In addition to the estimated total liabilities of underfunded plans that have actually terminated, PBGC includes in program liabilities the estimated unfunded liabilities of underfunded plans that it believes will probably terminate in the near future. ²⁷ PBGC may classify an underfunded plan as a probable termination when, among other things, the plan's sponsor is in liquidation under federal or state bankruptcy laws.

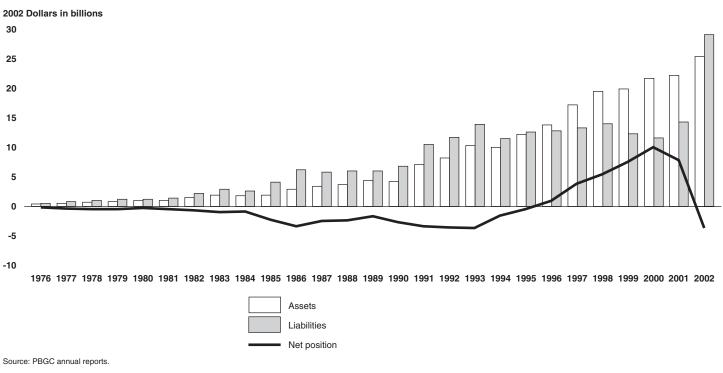
²⁶In 2002, PBGC used an interest rate factor of 5.70 percent for benefit payments through 2027 and a factor of 4.75 percent for benefit payments in the remaining years.

²⁷Under Statement of Financial Accounting Standard Number 5, loss contingencies are classified as probable if the future event or events are likely to occur.

The single-employer program has had an accumulated deficit—that is, program assets have been less than the present value of benefits and other liabilities—for much of its existence. (See fig. 5.) In fiscal year 1996, the program had its first accumulated surplus, and by fiscal year 2000, the accumulated surplus had increased to almost \$10 billion, in 2002 dollars. However, the program's finances reversed direction in 2001, and at the end of fiscal year 2002, its accumulated deficit was about \$3.6 billion. PBGC estimated that this deficit had grown to \$8.8 billion by August 31, 2003. Despite this large deficit, according to a PBGC analysis, the single-employer program was estimated to have enough assets to pay benefits through 2019, given the program's conditions and PBGC assumptions as of the end of fiscal year 2002. Losses since that time may have shortened the period over which the program will be able to cover promised benefits.

²⁸The estimate assumes: (1) a rate of return on all PBGC assets of 5.8 percent and a discount rate on future benefits of 5.67 percent; (2) no premium income and no future claims beyond all plans with terminations that were deemed probable as of September 30, 2002; (3) administrative expenses of \$225 million in fiscal year 2003, \$229 million per year for fiscal years 2004-14, and \$0 thereafter; (4) mid-year termination for probables; and (5) that PBGC does not assume control of probable assets and future benefits until the date of plan termination.

Figure 5: Assets, Liabilities, and Net Position of the Single-Employer Pension Insurance Program, Fiscal Years 1976-2002



Note: Amounts for 1986 do not include plans subsequently returned to a reorganized LTV Corporation. We adjusted PBGC data using the Consumer Price Index for All Urban Consumers: All

Termination of Severely Underfunded Plans Was Primary Factor in Financial Decline of Single-Employer Program The financial condition of the single-employer pension insurance program returned to an accumulated deficit in 2002 largely due to the termination, or expected termination, of several severely underfunded pension plans. In 1992, we reported that many factors contributed to the degree plans were underfunded at termination, including the payment at termination of additional benefits, such as subsidized early retirement benefits, which have been promised to plan participants if plants or companies ceased operations. These factors likely contributed to the degree that plans terminated in 2002 were underfunded. Factors that increased the severity of the plans' unfunded liability in 2002 were the recent sharp decline in the

Items.

²⁹U.S. General Accounting Office, *Pension Plans: Hidden Liabilities Increase Claims Against Government Insurance Programs*, GAO/HRD-93-7(Washington, D.C.: Dec. 30, 1992).

stock market and a general decline in interest rates. The current minimum funding rules and variable-rate premiums were not effective at preventing those plans from being severely underfunded at termination.

PBGC Assumed Responsibility for Several Severely Underfunded Plans in 2002

Total estimated losses in the single-employer program reported in PBGC annual reports increased from \$705 million in fiscal year 2001 to \$9.3 billion in fiscal year 2002. In addition to \$3.0 billion in losses from the unfunded liabilities of terminated plans, the \$9.3 billion included \$6.3 billion in losses from the unfunded liabilities of plans that were expected to terminate in the near future. Nearly all of the terminations considered probable at the end of fiscal year 2002 have already occurred. For example, in December 2002, PBGC involuntarily terminated an underfunded Bethlehem Steel Corporation pension plan, which resulted in the single-employer program assuming responsibility for about \$7.2 billion in PBGC-guaranteed liabilities, about \$3.7 billion of which was not funded at termination.

Much of the program's losses resulted from the termination of underfunded plans sponsored by failing steel companies. PBGC estimates that in 2002, underfunded steel company pension plans accounted for 80 percent of the \$9.3 billion in program losses for the year. The three largest losses in the single-employer program's history resulted from the termination of underfunded plans sponsored by failing steel companies: Bethlehem Steel, LTV Steel, and National Steel. All three plans were either completed terminations or listed as probable terminations for 2002. Giant vertically integrated steel companies, such as Bethlehem Steel, have faced extreme economic difficulty for decades, and efforts to salvage their defined-benefit plans have largely proved unsuccessful. According to PBGC's executive director, underfunded steel company pension plans have accounted for 58 percent of PBGC single-employer losses since 1975.

Plan Unfunded Liabilities Were Increased by Stock Market and Interest Rate Declines

The termination of underfunded plans in 2002 occurred after a sharp decline in the stock market had reduced plan asset values and a general decline in interest rates had increased plan liability values, and the sponsors did not make the contributions necessary to adequately fund the plans before they were terminated. The combined effect of these factors was a sharp increase in the unfunded liabilities of the terminating plans. According to annual reports (Annual Return/Report of Employee Benefit Plan, Form 5500) submitted by Bethlehem Steel Corporation, for example, in the 7 years from 1992 to 1999, the Bethlehem Steel pension plan went from 86 percent funded to 97 percent funded. (See fig. 6.) From 1999 to

plan termination in December 2002, however, plan funding fell to 45 percent as assets decreased and liabilities increased, and sponsor contributions were not sufficient to offset the changes.

Dollars in billions Percent 8.0 120 7.0 100 6.0 80 5.0 4.0 60 3.0 40 2.0 20 1.0 0 1992 1993 1994 1995 1996 1997 1998 1999 2000 2001 2002 Assets Liabilities Funded percentage

Figure 6: Assets, Liabilities, and Funded Status of the Bethlehem Steel Corporation Pension Plan, 1992-2002

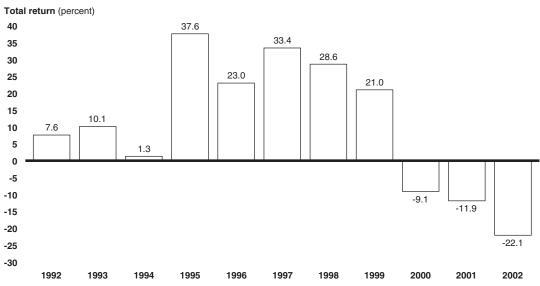
Source: Annual Form 5500 reports and PBGC.

Note: Assets and liabilities for 1992 through 2001 are as of the beginning of the plan year. During that period, the interest rate used by Bethlehem Steel to value current liabilities decreased from 9.26 percent to 6.21 percent. Assets and liabilities for 2002 are PBGC estimates at termination in December 2002. Termination liabilities were valued using a rate of 5 percent.

A decline in the stock market, which began in 2000, was a major cause of the decline in plan asset values, and the associated increase in the degree that plans were underfunded at termination. For example, while total returns for stocks in the Standard and Poor's 500 index (S&P 500) exceeded 20 percent for each year from 1995 through 1999, they were negative starting in 2000, with negative returns reaching 22.1 percent in 2002. (See fig. 7.) Surveys of plan investments by Greenwich Associates

indicated that defined-benefit plans in general had about 62.8 percent of their assets invested in U.S. and international stocks in 1999.³⁰

Figure 7: Total Return on Stocks in the S&P 500 Index, Calendar Years 1992-2002



Source: Standard and Poor's.

A stock market decline as severe as the one experienced from 2000 through 2002 can have a devastating effect on the funding of plans that had invested heavily in stocks. For example, according to a survey, the Bethlehem Steel defined-benefit plan had about 73 percent of its assets (about \$4.3 billion of \$6.1 billion) invested in domestic and foreign stocks on September 30, 2000. One year later, assets had decreased \$1.5 billion, or 25 percent, and when the plan was terminated in December 2002, its assets had been reduced another 23 percent to about \$3.5 billion—far less than needed to finance an estimated \$7.2 billion in PBGC-guaranteed liabilities. Over that same general period, stocks in the S&P 500 had a negative return of 38 percent.

 $^{^{30}2002~\}mathrm{U.S.}$ Investment Management Study, Greenwich Associates, Greenwich, Conn.

³¹Pensions & Investments, vol. 29, Issue 2 (Chicago: Jan. 22, 2001).

³²According to the survey, the Bethlehem Steel Corporation pension plan made benefit payments of \$587 million between Sept. 30, 2000, and Sept. 30, 2001. Pensions and Investments, www.pionline.com/pension/pension.cfm (downloaded on June 13, 2003).

In addition to the possible effect of the stock market's decline, a drop in interest rates likely had a negative effect on plan funding levels by increasing plan termination costs. Lower interest rates increase plan termination liabilities by increasing the present value of future benefit payments, which in turn increases the purchase price of group annuity contracts used to terminate defined-benefit pension plans. For example, a PBGC analysis indicates that a drop in interest rates of 1 percentage point, from 6 percent to 5 percent, increased the termination liabilities of the Bethlehem Steel pension plan by about 9 percent, which indicates the cost of terminating the plan through the purchase of a group annuity contract would also have increased. For the stock of the property of the plan through the purchase of a group annuity contract would also have increased.

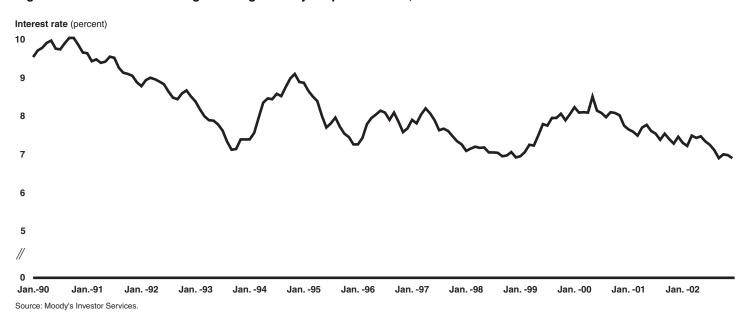
Relevant interest rates may have declined 3 percentage points or more since 1990.³⁵ For example, interest rates on long-term high-quality corporate bonds approached 10 percent at the start of the 1990s, but were below 7 percent at the end of 2002. (See fig. 8.)

³³Present value calculations reflect the time value of money: A dollar in the future is worth less than a dollar today because the dollar today can be invested and earn interest. The calculation requires an assumption about the interest rate, which reflects how much could be earned from investing today's dollars. Assuming a lower interest rate increases the present value of future payments.

³⁴The magnitude of an increase or decrease in plan liabilities associated with a given change in discount rates would depend on the demographic and other characteristics of each plan.

³⁵To terminate a defined-benefit pension plan without submitting a claim to PBGC, the plan sponsor determines the benefits that have been earned by each participant up to the time of plan termination and purchases a single-premium group annuity contract from an insurance company, under which the insurance company guarantees to pay the accrued benefits when they are due. Interest rates on long-term, high-quality fixed-income securities are an important factor in pricing group annuity contracts because insurance companies tend to invest premiums in such securities to finance annuity payments. Other factors that would have affected group annuity prices include changes in insurance company assumptions about mortality rates and administrative costs.

Figure 8: Interest Rates on Long-Term High-Quality Corporate Bonds, 1990-2002



Minimum Funding Rules and Variable-Rate Premiums Did Not Prevent Plans from Being Severely Underfunded IRC minimum funding rules and ERISA variable rate premiums, which are designed to ensure plan sponsors adequately fund their plans, did not have the desired effect for the terminated plans that were added to the single-employer program in 2002. The amount of contributions required under IRC minimum funding rules is generally the amount needed to fund benefits earned during that year plus that year's portion of other liabilities that are amortized over a period of years. Also, the rules require the sponsor to make an additional contribution if the plan is underfunded to the extent defined in the law. However, plan funding is measured using current liabilities, which a PBGC analysis indicates have been typically less than termination liabilities. Additionally, plans can earn funding credits, which can be used to offset minimum funding contributions in later years, by contributing more than required according to minimum funding rules. Therefore, sponsors of underfunded plans may avoid or

³⁶Minimum funding rules permit certain plan liabilities, such as past service liabilities, to be amortized over specified time periods. See 26 U.S.C. 412(b)(2)(B). Past service liabilities occur when benefits are granted for service before the plan was set up or when benefit increases after the set up date are made retroactive.

³⁷For the analysis, PBGC used termination liabilities reported to it under 29 C.F.R. sec 4010.

reduce minimum funding contributions to the extent their plan has a credit balance in the account, referred to as the funding standard account, used by plans to track minimum funding contributions.³⁸

While minimum funding rules may encourage sponsors to better fund their plans, the rules require sponsors to assess plan funding using current liabilities, which a PBGC analysis indicates have been typically less than termination liabilities. Current and termination liabilities differ because the assumptions used to calculate them differ. For example, some plan participants may retire earlier if a plan is terminated than they would if the plan continues operations, and lowering the assumed retirement age generally increases plan liabilities, especially if early retirement benefits are subsidized. With respect to two of the terminated underfunded pension plans that we examine, for example, a PBGC analysis indicates:

- The retirement age assumption for the Anchor Glass pension plan on an ongoing plan basis was 65 for separated vested participants. However, the retirement age assumption appropriate for those participants on a termination basis was 58—a decrease of 7 years. According to PBGC, changing retirement age assumptions for all participants, including separated vested participants, resulted in a net increase in plan liabilities of about 4.6 percent.
- The retirement age assumption for the Bethlehem Steel pension plan on an ongoing plan basis was 62 for those active participants eligible for unreduced benefits after 30 years of service. On the other hand, the retirement age assumption for them on a plan termination basis was 55—the earliest retirement age. According to PBGC, decreasing the assumed retirement age from 62 to 55 approximately doubled the liability for those participants.

As shown in appendix IV, changes in the interest rates used to calculate termination and current liabilities also play a role in determining to what extent termination liabilities differ from current liabilities.

Other aspects of minimum funding rules may limit their ability to affect the funding of certain plans as their sponsors approach bankruptcy. According to its annual reports, for example, Bethlehem Steel contributed about \$3.0 billion to its pension plan for plan years 1986 through 1996. According to the reports, the plan had a credit balance of over \$800 million at the end

³⁸See 26 U.S.C. 412(b).

of plan year 1996. Starting in 1997, Bethlehem Steel reduced its contributions to the plan and, according to annual reports, contributed only about \$71.3 million for plan years 1997 through 2001. The plan's 2001 actuarial report indicates that Bethlehem Steel's minimum required contribution for the plan year ending December 31, 2001, would have been \$270 million in the absence of a credit balance; however, the opening credit balance in the plan's funding standard account as of January 1, 2001, was \$711 million. Therefore, Bethlehem Steel was not required to make any cash contributions during the year.

Other IRC funding rules may have prevented some sponsors from making contributions to plans that in 2002 were terminated at a loss to the single-employer program. For example, on January 1, 2000, the Polaroid pension plan's assets were about \$1.3 billion compared to accrued liabilities of about \$1.1 billion—the plan was more than 100 percent funded. The plan's actuarial report for that year indicates that the plan sponsor was precluded by the IRC funding rules from making a tax-deductible contribution to the plan.³⁹ In July 2002, PBGC terminated the Polaroid pension plan, and the single-employer program assumed responsibility for \$321.8 million in unfunded PBGC-guaranteed liabilities for the plan. The plan was about 67 percent funded, with assets of about \$657 million to pay estimated PBGC-guaranteed liabilities of about \$979 million.

Another ERISA provision, concerning the payment of variable-rate premiums, is also designed to encourage employers to better fund their plans. As with minimum funding rules, the variable-rate premium did not provide sufficient incentives for the sponsors of the plans that we reviewed to make the contributions necessary to adequately fund their plans. None of the three underfunded plans that we reviewed, which became losses to the single-employer program in 2002 and 2003, paid a variable-rate premium in the 2001 plan year. Plans are exempt from the variable-rate premium if they are at the full-funding limit in the year preceding the premium payment year, in this case 2000, after applying any contributions and credit balances in the funding standard account. Each of these three plans met this criterion.

³⁹See 26 U.S.C. 404(a)(1) and 26 U.S.C. 412(c)(7). The sponsor might have been able to make a contribution to the plan had it selected a lower interest rate for valuing current liabilities. Polaroid used the highest interest rate permitted by law for its calculations.

PBGC Faces Long-Term Financial Risks from a Potential Imbalance of Assets and Liabilities

Two primary risks threaten the long-term financial viability of the single-employer program. The greater risk concerns the program's liabilities: large losses, due to bankrupt firms with severely underfunded pension plans, could continue or accelerate. This could occur if returns on investment remain poor, interest rates stay low, and economic problems persist. More troubling for liabilities is the possibility that structural weaknesses in industries with large underfunded plans, including those greatly affected by increasing global competition, combined with the general shift toward defined-contribution pension plans, could jeopardize the long-term viability of the defined-benefit system. On the asset side, PBGC also faces the risk that it may not receive sufficient revenue from premium payments and investments to offset the losses experienced by the single-employer program in 2002 or that this program may experience in the future. This could happen if program participation falls or if PBGC earns a return on its assets below the rate it uses to value its liabilities.

Several Factors Affect the Degree to Which Plans Are Underfunded and the Likelihood That Plan Sponsors Will Go Bankrupt

Plan terminations affect the single-employer program's financial condition because PBGC takes responsibility for paying benefits to participants of underfunded terminated plans. Several factors would increase the likelihood that sponsoring firms will go bankrupt, and therefore will need to terminate their pension plans, and the likelihood that those plans will be underfunded at termination. Among these are poor investment returns, low interest rates, and continued weakness in the national economy or specific sectors. Particularly troubling may be structural weaknesses in certain industries with large underfunded defined-benefit plans.

Poor investment returns from a decline in the stock market can affect the funding of pension plans. To the extent that pension plans invest in stocks, the decline in the stock market will increase the chance that plans will be underfunded should they terminate. A Greenwich Associates survey of defined-benefit plan investments indicates that 59.4 percent of plan assets were invested in stocks in 2002. Clearly, the future direction of the stock market is very difficult to forecast. From the end of 1999 through the end of 2002, total cumulative returns in the stock market, as measured by the S&P 500, were negative 37.6 percent. In 2003, the S&P 500 has partially recovered those losses, with total returns (from a lower starting point) of 14.7 percent through the end of September. From January 1975, the beginning of the first year following the passage of ERISA, through

⁴⁰2002 U.S. Investment Management Study, Greenwich Associates, Greenwich, CT.

September 2003, the average annual compounded nominal return on the S&P 500 equaled 13.5 percent.

A decline in asset values can be particularly problematic for plans if interest rates remain low or fall, which raises plan liabilities, all else equal. The highest allowable discount rate for calculating current plan liabilities, based on the 30-year U.S. Treasury bond rate, has been no higher than 7.1 percent since April, 1998, lower than any previous point during the 1990s. Halling interest rates raise the price of group annuities that a terminating plan must purchase to cover its promised benefits and increase the likelihood that a terminating plan will not have sufficient assets to make such a purchase. An increase in liabilities due to falling interest rates also means that companies may be required under the minimum funding rules to increase contributions to their plans. This can create financial strain and increase the chances of the firm going bankrupt, thus increasing the risk that PBGC will have to take over an underfunded plan.

Economic weakness can also lead to greater underfunding of plans and to a greater risk that underfunded plans will terminate. For many firms, slow or declining economic growth causes revenues to decline, which makes contributions to pension plans more difficult. Economic sluggishness also raises the likelihood that firms sponsoring pension plans will go bankrupt. Three of the last five annual increases in bankruptcies coincided with recessions, and the record economic expansion of the 1990s is associated with a substantial decline in bankruptcies. Annual plan terminations resulting in losses to the single-employer program rose from 83 in 1989 to 175 in 1991, and after declining to 65 in 2000, the number reached 93 in 2001.

⁴¹The U.S. Treasury stopped publishing a 30-year Treasury bond rate in February 2002, but the Internal Revenue Service publishes rates for pension calculations based on rates for the last-issued bonds in February 2001. Interest rates to calculate plan liabilities must be within a "permissible range" around a 4-year weighted average of 30-year Treasury bond rates; the permissible range for plan years beginning in 2002 and 2003 was 90 to 120 percent of this 4-year weighted average.

⁴²A potentially offsetting effect of falling interest rates is the possible increased return on fixed-income assets that plans, or PBGC, hold. When interest rates fall, the value of existing fixed-income securities with time left to maturity rises.

⁴³The last three recessions on record in the United States occurred during 1981, 1990-91, and 2001. (See www.bea.gov/bea/dn/gdpchg.xls.)

Weakness in certain industries, particularly the airline and automotive industries, may threaten the viability of the single-employer program. Because PBGC has already absorbed most of the pension plans of steel companies, it is the airline industry, with \$26 billion of total pension underfunding, and the automotive sector, with over \$60 billion in underfunding, that currently represent PBGC's greatest future financial risks. In recent years, profit pressures within the U.S. airline industry have been amplified by severe price competition, recession, terrorism, the war in Iraq, and the outbreak of Severe Acute Respiratory Syndrome (SARS), creating recent bankruptcies and uncertainty for the future financial health of the industry. As one pension expert noted, a potentially exacerbating risk in weak industries is the cumulative effect of bankruptcy: if a critical mass of firms go bankrupt and terminate their underfunded pension plans, others, in order to remain competitive, may also declare bankruptcy to avoid the cost of funding their plans.

Because the financial condition of both firms and their pension plans can eventually affect PBGC's financial condition, PBGC tries to determine how many firms are at risk of terminating their pension plans and the total amount of unfunded vested benefits. According to PBGC's fiscal year 2002 estimates, the agency is at potential risk of taking over \$35 billion in unfunded vested benefits from plans that are sponsored by financially weak companies and could terminate. 44 Almost one-third of these unfunded benefits, about \$11.4 billion, are in the airline industry. Additionally, PBGC estimates that it could become responsible for over \$15 billion in shutdown benefits in PBGC-insured plans.

PBGC uses a model called the Pension Insurance Modeling System (PIMS) to simulate the flow of claims to the single-employer program and to project its potential financial condition over a 10-year period. This model produces a very wide range of possible outcomes for PBGC's future net financial position.⁴⁵

⁴⁴This estimate comprises "reasonably possible" terminations, which include plans sponsored by companies with credit quality below investment grade that may terminate, though likely not by year-end. Plan participants have a nonforfeitable right to vested benefits, as opposed to nonvested benefits, for which participants have not yet completed qualification requirements.

⁴⁵PBGC began using PIMS to project its future financial condition in 1998. Prior to this, PBGC provided low-, medium-, and high-loss forecasts, which were extrapolations from the agency's claims experience and the economic conditions of the previous 2 decades.

Revenue from Premiums and Investments May Not Offset Program's Current Deficit or Possible Future Losses

To be viable in the long term, the single-employer program must receive sufficient income from premiums and investments to offset losses due to terminating underfunded plans. A number of factors could cause the program's revenues to fall short of this goal or decline outright. For example, fixed-rate premiums would decline if the number of participants covered by the program decreases, which may happen if plans leave the system and are not replaced. Additionally, the program's financial condition would deteriorate to the extent investment returns fall below the assumed interest rate used to value liabilities.

Annual PBGC income from premiums and investments averaged \$1.3 billion from 1976 to 2002, in 2002 dollars, and \$2 billion since 1988, when variable-rate premiums were introduced. Since 1988, investment income has on average equaled premium income, but has varied more than premium income, including 3 years in which investment income fell below zero. (See fig. 9.)

Figure 9: PBGC Premium and Investment Income, 1976-2002

Income (2002 dollars in millions)
3.5
3.0
2.5
2.0
1.5
1.0
0.5
0
1976 1977 1978 1979 1980 1981 1982 1983 1984 1985 1986 1987 1988 1989 1990 1991 1992 1993 1994 1995 1996 1997 1998 1999 2000 2001 2002

Premium income
Investment income
Source: PBGC annual financial reports.

Note: We adjusted PBGC data using the Consumer Price Index for All Urban Consumers: All Items.

Premium revenue for PBGC would likely decline if the total number of plans and participants terminating their defined-benefit plans exceeded the new plans and participants joining the system. This decline in participation would mean a decline in PBGC's flat-rate premiums. If more plans become underfunded, this could possibly raise the revenue PBGC receives from variable-rate premiums, but would also be likely to raise the overall risk of plans terminating with unfunded liabilities. Premium income, in 2002 dollars, has fallen every year since 1996, even though the Congress lifted the cap on variable-rate premiums in that year.

The decline in the number of plans PBGC insures may cast doubt on its ability to increase premium income in the future. The number of PBGC-insured plans has decreased steadily from approximately 110,000 in 1987 to around 30,000 in 2002. 46 While the number of total participants in

⁴⁶In contrast, defined-contribution plans have grown significantly over a similar period—from 462,000 plans in 1985 to 674,000 plans in 1998.

PBGC-insured single-employer plans has grown approximately 25 percent since 1980, the percentage of participants who are active workers has declined from 78 percent in 1980 to 53 percent in 2000. Manufacturing, a sector with virtually no job growth in the last half century, accounted for almost half of PBGC's single-employer program participants in 2001, suggesting that the program needs to rely on other sectors for any growth in premium income. (See fig 10.) In addition, a growing percentage of plans have recently become hybrid plans, such as cash-balance plans, that incorporate characteristics of both defined-contribution and definedbenefit plans. Hybrid plans are more likely than traditional defined-benefit plans to offer participants the option of taking benefits as a lump-sum distribution. If the proliferation of hybrid plans increases the number of participants leaving the program by taking lump sums instead of retirement annuities, over time this would reduce the number of plan participants, thus potentially reducing PBGC's flat-rate premium revenue. 47 Unless something reverses these trends, PBGC may have a shrinking plan and participant base to support the program in the future and that base may be concentrated in certain, potentially more vulnerable industries.

⁴⁷If a plan sponsor purchases an annuity for a retiree from an insurance company to pay benefits, this would also remove the retiree from the participant pool, which would have the same effect on flat-rate premiums.

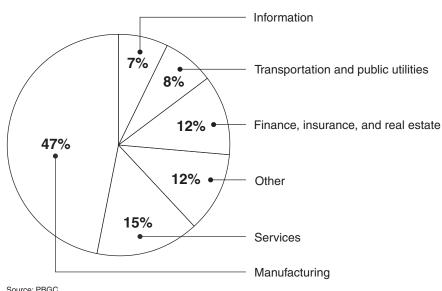


Figure 10: Distribution of PBGC-Insured Participants by Industry, 2001

Note: Percentages do not sum to 100 due to rounding.

Even more problematic than the possibility of falling premium income may be that PBGC's premium structure does not reflect many of the risks that affect the probability that a plan will terminate and impose a loss on PBGC. While PBGC charges plan sponsors a variable-rate premium based on the plan's level of underfunding, premiums do not consider other relevant risk factors, such as the economic strength of the sponsor, plan asset investment strategies, the plan's benefit structure, or the plans demographic profile. Because these affect the risk of PBGC having to take over an underfunded pension plan, it is possible that PBGC's premiums will not adequately and equitably protect the agency against future losses. The recent terminations of Bethlehem Steel, Anchor Glass, and Polaroid, plans that paid no variable-rate premiums shortly before terminating with large underfunded balances, lend some evidence to this possibility. Sponsors also pay flat-rate premiums in addition to variable-rate premiums, but these reflect only the number of plan participants and not other risk factors that affect PBGC's potential exposure to losses. Fullfunding limitations may exacerbate the risk of underfunded terminations by preventing firms from contributing to their plans during strong economic times when asset values are high and firms are in the best financial position to make contributions.

It may also be difficult for PBGC to diversify its pool of insured plans among strong and weak sponsors and plans. In addition to facing firmspecific risk that an individual underfunded plan may terminate, PBGC faces market risk that a poor economy may lead to widespread underfunded terminations during the same period, which potentially could cause very large losses for PBGC. Similarly, PBGC may face risk from insuring plans concentrated in vulnerable industries that may suffer bankruptcies over a short time period, as has happened recently in the steel and airline industries. One study estimates that the overall premiums collected by PBGC amount to about 50 percent of what a private insurer would charge because its premiums do not account for this market risk.⁴⁸

The net financial position of the single-employer program also depends heavily on the long-term rate of return that PBGC achieves from the investment of the program's assets. All else equal, PBGC's net financial condition could improve if its total net return on invested assets exceeded the discount rate it used to value its liabilities. 49 For example, between 1993 and 2000 the financial position of the single-employer program benefited from higher rates of return on its invested assets and its financial condition improved. However, if the rate of return on assets falls below the discount rate, PBGC's finances would worsen, all else equal. As of September 30, 2002, PBGC had approximately 65 percent of its singleemployer program investments in U.S. government securities and approximately 30 percent in equities. The high percentage of assets invested in Treasury securities, which typically earn low yields because they are considered to be relatively "risk-free" assets, may limit the total return on PBGC's portfolio.⁵⁰ Additionally, PBGC bases its discount rate on surveys of insurance company group annuity prices, and because PBGC invests differently than do insurance companies, we might expect some divergence between the discount rate and PBGC's rate of return on assets. PBGC's return on total invested funds was 2.1 percent for the year ending September 30, 2002, and 5.8 percent for the 5-year period ending on that

⁴⁸Boyce, Steven, and Richard A. Ippolito, "The Cost of Pension Insurance," *The Journal of Risk and Insurance* (2002) vol. 69, No.2, p. 121-170.

⁴⁹PBGC's investment income needs to cover the increase in the present value of future benefits from existing claims. Investment income above this level would improve PBGC's net financial condition, all else equal. Conversely, investment income below the present value of future claims will increase PBGC's deficit, all else equal.

⁵⁰The return on fixed-income assets sold before maturity may also be affected by capital gains (or losses). The price of a bond moves in the opposite direction as interest rates, and so if interest rates fall, bondholders may reap capital gains.

date. For fiscal year 2002, PBGC used an annual discount rate of 5.70 percent to determine the present value of future benefit payments through 2027 and a rate of 4.75 percent for payments made in the remaining years.

The magnitude and uncertainty of these long-term financial risks pose particular challenges for the PBGC's single-employer insurance program and potentially for the federal budget. In 1990, we began a special effort to review and report on the federal program areas we considered high risk because they were especially vulnerable to waste, fraud, abuse, and mismanagement. In the past, we considered PBGC to be on our high-risk list because of concerns about the program's viability and about management deficiencies that hindered that agency's ability to effectively assess and monitor its financial condition. The current challenges to PBGC's single-employer insurance program concern immediate as well as long-term financial difficulties, which are more structural weaknesses rather than operational or internal control deficiencies. Nevertheless, because of serious risks to the program's viability, we have placed the PBGC single-employer insurance program on our high-risk list.

Several Reforms Might Reduce the Risks to the Program's Financial Viability

Several types of reforms might be considered to reduce the risks to the single-employer program's long-term financial viability. These reforms could be made to

- strengthen funding rules applicable to poorly funded plans;
- modify program guarantees;
- restructure premiums; and
- improve the availability of information about plan investments, termination funding status, and program guarantees.

Several variations exist within these options.

Strengthening Plan Funding Rules Might Reduce Program Risks

Funding rules could be strengthened to increase minimum contributions to underfunded plans and to allow additional contributions to fully funded plans. This approach would improve plan funding over time, while limiting the losses PBGC would incur when a plan is terminated. However, even if funding rules were to be strengthened immediately, it could take years for the change to have a meaningful effect on PBGC's financial condition. In addition, such a change would require some sponsors to allocate additional resources to their pension plans, which may cause the plan sponsor of an underfunded plan to provide less generous wages or benefits than would otherwise be provided. The IRC could be amended to:

• Base additional funding requirement and maximum tax-deductible contributions on plan termination liabilities, rather than current liabilities. Since plan termination liabilities typically exceed current liabilities, such a change regarding deficit reduction contributions would likely improve plan funding and therefore reduce potential claims against PBGC. One problem with this approach is the difficulty plan sponsors would have determining the appropriate interest rate to use in valuing termination

⁵¹If the Congress chooses to replace the 30-year Treasury rate used to calculate pension plan liabilities, the level of the interest rate selected can also affect plan funding. For example, if a rate that is higher than the current rate is selected, plan liabilities would appear better funded, thereby decreasing minimum and maximum employer contributions. In addition, some plans would reach full-funding limitations and avoid having to pay variable-rate premiums. Therefore, PBGC would receive less revenue. Conversely, a lower rate would likely improve PBGC's financial condition. In 1987, when the 30-year Treasury rate was adopted for use in certain pension calculations, the Congress intended that the interest rate used for current liability calculations would, within certain parameters, reflect the price an insurance company would charge to take responsibility for the plans pension payments. However, in the late 1990s, when fewer 30-year Treasury bonds were issued and economic conditions increased demand for the bonds, the 30-year Treasury rate diverged from other long-term interest rates, an indication that it also may have diverged from group annuity purchase rates. In 2001, Treasury stopped issuing these bonds altogether, and in March 2002, the Congress enacted temporary measures to alleviate employer concerns that low interest rates on the remaining 30-year Treasury bonds were affecting the reasonableness of the interest rate for employer pension calculations. Selecting a replacement rate is difficult because little information exists on which to base the selection. Other than the survey conducted for PBGC, no mechanism exists to collect information on actual group annuity purchase rates. Compared to other alternatives, the PBGC interest rate factors may have the most direct connection to the group annuity market, but PBGC factors are less transparent than market-determined alternatives. Longterm market rates may track changes in group annuity rates over time, but their proximity to group annuity rates is also uncertain. For example, an interest rate based on a long-term market rate, such as corporate bond indexes, may need to be adjusted downward to better reflect the level of group annuity purchase rates. However, as we stated in our report earlier this year, establishing a process for regulatory adjustments to any rate selected may make it more suitable for pension plan liability calculations. See GAO-03-313.

liabilities. As we reported, selecting an appropriate interest rate for termination liability calculations is difficult because little information exists on which to base the selection.⁵²

- Change requirement for making additional funding contributions. The IRC requires sponsors to make additional contributions under two circumstances: (1) if the value of plan assets is less than 80 percent of its current liability or (2) if the value of plan assets is less than 90 percent of its current liability, depending on plan funding levels for the previous 3 years. Raising the threshold would require more sponsors of underfunded plans to make the additional contributions.
- Limit the use of credit balances. For sponsors who make contributions in any given year that exceed the minimum required contribution, the excess plus interest is credited against future required contributions. Limiting the use of credit balances to offset contribution requirements might also prevent sponsors of significantly underfunded plans from avoiding cash contributions. Such limitations might also be applied based on the plan sponsor's financial condition. For example, sponsors with poor cash flow or low credit ratings could be restricted from using their credit balances to reduce their contributions.
- Limit lump-sum distributions. Defined benefit pension plans may offer participants the option of receiving their benefit in a lump-sum payment. Allowing participants to take lump-sum distributions from severely underfunded plans, especially those sponsored by financially weak companies, allows the first participants who request a distribution to drain plan assets, which might result in the remaining participants receiving reduced payments from PBGC if the plan terminates. However, the payment of lump sums by underfunded plans may not directly increase losses to the single employer program because lump sums reduce plan liabilities as well as plan assets.
- Raise the level of tax-deductible contributions. The IRC and ERISA restrict tax-deductible contributions to prevent plan sponsors from contributing

⁵²GAO-03-313.

⁵³The administration's proposal would require companies with below investment grade credit ratings whose plans are less than 50 percent funded on a termination basis to immediately fully fund or secure any new benefit improvements, benefit accruals or lump-sum distributions.

more to their plan than is necessary to cover accrued future benefits.⁵⁴ Raising these limitations might result in pension plans being better funded, decreasing the likelihood that they will be underfunded should they terminate. ⁵⁵

Modifying Program Guarantee Would Decrease Plan Underfunding

Modifying certain guaranteed benefits could decrease losses incurred by PBGC from underfunded plans. This approach could preserve plan assets by preventing additional losses that PBGC would incur when a plan is terminated. However, participants would lose benefits provided by some plan sponsors. ERISA could be amended to:

- Phase in the guarantee of shutdown benefits. PBGC is concerned about its exposure to the level of shutdown benefits that it guarantees. Shutdown benefits provide additional benefits, such as significant early retirement benefit subsidies to participants affected by a plant closing or a permanent layoff. Such benefits are primarily found in the pension plans of large unionized companies in the auto, steel, and tire industries. In general, shutdown benefits cannot be adequately funded before a shutdown occurs. Phasing in guarantees from the date of the applicable shutdown could decrease the losses incurred by PBGC from underfunded plans. However, modifying these benefits would reduce the early retirement benefits for participants who are in plans with such provisions and are affected by a plant closing or a permanent layoff. Dislocated workers, particularly in manufacturing, may suffer additional losses from lengthy periods of unemployment or from finding reemployment only at much lower wages.
- Expand restrictions on unfunded benefit increases. Currently, plan sponsors must meet certain conditions before increasing the benefits of

⁵⁴Employers are generally subject to an excise tax for failure to make required contributions or for making contributions in excess of the greater of the maximum deductible amount or the ERISA full-funding limit.

⁵⁵For example, one way to do this would be to allow deductions within a corridor of up to 130 percent of current liabilities. Gebhardtsbauer, Ron. American Academy of Actuaries testimony before the Subcommittee on Employer-Employee Relations, Committee on Education and the Workforce, U.S. House of Representatives, Hearing on *Strengthening Pension Security: Examining the Health and Future of Defined Benefit Pension Plans*. (Washington, D.C.: June 4, 2003), 9.

⁵⁶Currently, some measures exist to limit the losses incurred by PBGC from newly terminated plans. PBGC is responsible for only a portion of all benefit increases that the sponsor adds in the 5 years leading up to termination.

plans that are less than 60 percent funded.⁵⁷ Increasing this threshold, or restricting benefit increases or accruals when plans reach the threshold, could decrease the losses incurred by PBGC from underfunded plans. Plan sponsors have said that the disadvantage of such changes is that they would limit an employer's flexibility with regard to setting compensation, making it more difficult to respond to labor market developments. For example, a plan sponsor might prefer to offer participants increased pension payments or shutdown benefits instead of offering increased wages because pension benefits can be deferred—providing time for the plan sponsor to improve its financial condition—while wage increases have an immediate effect on the plan sponsor's financial condition.

Restructuring the Program's Premium Structure Might Improve Its Financial Viability PBGC's premium rates could be increased or restructured to improve PBGC's financial condition. Changing premiums could increase PBGC's revenue or provide an incentive for plan sponsors to better fund their plans. However, premium changes that are not based on the degree of risk posed by different plans may prompt financially healthy companies to exit the defined-benefit system and discourage other plan sponsors from entering the system. Various actions could be taken to reduce guaranteed benefits. ERISA could be amended to:

• Increase or restructure variable-rate premium. The current variable-rate premium of \$9 per \$1,000 of unfunded liability could be increased. The rate could also be adjusted so that plans with less adequate funding pay a higher rate. Premium rates could also be restructured based on the degree of risk posed by different plans, which could be assessed by considering the financial strength and prospects of the plan's sponsor, the risk of the plan's investment portfolio, participant demographics, and the plan's benefit structure—including plans that have lump-sum, 58 shutdown benefit, and floor-offset provisions. 59 One advantage of a rate increase or restructuring is that it might improve

⁵⁷IRC provides generally that a plan less than 60 percent funded on a current liability basis may not increase benefits without either immediately funding the increase or providing security. See 26 U.S.C. 401(a)(29).

⁵⁸For example, a plan that allows a lump-sum option—as is often found in a cash-balance and other hybrid plan—may pose a different level of risk to PBGC than a plan that does not

⁵⁹Under the floor-offset arrangement, the benefit computed under the final pay formula is "offset" by the benefit amount that the account of another plan, such as an Employee Stock Ownership Plan, could provide.

accountability by providing for a more direct relationship between the amount of premium paid and the risk of underfunding. A disadvantage is that it could further burden already struggling plan sponsors at a time when they can least afford it, or it could reduce plan assets, increasing the likelihood that underfunded plans will terminate. A program with premiums that are more risk-based could also be more challenging for PBGC to administer.

Increase fixed-rate premium. The current fixed rate of \$19 per participant annually could be increased. Since the inception of PBGC, this rate has been raised four times, most recently in 1991 when it was raised from \$16 to \$19. Such increases generally raise premium income for PBGC, but the current fixed-rate premium has not reflected the changes in inflation since 1991. By indexing the rate to the consumer price index, changes to the premium would be consistent with inflation. However, any increases in the fixed-rate premium would affect all plans regardless of the adequacy of their funding.

Increasing Transparency of Plan Information Might Encourage Sponsors to Better Fund Plans, Reducing Program Risks Improving the availability of information to plan participants and others about plan investments, termination funding status, and PBGC guarantees may give plan sponsors additional incentives to better fund their plans, making participants better able to plan for their retirement. ERISA could be amended to:

Disclose information on plan investments. Information on the allocation of plan investments among asset classes—such as equity or fixed income—is available from Form 5500s prepared by plan sponsors, but that information is not affirmatively furnished to participants and beneficiaries. Additionally, some plan investments may be made through common and collective trusts, master trusts, and registered investment companies, and asset allocation information for these investments might need to be obtained from Form 5500s prepared by those entities or from their prospectuses. Improving the accessibility of plan asset allocation information may give plan sponsors an incentive to increase funding of underfunded plans or limit riskier investments. Moreover, only participants in plans below a certain funding threshold receive annual notices regarding the funding status of their plans, and the information plans must currently provide does not reflect how the plan's assets are invested. One way to enhance notices provided to participants could be to include information on how much of plan assets are invested in the sponsor's own securities. This would be of concern because should the sponsor becomes bankrupt, the value of the securities could be expected to drop

significantly, reducing plan funding. Although this information is currently provided in the plan's Form 5500, it is not readily accessible to participants. Additionally, if the defined-benefit plan has a floor-offset arrangement and its benefits are contingent on the investment performance of a defined-contribution plan, then information provided to participants could also disclose how much of that defined-contribution plan's assets are invested in the sponsor's own securities.

- Disclose plan termination funding status. Under current law, sponsors are required to report a plan's current liability for funding purposes, which often can be lower than termination liability. In addition, only participants in plans below a certain funding threshold receive annual notices of the funding status of their plans. ⁶⁰ As a result, many plan participants, including participants of the Bethlehem Steel pension plan, did not receive such notifications in the years immediately preceding the termination of their plans. Expanding the circumstances under which sponsors must notify participants of plan underfunding might give sponsors an additional incentive to increase plan funding and would enable more participants to better plan their retirement. Under the administration's proposal, all sponsors would be required to disclose the value of pension plan assets on a termination basis in their annual reporting. The administration proposes that all companies disclose the value of their defined benefit pension plan assets and liabilities on both a current liability and termination liability basis in their Summary Annual Report.⁶¹
- Disclose benefit guarantees to additional participants. As with the disclosure of plan funding status, only participants of plans below the funding threshold receive notices on the level of program guarantees should their plan terminate. Termination of a severely underfunded plan can significantly reduce the benefits participants receive. For example, 59-year old pilots were expecting annual benefits of \$110,000 per year on average when the U.S. Airways plan was terminated in

 $^{^{60}}$ The ERISA requirement that plan sponsors notify participants and beneficiaries of the plan's funding status and limits on the PBGC guarantee currently goes into effect when plans are required to pay variable-rate premiums and meet certain other requirements. See 29 U.S.C. 1311 and 29 C.F.R. 4011.3.

⁶¹Participants and individuals receiving benefits from their plan must receive a Summary Annual Report (SAR) from their plan's administrator each year. The SAR summarizes the plan's financial status based on information that the plan administrator provides to the Department of Labor on its annual Form 5500. This document must generally be provided no later than 9 months after the close of the plan year.

2003, while the maximum PBGC-guaranteed benefit at age 60 is \$28,600 per year. Expanding the circumstances under which plan sponsors must notify participants of PBGC guarantees may enable more participants to better plan for their retirement.

Additionally, in 1997, we reported that the current cash-based budget for federal insurance programs, such as the single-employer pension insurance program generally provides incomplete and misleading information on the cost and fiscal impact of those programs. 63 We stated that accrual-based reporting would recognize the cost of the insurance commitment when the decision is made to provide the insurance, regardless of when the cash flows occur. This earlier recognition of the cost of the government's commitment would, among other things, provide an opportunity to control costs and build budget reserves for future claims. However, we also reported that agencies, such as PBGC, might need to develop and test methodologies to generate the risk-assumed cost estimates critical to the successful implementation of accrual-based budgeting for insurance programs. In its comments on our report, OMB stated that, while it agreed with our conclusions and would like to pursue such improvements, it was not doing so because it did not have the expertise that would be required. Given the record losses that the singleemployer pension insurance program sustained in 2002 and the deteriorating financial condition of PBGC it is more important than ever to acquire the necessary expertise and invest in the development of loss estimation methodologies and tools.

Conclusion

While the recent decline in the single-employer program's financial condition is not an immediate crisis, threats to the program's long-term viability should be addressed. The insolvency of PBGC potentially

⁶²However, the actual benefit paid by PBGC depends on a number of factors and may exceed the maximum guaranteed benefit. For example, PBGC expects that the average annual benefit paid to U.S. Airways pilots who are 59 years of age with 29 years of service will be about \$85,000, including nonguaranteed amounts. PBGC said that many US Airways pilots will receive more than the \$28,600 maximum limit because, according to priorities established under ERISA, pension plan participants may receive benefits in excess of the guaranteed amounts if there are enough assets or recoveries from the plan sponsors. For example, a participant who could have retired 3 years prior to plan termination (but did not) may be eligible to receive both guaranteed and nonguaranteed amounts. PBGC letter in response to follow-up questions from the Committee on Finance, U.S. Senate (Washington, D.C.: Apr. 1, 2003).

⁶³GAO/AIMD-97-16, 143.

threatens the retirement security of millions of Americans because termination of severely underfunded plans can significantly reduce the benefits participants receive. It also poses risks to the general taxpaying public who ultimately would be made responsible for paying benefits that PBGC is unable to afford. These risks require that meaningful, if perhaps difficult, steps be taken that improve the long-term funding status of plans and accountability of plan sponsors, especially those that represent a clear risk to PBGC and plan participants and their beneficiaries. In contrast, reforms intended to provide immediate relief to struggling plan sponsors—such as exempting plans from the additional funding requirement or increasing the discount rate—might actually increase the risk that plan sponsors terminate with severely underfunded plans in the not so distant future if the economic fortunes of those sponsors do not improve.

The factors contributing to the deterioration of PBGC's financial condition go beyond the effects of the recent economic downturn. For example, current funding rules do not provide adequate protection to PBGC or workers and retirees against losses from financially weak sponsors with significantly unfunded benefits, leaving PBGC to pay benefits at least to guaranteed levels. In addition, PBGC guarantees other types of benefits, such as shutdown benefits, that employers have promised their employees but are not required to fund until shutdown occurs. Furthermore, the premiums paid by pension sponsors to participate in the single-employer program do not account for all the risks posed by plans and, therefore, some sponsors may not be paying enough to compensate PBGC for the risks it undertakes. Although these issues can affect employee retirement funds, employers who are going bankrupt may not be required to notify pension participants of the funding status of their pensions, leaving participants unable to plan for a future that may include less income than they were anticipating.

In addition to the reforms in the administration's proposal, the Treasury Department, Labor Department, and PBGC are considering several areas—funding rules, actuarial assumption, and other areas such as PBGC premiums—for reform. However, the challenges facing PBGC suggest that a broader, more comprehensive response is needed. For example, as we stated in an earlier report, ⁶⁴ the interest rate used for current liability calculation should reflect the group annuity purchase rate. However, any changes to the interest rate should consider related provisions such as

⁶⁴GAO-03-313.

averaging, minimum and maximum rates, and changes to the mortality table. Furthermore, irrespective of the discount rate chosen, differences in plan cash flows should be given consideration in making any changes to the current funding standards. Without a comprehensive approach, efforts to improve the long-term financial condition of PBGC may not be effective.

Matters for Congressional Consideration

Given the multidimensional and serious nature of the financial risks to PBGC's single-employer insurance program, to millions of pension plan participants and potentially to the federal budget, the Congress should consider pension reform that is comprehensive in scope and balanced in effect. Such a comprehensive response should include changes to strengthen plan funding, especially for underfunded plans, and improve the transparency of plan information as well as consider proposals to restructure program guarantees, for example those concerning shutdown benefits. In addition, PBGC's premium structure should be re-examined to see whether premiums can better reflect the risk posed by various plans to the pension system. In any case, reforms in these areas should be based on a thorough analysis of their effects on the potentially competing interests of protecting retirees' pensions and minimizing the burden on sponsors.

Essential elements of this reform would include proposals to require plans to calculate liabilities on a termination basis and disclose this information to all participants annually. Particularly with regard to disclosure, the Congress should consider requiring that all participants receive information about plan investments and the minimum benefit amount that PBGC guarantees should their plan be terminated.

To improve the transparency of the potential cost to the government and taxpayers of the PBGC's pension guarantees, the Congress may also wish to encourage the development and reporting of accrual based risk-assumed cost estimates in the federal budget in conjunction with the current cash-based estimates. Such forward looking estimates could more clearly reflect the financial condition of the program and provide information and incentives necessary to assess the future implications of programmatic decisions.

Agency Comments

We provided a draft of this report to Labor, Treasury, and PBGC. PBGC also provided written comments, which appear in appendix V, that incorporate comments from the Treasury and Labor Departments and represent the views of the Commerce Department. Labor, Treasury, and

PBGC also provided technical comments, which we incorporated as appropriate.

We are sending copies of this report to the Secretary of Labor, the Secretary of the Treasury, and the Executive Director of the PBGC, appropriate congressional committees, and other interested parties. We will also make copies available to others on request. In addition, the report will be available at no charge on GAO's Web site at http://www.gao.gov.

If you have any questions concerning this report, please contact me at (202) 512-7215 or Charles A. Jeszeck at (202) 512-7036. Other contacts and acknowledgments are listed in appendix VI.

Barbara D. Bovbjerg

Director, Education, Workforce and Income Security Issues

Appendix I: Scope and Methodology

To identify the changes in the financial condition of the single-employer program, we reviewed and analyzed Pension Benefit Guaranty Corporation (PBGC) financial statements for 1991 through 2002, and obtained additional financial information on the program from PBGC for 1974 through 1990. To identify the factors that contributed to recent changes in the single-employer program's financial condition, we discussed with PBGC officials, and examined annual reports and other available information related to, the funding and termination of three pension plans: the Anchor Glass Container Corporation Service Retirement Plan, the Pension Plan of Bethlehem Steel Corporation and Subsidiary Companies, and the Polaroid Pension Plan. We selected these plans because they represented the largest losses to PBGC in their respective industries in fiscal year 2002. PBGC estimates that, collectively, the plans represented over \$4 billion in losses to the program at plan termination. We also reviewed analyses of the program's financial condition and plan funding issues prepared by actuaries and other pension professionals. To examine the difference between termination and current liability, and identify the factors that cause that difference, we obtained summary level termination liability data, and limited data for specific plans, submitted by plans to PBGC under section 4010 of the Employee Retirement and Income Security Act (ERISA) of 1974, as amended.

To identify the primary risks to the long-term viability of the program and options to address the challenges facing the single-employer program, we interviewed pension experts at PBGC, at the Employee Benefits Security Administration (EBSA) of the Department of Labor, and in the private sector and reviewed analyses and other documents provided by them. These include data on PBGC's income, cash flows, premium structure and base, investments, and assets and liabilities. To obtain additional information as to the risks facing PBGC from certain industries, we discussed with PBGC, and reviewed annual and actuarial reports for, the 2003 distress termination of the U.S. Airways pension plan for pilots.

To determine what changes to the single-employer program might be considered to reduce the risks that it faces, we reviewed and analyzed proposals from the administration, the American Academy of Actuaries, and various pension plan organizations and legislative proposals introduced during the 108th Congress. We also spoke with officials from PBGC, EBSA, and the Department of the Treasury; research actuaries; and individuals from organizations that represent plan sponsors.

Appendix I: Scope and Methodology
We performed our work at PBGC and EBSA from April through Septembe 2003 in accordance with generally accepted government auditing standards.

Appendix II: Key Legislative Changes That Affected the Single-Employer Program

As part of the ERISA, the Congress established PBGC to administer the federal insurance program. Since 1974, the Congress has amended ERISA to improve the financial condition of the insurance program and the funding of single-employer plans (see table 1).

Year	Law	Number	Key provisions
1974	ERISA	P.L. 93-406	Created a federal pension insurance program and established a flat-rate premium and minimum and maximum funding rules.
1986	Single-Employer Pension Plan Amendments Act of 1986 enacted as Title XI of the Consolidated Omnibus Budget Reconciliation Act of 1985	P.L. 99-272	Raised the flat-rate premium and established financial distress criteria that sponsoring employers must meet to terminate an underfunded plan.
1987	Pension Protection Act enacted as part of the Omnibus Budget Reconciliation Act of 1987	P.L. 100-203	Increased the flat-rate premium and added a variable-rate premium for underfunding calculated on the basis of 80 percent of the 30-year Treasury rate. In addition, established a permissible range of 90-110 percent around the weighted average the 30-year Treasury rate as the basis for current liability calculations, increased the minimum funding standards, and established a full-funding limitation based on 150 percent of current liability.
1994	Retirement Protection Act enacted as part of the Uruguay Rounds Agreements Act, also referred to as the General Agreement on Tariffs and Trade	P.L. 103-465	Raised the basis for variable-rate premium calculation from 80 percent to 85 percent of the 30-year Treasury rate (effective July 1997). Phased out the cap on the variable-rate premium. Strengthened funding requirements by narrowing the permissible range of the allowable interest rates to 90-105 percent of the weighted average the 30-year Treasury rate and standardizing mortality assumptions for the current liability calculation. Also, established 90 percent of current liability as the minimum full-funding limitation.
1997	Taxpayer Relief Act of 1997	P.L. 105-34	Phased in increases in the current liability funding limit to 155 percent for plan years beginning in 1999 with incremental increases to 170 percent for plan years beginning in 2005.
2001	The Economic Growth and Tax Relief Reconciliation Act of 2001	P.L. 107-16	Accelerated the phasing out of the 160 percent full-funding limitation and repealed it for plan years beginning in 2004 and thereafter.
2002	The Job Creation and Worker Assistance Act of 2002	P.L. 107-147	Temporarily expanded the permissible range of the statutory interest rates to 90-120 percent of the weighted average the 30-year Treasury rate for current liability calculations and temporarily increased the PBGC variable-rate premium calculations to 100 percent of the 30-year Treasury rate for plan years beginning after December 31, 2001, and before January 1, 2004.

Source: Public Law.

Appendix III: The Administration Proposal for Pension Reform

On July 8, 2003, the U.S. Treasury Department announced "The Administration Proposal to Improve the Accuracy and Transparency of Pension Information." The proposal presented four areas of change in order to improve pension security for Americans: (1) the accuracy of the pension liability discount rate, (2) the transparency of pension plan information, (3) safeguards against pension underfunding, and (4) comprehensive funding reforms. Subsequent congressional testimony by the Treasury Department and the U.S. Labor Department highlighted other areas of the pension system that the administration is considering reforming.

1. Improving the Accuracy of the Pension Liability Discount Rate

Sponsors must use a discount rate to calculate the current value of their plans' pension obligations and of lump-sum withdrawals.¹ Currently, this rate is based on the rate of 30-year Treasury bonds, securities that have not been newly issued since 2001. There is concern that too high a discount rate would lead to pension underfunding, while too low a rate would cause businesses to have to put more money into their pension funds to pay promised benefits. The administration recommended replacing the 30-year Treasury bond rate with a yield curve based on high-quality, long-term corporate bond rates. It claims that pension discount rates should reflect the risk embodied in assets held by insurance companies to make group annuity payments, and that these assets consists largely of highly rated corporate-issued bonds.

Similarly, the administration proposed using the same yield curve to discount lump-sum distributions from plans. Currently, lump sums are calculated using the 30-year Treasury rate, a rate that may differ from the one used to calculate current plan liabilities. The administration proposal would have plans discounting lump sums and plan liabilities at the same rate. For both lump sums and liabilities, the administration proposes phasing in the yield curve beginning in the third year, with the phase-in complete by the fifth year.

Sponsors would compute liabilities by choosing rates along the yield curve based on when the plan is due to make benefit payments. Thus, sponsors would discount benefits due farther in the future at a longer-term rate than those paid in the near future. Since long-term rates tend to exceed short-

¹GAO-03-313.

term rates, this would imply that plans with a higher proportion of older workers and retirees would use lower rates to discount their liabilities than those with younger workers. Similarly, the proposal would also have plans use a discount rate along the yield curve for lump sums that reflects the life expectancy of retirees, with lump sums for older workers discounted at a shorter-term rate than those for younger workers.

To further increase pension discount rate accuracy, the administration further proposed reducing the use of smoothing in calculating plan liabilities. Sponsors currently use a discount rate on plan liabilities based on a 4-year moving average of interest rates. The administration claimed that such smoothing reduces the accuracy of liability measures because the discount rate is not necessarily based on current market conditions, which may mask changes in plan solvency. The proposal would reduce the smoothing period, over a 3-year phase-in beginning in the third year, to a 90-day moving average.

2. Increasing the Transparency of Pension Plan Information

To increase transparency, the administration proposal calls for plans to disclose liabilities on a termination basis, as well as on a current liability basis, in their annual reporting. Currently, a sponsor must disclose its plan's current liability, which is intended to reflect the value of liabilities in an ongoing plan, using a discount rate based on the 30-year Treasury bond rate. Termination liability reflects the cost to a company of paying an insurer to meet its pension obligations should the plan terminate. This is calculated by using a PBGC interest factor, which is based on a survey of insurance companies and may reflect group annuity purchase rates, rather than by using the 30-year Treasury bond rate. Termination liability is often higher than current liability.

The proposal would also have pension plans with more than \$50 million of underfunding make public their plan assets, liabilities, and funding ratios, information that PBGC already collects. Currently, section 4011 of the ERISA, as amended, requires that sponsors of plans that are less than 90 percent funded send notices to workers and retirees describing the plan's funding status and the limits of PBGC guarantees.²

²In addition, section 4010 of ERISA requires that plan sponsors with more than \$50 million in plan underfunding file annual financial and actuarial information with PBGC, though this information is not made public.

The proposal would also have plans disclose liabilities calculated by using a duration-matched yield curve, even before the yield curve is fully phased in for funding purposes. That is, sponsors would disclose the value of their liabilities by using a discount rate on the yield curve that reflects the duration of its plan liabilities, with a plan with more benefits owed far in the future using a longer-term discount rate than one with more benefits owed in the near future.

3. Strengthening Safeguards against Pension Underfunding

Currently, a plan generally may not provide unfunded or unsecured benefit increases greater than \$10 million if the plan's funding ratio falls below 60 percent of current liability. To strengthen pension funding, the administration proposed prohibiting benefit increases by the plan sponsored by firms with a credit rating below investment grade and with a funding ratio below 50 percent of termination, as opposed to current liability. In addition, the plan would also be frozen—with no accruals resulting from additional service, age or salary growth—and lump-sum payments would also be prohibited unless the employer contributed cash or provided security to fully fund any added benefits. For firms already in bankruptcy, the administration would fix the benefit guarantee as of the date the plan sponsor filed for bankruptcy.

4. Supporting Comprehensive Funding Reforms

In addition to the reforms above, the proposal states that the administration is exploring additional reforms to improve the funding status of defined benefit plans. These include:

- Changing rules regarding minimum contributions of underfunded plans.
- Raising limits on tax-deductible contributions.
- Limiting the use of credit balances.
- Reducing new benefit amortization periods.
- Updating mortality tables.
- Making retirement assumptions accurate.
- Making lump-sum estimates accurate.
- Limit or eliminate certain unfunded benefit guarantees.
- Restructuring PBGC premiums to reflect risk.
- Applying the same principles of accuracy and transparency to the multiemployer pension program.

Appendix IV: Differences in Interest Rate Calculations Contribute to Differences between Termination and Current Liabilities

A plan's termination liability measures the value of accrued benefits using assumptions appropriate for a terminating plan, while its current liability measures the value of accrued benefits using assumptions specified in applicable laws and regulations. Interest rates are a key assumption in calculating the present value of future pension benefits, and the degree that the interest rates used to calculate termination and current liabilities differ would contribute to the degree that the two liability measures differ. Generally:

- Liabilities determined on a termination basis should be calculated using an interest rate that reflects the factors that insurance companies consider in pricing the group annuities they sell to pension plan sponsors who terminate their defined benefit plans. However, information needed to determine actual group annuity purchase rates is not available since annuity purchases are private transactions between insurance companies and purchasers. Instead, under PBGC regulations, sponsors who are required by ERISA, as amended, to report plan termination liability information to PBGC, calculate that liability using a rate published by PBGC.¹ PBGC determines that rate based on surveys of insurance companies performed by the American Council of Life Insurers.
- Current liabilities are to be calculated using an interest rate from within a range of permissible rates based on 30-year Treasury rates, as specified in the Internal Revenue Code.²

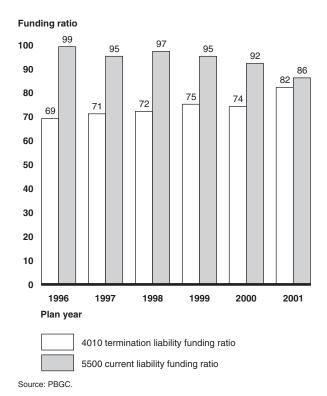
Figure 11 shows that funding ratios using termination liabilities were typically lower than funding ratios using current liabilities, for plans reporting termination liabilities to PBGC under section 4010 of ERISA, as amended. In 1996, for example, the average funding ratio based on termination liability was 69 percent, but the average funding ratio based

¹Sponsors are required to provide PBGC with termination liability information if, among other things, the aggregate unfunded vested benefits at the time of the preceding plan year of plans maintained by the contributing sponsor and the members of its controlled group exceed \$50 million, disregarding plans with no unfunded benefits. See 29 U.S.C. 1310(b). Among the information to be provided to PBGC is the value of benefit liabilities determined using the assumptions applicable to the valuation of benefits to be paid as annuities in trusteed plans terminating at the end of the plan year. See 29 C.F.R. 4010(8)(d)(2).

²See footnote 10.

on current liability was 99 percent.³ Termination liability funding ratios are typically lower than current liability funding ratios because termination liabilities are typically greater than current liabilities.

Figure 11: Average Termination and Current Liability Funding Ratios for Plans Submitting Termination Liability Data to PBGC under Section 4010 of ERISA, Plan Years 1996 –2001



Note: Current liability is reported as of the beginning of the plan year, and termination liability is reported as of the end of the plan year. Therefore, in figure 11, current liability funding ratios are as of the beginning of the plan year, and termination liabilities are as of the end of the preceding plan year. As a result, any changes in plan benefits that went into effect at the beginning of a plan year would be reflected in that year's current liability funding ratio but not its termination liability funding ratio. Funding ratios are calculated by dividing assets by liabilities.

Figure 12 shows that the PBGC rate used to calculate termination liabilities, and the maximum and minimum rates used to calculate current

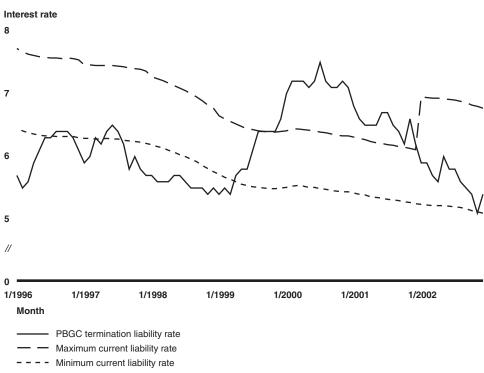
 $^{^3}$ We have reported averages for the plans submitting termination liability information to PBGC, instead of ratios for specific plans, because ERISA generally precludes the disclosure of the information submitted by plans to PBGC as part of the 4010 process. See 13 U.S.C. 1310(c).

Appendix IV: Differences in Interest Rate Calculations Contribute to Differences between Termination and Current Liabilities

liabilities, varied considerably 1996 through 2001. In the first 3 years, PBGC termination liability rates were typically less than current liability rates, but in the following 2 years, termination liability rates were typically higher than current liability rates. Lower interest rates result in higher liability values, and higher rates result in lower liability values. As a result, when the PBGC termination rate was high, relative to the current liability rate, termination liabilities would be reduced relative to current liabilities, causing the gap between the two funding ratios to narrow, as it did in 2001.

⁴When interest rates are lower, for example, more money is needed today to finance future benefits because it will earn less income when invested. To illustrate the effect of a change in interest rates on the present value of a stream of future payments: at a 6 percent interest rate, a promise to pay \$1.00 per year for the next 30 years has a present value of about \$14. If the interest rate is reduced to 1.0 percent, however, the present value of \$1.00 per year for 30 years increases to about \$26.

Figure 12: PBGC Termination, and Highest and Lowest Current Liability, Interest Rates, 1996-2002



Source: PBGC and the IRS.

Note: PBGC published two rates, one for the first 20 to 25 years of a valuation period and another for the remaining years. The figure shows the PBGC rate for the first part of the valuation period.

Appendix V: Comments from the Pension Benefit Guaranty Corporation



Office of the Executive Director

October 22, 2003

Ms. Barbara Bovbjerg, Director Retirement Education, Workforce, and Income Security Issues U.S. General Accounting Office

Dear Ms. Bovbjerg:

The PBGC is pleased to comment on behalf of the Administration on GAO's draft report, "Single-Employer Pension Insurance Program Faces Significant Long-Term Risks."

The report provides a comprehensive review of the causes of the historically high deficit in the Pension Benefit Guaranty Corporation's single-employer insurance program. It also provides a thorough analysis of the challenges to pension protection for millions of American workers and retirees in defined benefit plans. The report will provide valuable information to policymakers as they address the serious problems of pension underfunding, adverse demographic trends, and weaknesses in the pension funding rules.

The Administration has been working to address the challenges to pension security that are explored in the GAO report. Recently the Administration made several specific legislative recommendations to improve the accuracy of the measurement of pension liabilities by using discount rates based on a corporate-bond yield curve; to improve disclosure and transparency of pension funding to plan participants and to analysts and investors; and to require immediate funding or security for benefit increases in highly underfunded plans of financially troubled companies.

The Administration is continuing to develop specific pension funding proposals to set stronger funding targets, foster more consistent contributions, mitigate volatility, and increase flexibility for companies to fund up their plans in good economic times. The Administration also is considering additional areas for possible reform.

The Administration appreciates GAO's excellent work in this important area and looks forward to working with GAO and the Congress on pension reform.

Sincerely,

Steven A. Kandarian Executive Director

teven a. Kandarian

Appendix VI: GAO Contacts and Staff Acknowledgments

Contacts	Charles A. Jeszeck, Assistant Director (202) 512-7036 Daniel F. Alspaugh, Analyst-in-Charge (425) 904-2177
Staff Acknowledgments	In addition to those named above, Joseph Applebaum, Mark M. Glickman, Corinna Nicolaou, David Noguera, John M. Schaefer, George A. Scott, and Roger J. Thomas made important contributions to this report.

GAO's Mission

The General Accounting Office, the audit, evaluation and investigative arm of Congress, exists to support Congress in meeting its constitutional responsibilities and to help improve the performance and accountability of the federal government for the American people. GAO examines the use of public funds; evaluates federal programs and policies; and provides analyses, recommendations, and other assistance to help Congress make informed oversight, policy, and funding decisions. GAO's commitment to good government is reflected in its core values of accountability, integrity, and reliability.

Obtaining Copies of GAO Reports and Testimony

The fastest and easiest way to obtain copies of GAO documents at no cost is through the Internet. GAO's Web site (www.gao.gov) contains abstracts and full-text files of current reports and testimony and an expanding archive of older products. The Web site features a search engine to help you locate documents using key words and phrases. You can print these documents in their entirety, including charts and other graphics.

Each day, GAO issues a list of newly released reports, testimony, and correspondence. GAO posts this list, known as "Today's Reports," on its Web site daily. The list contains links to the full-text document files. To have GAO e-mail this list to you every afternoon, go to www.gao.gov and select "Subscribe to e-mail alerts" under the "Order GAO Products" heading.

Order by Mail or Phone

The first copy of each printed report is free. Additional copies are \$2 each. A check or money order should be made out to the Superintendent of Documents. GAO also accepts VISA and Mastercard. Orders for 100 or more copies mailed to a single address are discounted 25 percent. Orders should be sent to:

U.S. General Accounting Office 441 G Street NW, Room LM Washington, D.C. 20548

To order by Phone: Voice: (202) 512-6000

TDD: (202) 512-2537 Fax: (202) 512-6061

To Report Fraud, Waste, and Abuse in Federal Programs

Contact:

Web site: www.gao.gov/fraudnet/fraudnet.htm

E-mail: fraudnet@gao.gov

Automated answering system: (800) 424-5454 or (202) 512-7470

Public Affairs

Jeff Nelligan, Managing Director, NelliganJ@gao.gov (202) 512-4800 U.S. General Accounting Office, 441 G Street NW, Room 7149 Washington, D.C. 20548

